

# Full wwPDB X-ray Structure Validation Report (i)

#### Sep 24, 2023 – 12:04 AM EDT

PDB ID : 5TFG

Title: Nucleotide-binding domain 1 of the human cystic fibrosis transmembrane con-

ductance regulator (CFTR) with 5-methyl-UTP

Authors: Wang, C.; Aleksandrov, A.A.; Yang, Z.; Forouhar, F.; Proctor, E.; Kota, P.;

An, J.; Kaplan, A.; Khazanov, N.; Boel, G.; Stockwell, B.R.; Senderowitz, H.;

Dokholyan, N.V.; Riordan, J.R.; Brouillette, C.G.; Hunt, J.F.

Deposited on : 2016-09-25

Resolution : 1.91 Å(reported)

This is a Full wwPDB X-ray Structure Validation Report for a publicly released PDB entry.

We welcome your comments at validation@mail.wwpdb.org
A user guide is available at
https://www.wwpdb.org/validation/2017/XrayValidationReportHelp
with specific help available everywhere you see the (i) symbol.

The types of validation reports are described at http://www.wwpdb.org/validation/2017/FAQs#types.

The following versions of software and data (see references (1)) were used in the production of this report:

 $Mol Probity \quad : \quad 4.02b\text{--}467$ 

Mogul : 1.8.5 (274361), CSD as541be (2020)

Xtriage (Phenix) : 1.13

EDS : 2.35.1buster-report : 1.1.7 (2018)

Percentile statistics : 20191225.v01 (using entries in the PDB archive December 25th 2019)

Refmac : 5.8.0158

CCP4 : 7.0.044 (Gargrove)

Ideal geometry (proteins) : Engh & Huber (2001) Ideal geometry (DNA, RNA) : Parkinson et al. (1996)

Validation Pipeline (wwPDB-VP) : 2.35.1

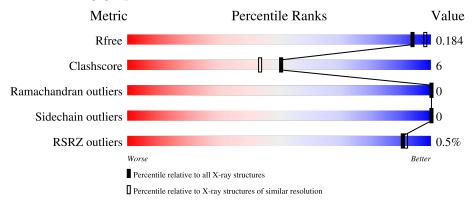


## 1 Overall quality at a glance (i)

The following experimental techniques were used to determine the structure: X-RAY DIFFRACTION

The reported resolution of this entry is 1.91 Å.

Percentile scores (ranging between 0-100) for global validation metrics of the entry are shown in the following graphic. The table shows the number of entries on which the scores are based.



Metric	Whole archive $(\# \mathrm{Entries})$	$\begin{array}{c} {\rm Similar\ resolution} \\ (\#{\rm Entries},{\rm resolution\ range}(\mathring{\rm A})) \end{array}$
$R_{free}$	130704	7937 (1.94-1.90)
Clashscore	141614	8644 (1.94-1.90)
Ramachandran outliers	138981	8530 (1.94-1.90)
Sidechain outliers	138945	8530 (1.94-1.90)
RSRZ outliers	127900	7793 (1.94-1.90)

The table below summarises the geometric issues observed across the polymeric chains and their fit to the electron density. The red, orange, yellow and green segments of the lower bar indicate the fraction of residues that contain outliers for >=3, 2, 1 and 0 types of geometric quality criteria respectively. A grey segment represents the fraction of residues that are not modelled. The numeric value for each fraction is indicated below the corresponding segment, with a dot representing fractions <=5% The upper red bar (where present) indicates the fraction of residues that have poor fit to the electron density. The numeric value is given above the bar.

Mol	Chain	Length	Quality of chain	
1	A	229	89%	• • 6%



# 2 Entry composition (i)

There are 4 unique types of molecules in this entry. The entry contains 1877 atoms, of which 0 are hydrogens and 0 are deuteriums.

In the tables below, the ZeroOcc column contains the number of atoms modelled with zero occupancy, the AltConf column contains the number of residues with at least one atom in alternate conformation and the Trace column contains the number of residues modelled with at most 2 atoms.

• Molecule 1 is a protein called Cystic fibrosis transmembrane conductance regulator.

Mo	l   Ch	ain	Residues	Atoms				ZeroOcc	AltConf	Trace	
1	A	4	215	Total 1656	C 1061	N 269	O 314	S 12	0	1	0

There are 34 discrepancies between the modelled and reference sequences:

A         ?         -         PHE         deletion         UNP P13568           A         ?         -         GLY         deletion         UNP P13568           A         ?         -         GLU         deletion         UNP P13568           A         ?         -         PHE         deletion         UNP P13569           A         ?         -         PHE         deletion         UNP P13569           A         ?         -         LYS         deletion         UNP P13569           A         ?         -         LYS         deletion         UNP P13569           A         ?         -         LYS         deletion         UNP P13569           A         ?         -         ASN         deletion         UNP P13569           A         ?         -         ASR         deletion         UNP P13569           A         ?         -         ASR	Chain	Residue	Modelled	Actual	Comment	Reference
A         ?         -         GLY         deletion         UNP P13569           A         ?         -         GLU         deletion         UNP P13569           A         ?         -         PHE         deletion         UNP P13569           A         ?         -         GLU         deletion         UNP P13569           A         ?         -         LYS         deletion         UNP P13569           A         ?         -         ALA         deletion         UNP P13569           A         ?         -         ALA         deletion         UNP P13569           A         ?         -         GLN         deletion         UNP P13569           A         ?         -         ASN         deletion         UNP P13569           A         ?         -         ASR         deletion         UNP P13569           A         ?         -         ARG	A	386	SER	-	expression tag	UNP P13569
A         ?         -         GLU         deletion         UNP P13569           A         ?         -         LEU         deletion         UNP P13569           A         ?         -         PHE         deletion         UNP P13569           A         ?         -         LYS         deletion         UNP P13569           A         ?         -         LYS         deletion         UNP P13569           A         ?         -         ALA         deletion         UNP P13569           A         ?         -         ASN         deletion         UNP P13569           A         ?         -         ASR         deletion         UNP P13569           A         ?         -         THR         deletion         UNP P13569           A         ?         -         THR	A	?	-	PHE	deletion	UNP P13569
A         ?         -         LEU         deletion         UNP P13569           A         ?         -         PHE         deletion         UNP P13569           A         ?         -         GLU         deletion         UNP P13569           A         ?         -         LYS         deletion         UNP P13569           A         ?         -         LYS         deletion         UNP P13569           A         ?         -         LYS         deletion         UNP P13569           A         ?         -         ASN         deletion         UNP P13569           A         ?         -         ASN         deletion         UNP P13569           A         ?         -         ASN         deletion         UNP P13569           A         ?         -         ARG         deletion         UNP P13569           A         ?         -         ASN         deletion         UNP P13569           A         ?         -         ASN         deletion         UNP P13569           A         ?         -         ASN         deletion         UNP P13569           A         ?         -         ASP	A	?	-	GLY	deletion	UNP P13569
A         ?         -         PHE         deletion         UNP P13569           A         ?         -         GLU         deletion         UNP P13569           A         ?         -         LYS         deletion         UNP P13569           A         ?         -         ALA         deletion         UNP P13569           A         ?         -         LYS         deletion         UNP P13569           A         ?         -         ASN         deletion         UNP P13569           A         ?         -         ASN         deletion         UNP P13569           A         ?         -         ASN         deletion         UNP P13569           A         ?         -         ASR         deletion         UNP P13569           A         ?         -         ASP         deletion         UNP P13569           A         ?         -         ASP	A	?	-	GLU	deletion	UNP P13569
A         ?         -         GLU         deletion         UNP P13569           A         ?         -         LYS         deletion         UNP P13569           A         ?         -         ALA         deletion         UNP P13569           A         ?         -         LYS         deletion         UNP P13569           A         ?         -         ASN         deletion         UNP P13569           A         ?         -         ASR         deletion         UNP P13569           A         ?         -         ARG         deletion         UNP P13569           A         ?         -         THR         deletion         UNP P13569           A         ?         -         ASR         deletion         UNP P13569           A         ?         -         ASR         deletion         UNP P13569           A         ?         -         ASR	A	?	-	LEU	deletion	UNP P13569
A         ?         -         LYS         deletion         UNP P13569           A         ?         -         ALA         deletion         UNP P13569           A         ?         -         LYS         deletion         UNP P13569           A         ?         -         GLN         deletion         UNP P13569           A         ?         -         ASN         deletion         UNP P13569           A         ?         -         ASN         deletion         UNP P13569           A         ?         -         ASN         deletion         UNP P13569           A         ?         -         ARG         deletion         UNP P13569           A         ?         -         LYS         deletion         UNP P13569           A         ?         -         ASN         deletion         UNP P13569           A         ?         -         ASN         deletion         UNP P13569           A         ?         -         ASN         deletion         UNP P13569           A         ?         -         ASP         deletion         UNP P13569           A         ?         -         ASP	A	?	-	PHE	deletion	UNP P13569
A         ?         -         ALA         deletion         UNP P13569           A         ?         -         LYS         deletion         UNP P13569           A         ?         -         GLN         deletion         UNP P13569           A         ?         -         ASN         deletion         UNP P13569           A         ?         -         ASN         deletion         UNP P13569           A         ?         -         ASN         deletion         UNP P13569           A         ?         -         ARG         deletion         UNP P13569           A         ?         -         THR         deletion         UNP P13569           A         ?         -         ASN         deletion         UNP P13569           A         ?         -         ASN         deletion         UNP P13569           A         ?         -         ASP	A	?	-	GLU	deletion	UNP P13569
A         ?         -         LYS         deletion         UNP P13569           A         ?         -         GLN         deletion         UNP P13569           A         ?         -         ASN         deletion         UNP P13569           A         ?         -         ASN         deletion         UNP P13569           A         ?         -         ASN         deletion         UNP P13569           A         ?         -         LYS         deletion         UNP P13569           A         ?         -         THR         deletion         UNP P13569           A         ?         -         SER         deletion         UNP P13569           A         ?         -         ASN         deletion         UNP P13569           A         ?         -         ASP	A	?	-	LYS	deletion	UNP P13569
A         ?         -         GLN         deletion         UNP P13569           A         ?         -         ASN         deletion         UNP P13569           A         ?         -         ASN         deletion         UNP P13569           A         ?         -         ASN         deletion         UNP P13569           A         ?         -         ARG         deletion         UNP P13569           A         ?         -         INP P13569         ARG         INP P13569           A         ?         -         INP P13569         ARG         INP P13569         A	A	?	-	ALA	deletion	UNP P13569
A         ?         -         ASN         deletion         UNP P13569           A         ?         -         ASN         deletion         UNP P13569           A         ?         -         ASN         deletion         UNP P13569           A         ?         -         ARG         deletion         UNP P13569           A         ?         -         LYS         deletion         UNP P13569           A         ?         -         THR         deletion         UNP P13569           A         ?         -         ASN         deletion         UNP P13569           A         ?         -         ASP	A	?	-	LYS	deletion	UNP P13569
A         ?         -         ASN         deletion         UNP P13569           A         ?         -         ASN         deletion         UNP P13569           A         ?         -         ARG         deletion         UNP P13569           A         ?         -         LYS         deletion         UNP P13569           A         ?         -         THR         deletion         UNP P13569           A         ?         -         SER         deletion         UNP P13569           A         ?         -         ASP         deletion         UNP P13569           A         ?         -         SER	A	?	-	GLN	deletion	UNP P13569
A         ?         -         ASN         deletion         UNP P13569           A         ?         -         ASN         deletion         UNP P13569           A         ?         -         ARG         deletion         UNP P13569           A         ?         -         THR         deletion         UNP P13569           A         ?         -         SER         deletion         UNP P13569           A         ?         -         ASN         deletion         UNP P13569           A         ?         -         ASP         deletion         UNP P13569           A         ?         -         ASP         deletion         UNP P13569           A         ?         -         ASP         deletion         UNP P13569           A         ?         -         SER	A	?	-	ASN	deletion	UNP P13569
A         ?         -         ASN         deletion         UNP P13569           A         ?         -         ARG         deletion         UNP P13569           A         ?         -         LYS         deletion         UNP P13569           A         ?         -         SER         deletion         UNP P13569           A         ?         -         ASN         deletion         UNP P13569           A         ?         -         ASP         deletion         UNP P13569           A         ?         -         ASP         deletion         UNP P13569           A         ?         -         SER         deletion         UNP P13569           A         ?         -         LEU         deletion         UNP P13569           A         ?         -         LEU         deletion         UNP P13569           A         ?         -         PHE         deletion         UNP P13569	A	?	-	ASN	deletion	UNP P13569
A         ?         -         ARG         deletion         UNP P13569           A         ?         -         LYS         deletion         UNP P13569           A         ?         -         THR         deletion         UNP P13569           A         ?         -         ASN         deletion         UNP P13569           A         ?         -         ASP         deletion         UNP P13569           A         ?         -         ASP         deletion         UNP P13569           A         ?         -         ASP         deletion         UNP P13569           A         ?         -         LEU         deletion         UNP P13569           A         ?         -         LEU         deletion         UNP P13569           A         ?         -         PHE         deletion         UNP P13569	A	?	-	ASN	deletion	UNP P13569
A       ?       -       LYS       deletion       UNP P13569         A       ?       -       THR       deletion       UNP P13569         A       ?       -       ASN       deletion       UNP P13569         A       ?       -       ASN       deletion       UNP P13569         A       ?       -       ASP       deletion       UNP P13569         A       ?       -       ASP       deletion       UNP P13569         A       ?       -       SER       deletion       UNP P13569         A       ?       -       LEU       deletion       UNP P13569         A       ?       -       PHE       deletion       UNP P13569	A	?	-	ASN	deletion	UNP P13569
A       ?       -       THR       deletion       UNP P13569         A       ?       -       SER       deletion       UNP P13569         A       ?       -       ASN       deletion       UNP P13569         A       ?       -       ASP       deletion       UNP P13569         A       ?       -       ASP       deletion       UNP P13569         A       ?       -       SER       deletion       UNP P13569         A       ?       -       LEU       deletion       UNP P13569         A       ?       -       PHE       deletion       UNP P13569	A	?	-	ARG	deletion	UNP P13569
A       ?       -       SER       deletion       UNP P13569         A       ?       -       ASN       deletion       UNP P13569         A       ?       -       GLY       deletion       UNP P13569         A       ?       -       ASP       deletion       UNP P13569         A       ?       -       SER       deletion       UNP P13569         A       ?       -       LEU       deletion       UNP P13569         A       ?       -       PHE       deletion       UNP P13569	A	?	-	LYS	deletion	UNP P13569
A       ?       -       ASN       deletion       UNP P13569         A       ?       -       GLY       deletion       UNP P13569         A       ?       -       ASP       deletion       UNP P13569         A       ?       -       ASP       deletion       UNP P13569         A       ?       -       SER       deletion       UNP P13569         A       ?       -       LEU       deletion       UNP P13569         A       ?       -       PHE       deletion       UNP P13569	A	?	-	THR	deletion	UNP P13569
A         ?         -         GLY         deletion         UNP P13569           A         ?         -         ASP         deletion         UNP P13569           A         ?         -         ASP         deletion         UNP P13569           A         ?         -         SER         deletion         UNP P13569           A         ?         -         LEU         deletion         UNP P13569           A         ?         -         PHE         deletion         UNP P13569	A	?	-	SER	deletion	UNP P13569
A       ?       -       ASP       deletion       UNP P13569         A       ?       -       ASP       deletion       UNP P13569         A       ?       -       SER       deletion       UNP P13569         A       ?       -       LEU       deletion       UNP P13569         A       ?       -       PHE       deletion       UNP P13569	A	?	-	ASN	deletion	UNP P13569
A         ?         -         ASP         deletion         UNP P13569           A         ?         -         SER         deletion         UNP P13569           A         ?         -         LEU         deletion         UNP P13569           A         ?         -         PHE         deletion         UNP P13569	A	?	-	GLY	deletion	UNP P13569
A         ?         -         SER         deletion         UNP P13569           A         ?         -         LEU         deletion         UNP P13569           A         ?         -         PHE         deletion         UNP P13569	A	?	-	ASP	deletion	UNP P13569
A ? - LEU deletion UNP P13569 A ? - PHE deletion UNP P13569	A	?	-	ASP	deletion	UNP P13569
A ? - PHE deletion UNP P13569	A	?	-	SER	deletion	UNP P13569
	A	?	-	LEU	deletion	UNP P13569
A ? - PHE deletion UNP P13569	A	?	-	PHE	deletion	UNP P13569
	A	?	-	PHE	deletion	UNP P13569

Continued on next page...



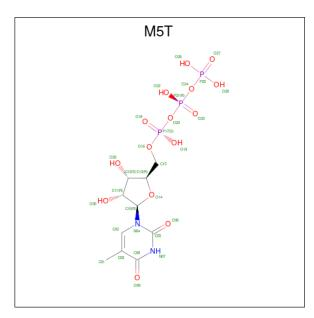
~ · · 1	c		
Continued	trom	nremous	naae.

Chain	Residue	Modelled	Actual	Comment	Reference
A	?	-	SER	deletion	UNP P13569
A	?	-	ASN	deletion	UNP P13569
A	?	-	PHE	deletion	UNP P13569
A	?	-	SER	deletion	UNP P13569
A	?	-	LEU	deletion	UNP P13569
A	?	-	LEU	deletion	UNP P13569
A	470	MET	VAL	engineered mutation	UNP P13569

• Molecule 2 is MAGNESIUM ION (three-letter code: MG) (formula: Mg).

Mol	Chain	Residues	Atoms	ZeroOcc	AltConf
2	A	1	Total Mg 1 1	0	0

 $\bullet \ \ Molecule\ 3\ is\ 5-Methyluridine\ triphosphate\ (three-letter\ code:\ M5T)\ (formula:\ C_{10}H_{17}N_2O_{15}P_3).$ 



Mol	Chain	Residues	Atoms			ZeroOcc	AltConf		
3	Δ	1	Total	С	N	О	Р	0	0
5	Λ	1	30	10	2	15	3	U	0

• Molecule 4 is water.

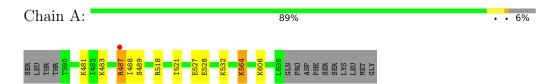
$\mathbf{M}$	ol	Chain	Residues	Atoms	ZeroOcc	AltConf
4	Ĺ	A	190	Total O 190 190	0	0



# 3 Residue-property plots (i)

These plots are drawn for all protein, RNA, DNA and oligosaccharide chains in the entry. The first graphic for a chain summarises the proportions of the various outlier classes displayed in the second graphic. The second graphic shows the sequence view annotated by issues in geometry and electron density. Residues are color-coded according to the number of geometric quality criteria for which they contain at least one outlier: green = 0, yellow = 1, orange = 2 and red = 3 or more. A red dot above a residue indicates a poor fit to the electron density (RSRZ > 2). Stretches of 2 or more consecutive residues without any outlier are shown as a green connector. Residues present in the sample, but not in the model, are shown in grey.

• Molecule 1: Cystic fibrosis transmembrane conductance regulator





# 4 Data and refinement statistics (i)

Property	Value	Source
Space group	P 43	Depositor
Cell constants	40.15Å 40.15Å 141.79Å	Donositor
a, b, c, $\alpha$ , $\beta$ , $\gamma$	$90.00^{\circ}$ $90.00^{\circ}$ $90.00^{\circ}$	Depositor
Resolution (Å)	40.15 - 1.91	Depositor
Resolution (A)	40.15 - 1.88	EDS
% Data completeness	98.0 (40.15-1.91)	Depositor
(in resolution range)	97.4 (40.15-1.88)	EDS
$R_{merge}$	(Not available)	Depositor
$R_{sym}$	(Not available)	Depositor
$< I/\sigma(I) > 1$	11.23 (at 1.88Å)	Xtriage
Refinement program	PHENIX (1.10.1_2155: ???)	Depositor
D.D.	0.156 , 0.184	Depositor
$R, R_{free}$	0.157 , $0.184$	DCC
$R_{free}$ test set	1788  reflections  (10.11%)	wwPDB-VP
Wilson B-factor (Å <sup>2</sup> )	19.0	Xtriage
Anisotropy	0.467	Xtriage
Bulk solvent $k_{sol}(e/Å^3)$ , $B_{sol}(Å^2)$	0.35 , 57.0	EDS
L-test for twinning <sup>2</sup>	$< L >=0.49, < L^2>=0.32$	Xtriage
Estimated twinning fraction	0.066 for h,-k,-l	Xtriage
$F_o, F_c$ correlation	0.96	EDS
Total number of atoms	1877	wwPDB-VP
Average B, all atoms (Å <sup>2</sup> )	21.0	wwPDB-VP

Xtriage's analysis on translational NCS is as follows: The largest off-origin peak in the Patterson function is 8.42% of the height of the origin peak. No significant pseudotranslation is detected.

<sup>&</sup>lt;sup>2</sup>Theoretical values of <|L|>,  $<L^2>$  for acentric reflections are 0.5, 0.333 respectively for untwinned datasets, and 0.375, 0.2 for perfectly twinned datasets.



<sup>&</sup>lt;sup>1</sup>Intensities estimated from amplitudes.

# 5 Model quality (i)

### 5.1 Standard geometry (i)

Bond lengths and bond angles in the following residue types are not validated in this section: MG, M5T

The Z score for a bond length (or angle) is the number of standard deviations the observed value is removed from the expected value. A bond length (or angle) with |Z| > 5 is considered an outlier worth inspection. RMSZ is the root-mean-square of all Z scores of the bond lengths (or angles).

Mol	Chain	Bond	lengths	Bond angles		
IVIOI	Chain	RMSZ $ \# Z  > 5$		RMSZ $ $ $\# Z  > 5$		
1	A	0.44	0/1687	0.64	3/2271 (0.1%)	

There are no bond length outliers.

All (3) bond angle outliers are listed below:

Mol	Chain	Res	Type	Atoms	$\mathbf{Z}$	$Observed(^{o})$	$\operatorname{Ideal}({}^{o})$
1	A	487	ARG	CG-CD-NE	-11.95	86.71	111.80
1	A	487	ARG	NE-CZ-NH1	-7.53	116.54	120.30
1	A	564	LYS	CB-CG-CD	-5.71	96.75	111.60

There are no chirality outliers.

There are no planarity outliers.

#### 5.2 Too-close contacts (i)

In the following table, the Non-H and H(model) columns list the number of non-hydrogen atoms and hydrogen atoms in the chain respectively. The H(added) column lists the number of hydrogen atoms added and optimized by MolProbity. The Clashes column lists the number of clashes within the asymmetric unit, whereas Symm-Clashes lists symmetry-related clashes.

Mol	Chain	Non-H	H(model)	H(added)	Clashes	Symm-Clashes
1	A	1656	0	1652	19	0
2	A	1	0	0	0	0
3	A	30	0	0	0	0
4	A	190	0	0	7	2
All	All	1877	0	1652	19	2

The all-atom clashscore is defined as the number of clashes found per 1000 atoms (including hydrogen atoms). The all-atom clashscore for this structure is 6.



All (19) close contacts within the same asymmetric unit are listed below, sorted by their clash magnitude.

Atom-1	Atom-2	Interatomic	Clash
Atom-1	Atom-2	${ m distance}({ m \AA})$	overlap (Å)
1:A:532:LYS:NZ	4:A:801:HOH:O	2.10	0.84
1:A:527:GLU:OE1	1:A:528:GLU:HG2	1.90	0.71
1:A:487:ARG:HH12	1:A:564:LYS:HG2	1.58	0.69
1:A:481:LYS:NZ	4:A:804:HOH:O	2.29	0.65
1:A:487:ARG:NH1	1:A:564:LYS:HZ2	1.99	0.61
1:A:564:LYS:HD2	4:A:946:HOH:O	2.01	0.59
1:A:518:ARG:HH21	1:A:521:ILE:HD11	1.71	0.56
1:A:487:ARG:NH2	1:A:488:ILE:O	2.40	0.55
1:A:528:GLU:HB3	4:A:803:HOH:O	2.08	0.54
1:A:487:ARG:HD2	1:A:488:ILE:N	2.26	0.51
1:A:483:LYS:NZ	4:A:805:HOH:O	2.29	0.51
1:A:487:ARG:HD2	1:A:488:ILE:H	1.75	0.50
1:A:489:SER:CB	1:A:564:LYS:HD3	2.42	0.49
1:A:487:ARG:HH12	1:A:564:LYS:CG	2.25	0.48
1:A:489:SER:OG	1:A:564:LYS:HD3	2.16	0.45
1:A:564:LYS:HE2	4:A:946:HOH:O	2.17	0.43
1:A:487:ARG:HH12	1:A:564:LYS:HZ2	1.65	0.43
1:A:528:GLU:CD	4:A:803:HOH:O	2.58	0.41
1:A:606:LYS:HA	1:A:606:LYS:HD3	1.85	0.41

All (2) symmetry-related close contacts are listed below. The label for Atom-2 includes the symmetry operator and encoded unit-cell translations to be applied.

Atom-1	Atom-2	$\begin{array}{c} {\rm Interatomic} \\ {\rm distance} \ ({\rm \AA}) \end{array}$	$egin{aligned}  ext{Clash} \  ext{overlap } ( ext{Å}) \end{aligned}$
4:A:890:HOH:O	4:A:940:HOH:O[1_545]	1.80	0.40
4:A:805:HOH:O	4:A:883:HOH:O[1_565]	2.06	0.14

## 5.3 Torsion angles (i)

#### 5.3.1 Protein backbone (i)

In the following table, the Percentiles column shows the percent Ramachandran outliers of the chain as a percentile score with respect to all X-ray entries followed by that with respect to entries of similar resolution.

The Analysed column shows the number of residues for which the backbone conformation was analysed, and the total number of residues.



Mol	Chain	Analysed	ysed Favoured		Outliers	Percentiles	
1	A	214/229 (93%)	212 (99%)	2 (1%)	0	100 100	

There are no Ramachandran outliers to report.

#### 5.3.2 Protein sidechains (i)

In the following table, the Percentiles column shows the percent sidechain outliers of the chain as a percentile score with respect to all X-ray entries followed by that with respect to entries of similar resolution.

The Analysed column shows the number of residues for which the sidechain conformation was analysed, and the total number of residues.

Mol	Chain	Analysed	Rotameric	Outliers			
1	A	177/197 (90%)	177 (100%)	0	100 100		

There are no protein residues with a non-rotameric sidechain to report.

Sometimes sidechains can be flipped to improve hydrogen bonding and reduce clashes. There are no such sidechains identified.

#### 5.3.3 RNA (i)

There are no RNA molecules in this entry.

#### 5.4 Non-standard residues in protein, DNA, RNA chains (i)

There are no non-standard protein/DNA/RNA residues in this entry.

### 5.5 Carbohydrates (i)

There are no monosaccharides in this entry.

## 5.6 Ligand geometry (i)

Of 2 ligands modelled in this entry, 1 is monoatomic - leaving 1 for Mogul analysis.

In the following table, the Counts columns list the number of bonds (or angles) for which Mogul statistics could be retrieved, the number of bonds (or angles) that are observed in the model and the number of bonds (or angles) that are defined in the Chemical Component Dictionary. The Link column lists molecule types, if any, to which the group is linked. The Z score for a bond



length (or angle) is the number of standard deviations the observed value is removed from the expected value. A bond length (or angle) with |Z| > 2 is considered an outlier worth inspection. RMSZ is the root-mean-square of all Z scores of the bond lengths (or angles).

	Mol	Type	Chain	Pog	Link	Bond lengths			Bond angles		
	WIOI			nes		Counts	RMSZ	# Z  > 2	Counts	RMSZ	# Z  > 2
Ī	3	M5T	A	702	2	27,31,31	3.04	15 (55%)	41,49,49	2.02	10 (24%)

In the following table, the Chirals column lists the number of chiral outliers, the number of chiral centers analysed, the number of these observed in the model and the number defined in the Chemical Component Dictionary. Similar counts are reported in the Torsion and Rings columns. '-' means no outliers of that kind were identified.

Mol	Type	Chain	Res	Link	Chirals	Torsions	Rings
3	M5T	A	702	2	-	2/22/38/38	0/2/2/2

All (15) bond length outliers are listed below:

Mol	Chain	Res	Type	Atoms	$\mathbf{Z}$	$\operatorname{Observed}(\operatorname{\AA})$	Ideal(Å)
3	A	702	M5T	C12-C11	-9.35	1.27	1.53
3	A	702	M5T	O14-C10	-4.52	1.31	1.42
3	A	702	M5T	O14-C13	4.48	1.55	1.45
3	A	702	M5T	C11-C10	4.32	1.67	1.53
3	A	702	M5T	C15-C13	-3.78	1.39	1.51
3	A	702	M5T	C03-N04	-3.30	1.32	1.38
3	A	702	M5T	C08-N07	-3.07	1.33	1.38
3	A	702	M5T	O29-C12	3.00	1.50	1.43
3	A	702	M5T	C08-C02	-2.86	1.40	1.44
3	A	702	M5T	C05-N04	-2.83	1.33	1.38
3	A	702	M5T	C12-C13	2.80	1.60	1.53
3	A	702	M5T	C05-N07	-2.80	1.33	1.38
3	A	702	M5T	O06-C05	-2.27	1.18	1.23
3	A	702	M5T	C03-C02	2.20	1.38	1.34
3	A	702	M5T	O09-C08	-2.19	1.19	1.23

All (10) bond angle outliers are listed below:

Mol	Chain	Res	Type	Atoms	$\mathbf{Z}$	$Observed(^o)$	$\operatorname{Ideal}({}^{o})$
3	A	702	M5T	C08-N07-C05	-5.42	120.33	127.35
3	A	702	M5T	C02-C08-N07	5.31	119.84	115.31
3	A	702	M5T	N07-C05-N04	4.99	121.52	114.89
3	A	702	M5T	O09-C08-C02	-3.95	120.33	124.90
3	A	702	M5T	C01-C02-C08	3.87	123.02	118.77
3	A	702	M5T	C02-C03-N04	-2.85	120.41	123.34

Continued on next page...



Continued from previous page...

Mol	Chain	Res	Type	Atoms	$\mathbf{Z}$	$Observed(^o)$	$Ideal(^{o})$
3	A	702	M5T	C01-C02-C03	-2.56	119.43	122.85
3	A	702	M5T	C10-N04-C05	2.55	122.19	117.57
3	A	702	M5T	C10-N04-C03	-2.22	117.43	121.12
3	A	702	M5T	O06-C05-N04	-2.05	120.07	122.79

There are no chirality outliers.

All (2) torsion outliers are listed below:

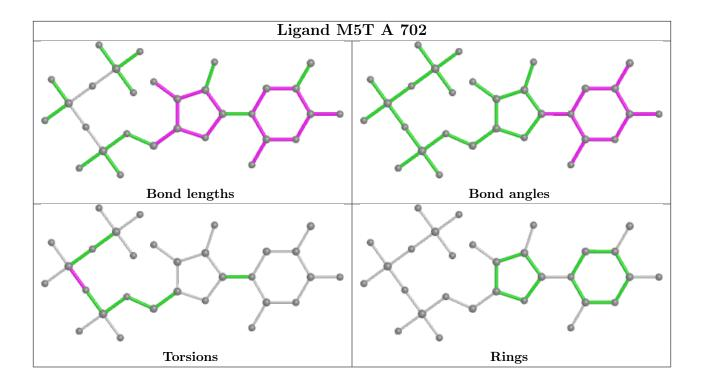
Mol	Chain	Res	Type	Atoms
3	A	702	M5T	P17-O20-P21-O22
3	A	702	M5T	P17-O20-P21-O23

There are no ring outliers.

No monomer is involved in short contacts.

The following is a two-dimensional graphical depiction of Mogul quality analysis of bond lengths, bond angles, torsion angles, and ring geometry for all instances of the Ligand of Interest. In addition, ligands with molecular weight > 250 and outliers as shown on the validation Tables will also be included. For torsion angles, if less then 5% of the Mogul distribution of torsion angles is within 10 degrees of the torsion angle in question, then that torsion angle is considered an outlier. Any bond that is central to one or more torsion angles identified as an outlier by Mogul will be highlighted in the graph. For rings, the root-mean-square deviation (RMSD) between the ring in question and similar rings identified by Mogul is calculated over all ring torsion angles. If the average RMSD is greater than 60 degrees and the minimal RMSD between the ring in question and any Mogul-identified rings is also greater than 60 degrees, then that ring is considered an outlier. The outliers are highlighted in purple. The color gray indicates Mogul did not find sufficient equivalents in the CSD to analyse the geometry.





# 5.7 Other polymers (i)

There are no such residues in this entry.

# 5.8 Polymer linkage issues (i)

There are no chain breaks in this entry.



## 6 Fit of model and data (i)

#### 6.1 Protein, DNA and RNA chains (i)

In the following table, the column labelled '#RSRZ>2' contains the number (and percentage) of RSRZ outliers, followed by percent RSRZ outliers for the chain as percentile scores relative to all X-ray entries and entries of similar resolution. The OWAB column contains the minimum, median,  $95^{th}$  percentile and maximum values of the occupancy-weighted average B-factor per residue. The column labelled 'Q< 0.9' lists the number of (and percentage) of residues with an average occupancy less than 0.9.

Mol	Chain	Analysed	<rsrz></rsrz>	$\# \mathrm{RSRZ}{>}2$		$OWAB(Å^2)$	Q<0.9	
1	A	215/229 (93%)	-0.42	1 (0%)	91	92	11, 19, 35, 54	1 (0%)

#### All (1) RSRZ outliers are listed below:

Mol	Chain	Res	Type	RSRZ
1	A	487	ARG	3.6

#### 6.2 Non-standard residues in protein, DNA, RNA chains (i)

There are no non-standard protein/DNA/RNA residues in this entry.

### 6.3 Carbohydrates (i)

There are no monosaccharides in this entry.

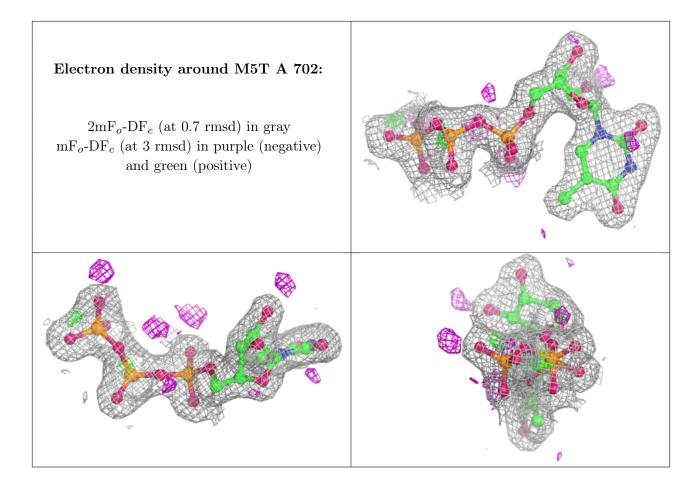
## 6.4 Ligands (i)

In the following table, the Atoms column lists the number of modelled atoms in the group and the number defined in the chemical component dictionary. The B-factors column lists the minimum, median,  $95^{th}$  percentile and maximum values of B factors of atoms in the group. The column labelled 'Q< 0.9' lists the number of atoms with occupancy less than 0.9.

Mol	Type	Chain	Res	Atoms	RSCC	RSR	$\mathbf{B} ext{-}\mathbf{factors}(\mathbf{\mathring{A}}^2)$	Q < 0.9
3	M5T	A	702	30/30	0.98	0.09	13,23,32,32	0
2	MG	A	701	1/1	0.99	0.05	14,14,14,14	0

The following is a graphical depiction of the model fit to experimental electron density of all instances of the Ligand of Interest. In addition, ligands with molecular weight > 250 and outliers as shown on the geometry validation Tables will also be included. Each fit is shown from different orientation to approximate a three-dimensional view.





# 6.5 Other polymers (i)

There are no such residues in this entry.

