

# wwPDB X-ray Structure Validation Summary Report (i)

Jan 4, 2024 – 06:03 am GMT

PDB ID : 4ZDF

Title : Crystal structure of yeast enoyl-CoA isomerase helix-10 deletion (ScECI2-H10)

mutant

Authors: Onwukwe, G.U.; Koski, M.K.; Wierenga, R.K.

Deposited on : 2015-04-17

Resolution : 1.81 Å(reported)

This is a wwPDB X-ray Structure Validation Summary Report for a publicly released PDB entry.

We welcome your comments at *validation@mail.wwpdb.org*A user guide is available at

https://www.wwpdb.org/validation/2017/XrayValidationReportHelp with specific help available everywhere you see the (i) symbol.

The types of validation reports are described at http://www.wwpdb.org/validation/2017/FAQs#types.

The following versions of software and data (see references (1)) were used in the production of this report:

 $Mol Probity \quad : \quad 4.02b\text{--}467$ 

Mogul : 1.8.4, CSD as541be (2020)

Xtriage (Phenix) : 1.13 EDS : 2.36

Percentile statistics : 20191225.v01 (using entries in the PDB archive December 25th 2019)

 $Refmac \quad : \quad 5.8.0158$ 

CCP4 : 7.0.044 (Gargrove)

Ideal geometry (proteins) : Engh & Huber (2001) Ideal geometry (DNA, RNA) : Parkinson et al. (1996)

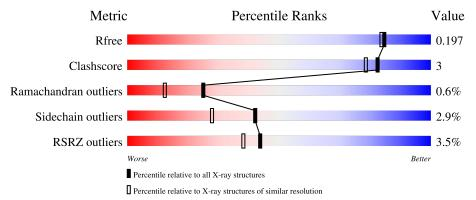
Validation Pipeline (wwPDB-VP) : 2.36

## 1 Overall quality at a glance (i)

The following experimental techniques were used to determine the structure: X- $RAY\ DIFFRACTION$ 

The reported resolution of this entry is 1.81 Å.

Percentile scores (ranging between 0-100) for global validation metrics of the entry are shown in the following graphic. The table shows the number of entries on which the scores are based.



Metric	Whole archive	Similar resolution
Metric	$(\# \mathrm{Entries})$	$(\#  ext{Entries},  ext{ resolution range}( ext{Å}))$
$R_{free}$	130704	7484 (1.84-1.80)
Clashscore	141614	8401 (1.84-1.80)
Ramachandran outliers	138981	8290 (1.84-1.80)
Sidechain outliers	138945	8290 (1.84-1.80)
RSRZ outliers	127900	7371 (1.84-1.80)

The table below summarises the geometric issues observed across the polymeric chains and their fit to the electron density. The red, orange, yellow and green segments of the lower bar indicate the fraction of residues that contain outliers for >=3, 2, 1 and 0 types of geometric quality criteria respectively. A grey segment represents the fraction of residues that are not modelled. The numeric value for each fraction is indicated below the corresponding segment, with a dot representing fractions <=5% The upper red bar (where present) indicates the fraction of residues that have poor fit to the electron density. The numeric value is given above the bar.

Mol	Chain	Length	Quality of chain	
1	A	288	83%	5% • 11%
1	В	288	80%	7% • 12%



# 2 Entry composition (i)

There are 3 unique types of molecules in this entry. The entry contains 4478 atoms, of which 0 are hydrogens and 0 are deuteriums.

In the tables below, the ZeroOcc column contains the number of atoms modelled with zero occupancy, the AltConf column contains the number of residues with at least one atom in alternate conformation and the Trace column contains the number of residues modelled with at most 2 atoms.

• Molecule 1 is a protein called 3,2-trans-enoyl-CoA isomerase.

Mol	Chain	Residues	Atoms			ZeroOcc	AltConf	Trace		
1	A	257	Total 2090	C 1346	N 343	O 390	S 11	0	5	0
1	В	254	Total 2077	C 1337	N 340	O 389	S 11	0	6	0

There are 42 discrepancies between the modelled and reference sequences:

A         -18         GLY         -         expression tag         UNP Q0           A         -17         SER         -         expression tag         UNP Q0           A         -16         SER         -         expression tag         UNP Q0           A         -15         HIS         -         expression tag         UNP Q0           A         -14         HIS         -         expression tag         UNP Q0           A         -13         HIS         -         expression tag         UNP Q0           A         -12         HIS         -         expression tag         UNP Q0           A         -11         HIS         -         expression tag         UNP Q0           A         -9         SER         -         expression tag         UNP Q0           A         -9         SER         -         expression tag         UNP Q0           A         -8         SER         -         expression tag         UNP Q0           A         -7         GLY         -         expression tag         UNP Q0           A         -6         LEU         -         expression tag         UNP Q0           A	Chain	Residue	Modelled	Actual	Comment	Reference
A         -17         SER         -         expression tag         UNP Q0           A         -16         SER         -         expression tag         UNP Q0           A         -15         HIS         -         expression tag         UNP Q0           A         -14         HIS         -         expression tag         UNP Q0           A         -13         HIS         -         expression tag         UNP Q0           A         -12         HIS         -         expression tag         UNP Q0           A         -11         HIS         -         expression tag         UNP Q0           A         -10         HIS         -         expression tag         UNP Q0           A         -9         SER         -         expression tag         UNP Q0           A         -8         SER         -         expression tag         UNP Q0           A         -7         GLY         -         expression tag         UNP Q0           A         -6         LEU         -         expression tag         UNP Q0           A         -5         VAL         -         expression tag         UNP Q0           A	A	-19	MET	-	initiating methionine	UNP Q05871
A         -16         SER         -         expression tag         UNP Q0           A         -15         HIS         -         expression tag         UNP Q0           A         -14         HIS         -         expression tag         UNP Q0           A         -13         HIS         -         expression tag         UNP Q0           A         -12         HIS         -         expression tag         UNP Q0           A         -11         HIS         -         expression tag         UNP Q0           A         -10         HIS         -         expression tag         UNP Q0           A         -9         SER         -         expression tag         UNP Q0           A         -8         SER         -         expression tag         UNP Q0           A         -7         GLY         -         expression tag         UNP Q0           A         -6         LEU         -         expression tag         UNP Q0           A         -5         VAL         -         expression tag         UNP Q0           A         -4         PRO         -         expression tag         UNP Q0           A	A	-18	GLY	-	- expression tag	
A         -15         HIS         -         expression tag         UNP Q0           A         -14         HIS         -         expression tag         UNP Q0           A         -13         HIS         -         expression tag         UNP Q0           A         -12         HIS         -         expression tag         UNP Q0           A         -11         HIS         -         expression tag         UNP Q0           A         -9         SER         -         expression tag         UNP Q0           A         -9         SER         -         expression tag         UNP Q0           A         -8         SER         -         expression tag         UNP Q0           A         -7         GLY         -         expression tag         UNP Q0           A         -6         LEU         -         expression tag         UNP Q0           A         -5         VAL         -         expression tag         UNP Q0           A         -4         PRO         -         expression tag         UNP Q0           A         -2         GLY         -         expression tag         UNP Q0           A         <	A	-17	SER	-	expression tag	UNP Q05871
A         -14         HIS         -         expression tag         UNP Q0           A         -13         HIS         -         expression tag         UNP Q0           A         -12         HIS         -         expression tag         UNP Q0           A         -11         HIS         -         expression tag         UNP Q0           A         -10         HIS         -         expression tag         UNP Q0           A         -9         SER         -         expression tag         UNP Q0           A         -8         SER         -         expression tag         UNP Q0           A         -7         GLY         -         expression tag         UNP Q0           A         -6         LEU         -         expression tag         UNP Q0           A         -5         VAL         -         expression tag         UNP Q0           A         -4         PRO         -         expression tag         UNP Q0           A         -2         GLY         -         expression tag         UNP Q0           A         -1         SER         -         expression tag         UNP Q0           A         <	A	-16	SER	-	expression tag	UNP Q05871
A         -13         HIS         -         expression tag         UNP Q0           A         -12         HIS         -         expression tag         UNP Q0           A         -11         HIS         -         expression tag         UNP Q0           A         -10         HIS         -         expression tag         UNP Q0           A         -9         SER         -         expression tag         UNP Q0           A         -8         SER         -         expression tag         UNP Q0           A         -7         GLY         -         expression tag         UNP Q0           A         -6         LEU         -         expression tag         UNP Q0           A         -5         VAL         -         expression tag         UNP Q0           A         -4         PRO         -         expression tag         UNP Q0           A         -3         ARG         -         expression tag         UNP Q0           A         -1         SER         -         expression tag         UNP Q0           A         -1         SER         -         expression tag         UNP Q0           A <t< td=""><td>A</td><td>-15</td><td>HIS</td><td>-</td><td>expression tag</td><td>UNP Q05871</td></t<>	A	-15	HIS	-	expression tag	UNP Q05871
A -12 HIS - expression tag UNP Q0 A -11 HIS - expression tag UNP Q0 A -10 HIS - expression tag UNP Q0 A -9 SER - expression tag UNP Q0 A -8 SER - expression tag UNP Q0 A -7 GLY - expression tag UNP Q0 A -6 LEU - expression tag UNP Q0 A -5 VAL - expression tag UNP Q0 A -4 PRO - expression tag UNP Q0 A -3 ARG - expression tag UNP Q0 A -2 GLY - expression tag UNP Q0 A -1 SER - expression tag UNP Q0	A	-14	HIS	-	expression tag	UNP Q05871
A         -11         HIS         -         expression tag         UNP Q0           A         -10         HIS         -         expression tag         UNP Q0           A         -9         SER         -         expression tag         UNP Q0           A         -8         SER         -         expression tag         UNP Q0           A         -7         GLY         -         expression tag         UNP Q0           A         -6         LEU         -         expression tag         UNP Q0           A         -5         VAL         -         expression tag         UNP Q0           A         -4         PRO         -         expression tag         UNP Q0           A         -3         ARG         -         expression tag         UNP Q0           A         -2         GLY         -         expression tag         UNP Q0           A         -1         SER         -         expression tag         UNP Q0           A         0         HIS         -         expression tag         UNP Q0           A         25         ILE         MET         conflict         UNP Q0           B         -19 </td <td>A</td> <td>-13</td> <td>HIS</td> <td>-</td> <td>expression tag</td> <td>UNP Q05871</td>	A	-13	HIS	-	expression tag	UNP Q05871
A         -10         HIS         -         expression tag         UNP Q0           A         -9         SER         -         expression tag         UNP Q0           A         -8         SER         -         expression tag         UNP Q0           A         -7         GLY         -         expression tag         UNP Q0           A         -6         LEU         -         expression tag         UNP Q0           A         -5         VAL         -         expression tag         UNP Q0           A         -4         PRO         -         expression tag         UNP Q0           A         -3         ARG         -         expression tag         UNP Q0           A         -2         GLY         -         expression tag         UNP Q0           A         -1         SER         -         expression tag         UNP Q0           A         0         HIS         -         expression tag         UNP Q0           A         25         ILE         MET         conflict         UNP Q0           B         -19         MET         -         initiating methionine         UNP Q0	A	-12	HIS	-	expression tag	UNP Q05871
A -9 SER - expression tag UNP Q0 A -8 SER - expression tag UNP Q0 A -7 GLY - expression tag UNP Q0 A -6 LEU - expression tag UNP Q0 A -5 VAL - expression tag UNP Q0 A -4 PRO - expression tag UNP Q0 A -3 ARG - expression tag UNP Q0 A -2 GLY - expression tag UNP Q0 A -1 SER - expression tag UNP Q0	A	-11	HIS	-	expression tag	UNP Q05871
A         -8         SER         -         expression tag         UNP Q0           A         -7         GLY         -         expression tag         UNP Q0           A         -6         LEU         -         expression tag         UNP Q0           A         -5         VAL         -         expression tag         UNP Q0           A         -4         PRO         -         expression tag         UNP Q0           A         -3         ARG         -         expression tag         UNP Q0           A         -2         GLY         -         expression tag         UNP Q0           A         -1         SER         -         expression tag         UNP Q0           A         0         HIS         -         expression tag         UNP Q0           A         25         ILE         MET         conflict         UNP Q0           B         -19         MET         -         initiating methionine         UNP Q0	A	-10	HIS	-	expression tag	UNP Q05871
A         -7         GLY         -         expression tag         UNP Q0           A         -6         LEU         -         expression tag         UNP Q0           A         -5         VAL         -         expression tag         UNP Q0           A         -4         PRO         -         expression tag         UNP Q0           A         -3         ARG         -         expression tag         UNP Q0           A         -2         GLY         -         expression tag         UNP Q0           A         -1         SER         -         expression tag         UNP Q0           A         0         HIS         -         expression tag         UNP Q0           A         25         ILE         MET         conflict         UNP Q0           B         -19         MET         -         initiating methionine         UNP Q0	A	-9	SER	-	expression tag	UNP Q05871
A         -6         LEU         -         expression tag         UNP Q0           A         -5         VAL         -         expression tag         UNP Q0           A         -4         PRO         -         expression tag         UNP Q0           A         -3         ARG         -         expression tag         UNP Q0           A         -2         GLY         -         expression tag         UNP Q0           A         -1         SER         -         expression tag         UNP Q0           A         0         HIS         -         expression tag         UNP Q0           A         25         ILE         MET         conflict         UNP Q0           B         -19         MET         -         initiating methionine         UNP Q0	A	-8	SER	-	expression tag	UNP Q05871
A         -5         VAL         -         expression tag         UNP Q0           A         -4         PRO         -         expression tag         UNP Q0           A         -3         ARG         -         expression tag         UNP Q0           A         -2         GLY         -         expression tag         UNP Q0           A         -1         SER         -         expression tag         UNP Q0           A         0         HIS         -         expression tag         UNP Q0           A         25         ILE         MET         conflict         UNP Q0           B         -19         MET         -         initiating methionine         UNP Q0	A	-7	GLY	-	expression tag	UNP Q05871
A         -4         PRO         -         expression tag         UNP Q0           A         -3         ARG         -         expression tag         UNP Q0           A         -2         GLY         -         expression tag         UNP Q0           A         -1         SER         -         expression tag         UNP Q0           A         0         HIS         -         expression tag         UNP Q0           A         25         ILE         MET         conflict         UNP Q0           B         -19         MET         -         initiating methionine         UNP Q0	A	-6	LEU	-	expression tag	UNP Q05871
A         -3         ARG         -         expression tag         UNP Q0           A         -2         GLY         -         expression tag         UNP Q0           A         -1         SER         -         expression tag         UNP Q0           A         0         HIS         -         expression tag         UNP Q0           A         25         ILE         MET         conflict         UNP Q0           B         -19         MET         -         initiating methionine         UNP Q0	A	-5	VAL	-	expression tag	UNP Q05871
A         -2         GLY         -         expression tag         UNP Q0           A         -1         SER         -         expression tag         UNP Q0           A         0         HIS         -         expression tag         UNP Q0           A         25         ILE         MET         conflict         UNP Q0           B         -19         MET         -         initiating methionine         UNP Q0	A	-4	PRO	-	expression tag	UNP Q05871
A -1 SER - expression tag UNP Q0 A 0 HIS - expression tag UNP Q0 A 25 ILE MET conflict UNP Q0 B -19 MET - initiating methionine UNP Q0	A	-3	ARG	-	expression tag	UNP Q05871
A 0 HIS - expression tag UNP Q0 A 25 ILE MET conflict UNP Q0 B -19 MET - initiating methionine UNP Q0	A	-2	GLY	-	expression tag	UNP Q05871
A 25 ILE MET conflict UNP Q0 B -19 MET - initiating methionine UNP Q0	A	-1	SER	-	expression tag	UNP Q05871
B -19 MET - initiating methionine UNP Q0	A	0	HIS	-	expression tag	UNP Q05871
<u> </u>	A	25	ILE	MET	conflict	UNP Q05871
	В	-19	MET	-	initiating methionine	UNP Q05871
B -18 GLY - expression tag UNP Q0	В	-18	GLY	-	expression tag	UNP Q05871
B -17 SER - expression tag UNP Q0	В	-17	SER	-	expression tag	UNP Q05871
B -16 SER - expression tag UNP Q0	В	-16	SER	-	expression tag	UNP Q05871

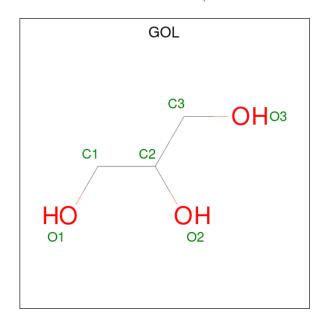
Continued on next page...



Continued from previous page...

Chain	Residue	Modelled	Actual Comment		Reference
В	-15	HIS	-	expression tag	UNP Q05871
В	-14	HIS	-	expression tag	UNP Q05871
В	-13	HIS	-	expression tag	UNP Q05871
В	-12	HIS	-	expression tag	UNP Q05871
В	-11	HIS	-	expression tag	UNP Q05871
В	-10	HIS	-	expression tag	UNP Q05871
В	-9	SER	-	expression tag	UNP Q05871
В	-8	SER	-	expression tag	UNP Q05871
В	-7	GLY	-	expression tag	UNP Q05871
В	-6	LEU	-	expression tag	UNP Q05871
В	-5	VAL	-	expression tag	UNP Q05871
В	-4	PRO	-	expression tag	UNP Q05871
В	-3	ARG	-	expression tag	UNP Q05871
В	-2	GLY	-	expression tag	UNP Q05871
В	-1	SER	-	expression tag	UNP Q05871
В	0	HIS	-	expression tag	UNP Q05871
В	25	ILE	MET	conflict	UNP Q05871

 $\bullet$  Molecule 2 is GLYCEROL (three-letter code: GOL) (formula:  $\mathrm{C_3H_8O_3}).$ 



Mol	Chain	Residues	Atoms	ZeroOcc	AltConf
2	A	1	Total C O 6 3 3	0	0

• Molecule 3 is water.



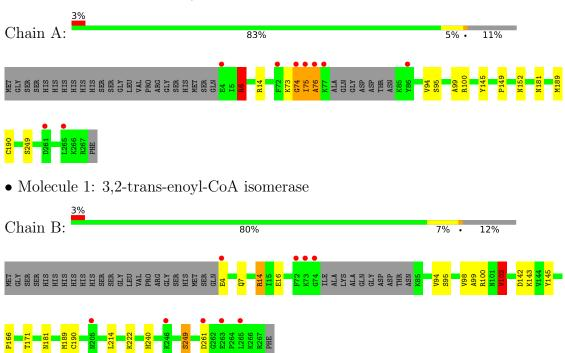
$\mathbf{Mol}$	Chain	Residues	Atoms	ZeroOcc	AltConf
3	A	164	Total O 164 164	0	0
3	В	141	Total O 141 141	0	0



# 3 Residue-property plots (i)

These plots are drawn for all protein, RNA, DNA and oligosaccharide chains in the entry. The first graphic for a chain summarises the proportions of the various outlier classes displayed in the second graphic. The second graphic shows the sequence view annotated by issues in geometry and electron density. Residues are color-coded according to the number of geometric quality criteria for which they contain at least one outlier: green = 0, yellow = 1, orange = 2 and red = 3 or more. A red dot above a residue indicates a poor fit to the electron density (RSRZ > 2). Stretches of 2 or more consecutive residues without any outlier are shown as a green connector. Residues present in the sample, but not in the model, are shown in grey.

• Molecule 1: 3,2-trans-enoyl-CoA isomerase





# 4 Data and refinement statistics (i)

Property	Value	Source
Space group	P 3 2 1	Depositor
Cell constants	118.12Å 118.12Å 87.42Å	Domositon
a, b, c, $\alpha$ , $\beta$ , $\gamma$	$90.00^{\circ}$ $90.00^{\circ}$ $120.00^{\circ}$	Depositor
Resolution (Å)	48.94 - 1.81	Depositor
Resolution (A)	48.94 - 1.81	EDS
% Data completeness	99.6 (48.94-1.81)	Depositor
(in resolution range)	99.6 (48.94-1.81)	EDS
$R_{merge}$	0.07	Depositor
$R_{sym}$	(Not available)	Depositor
$< I/\sigma(I) > 1$	1.39 (at 1.81Å)	Xtriage
Refinement program	REFMAC 5.8.0049	Depositor
D.D.	0.159 , 0.188	Depositor
$R, R_{free}$	0.172 , $0.197$	DCC
$R_{free}$ test set	3239 reflections $(5.05%)$	wwPDB-VP
Wilson B-factor (Å <sup>2</sup> )	29.3	Xtriage
Anisotropy	0.098	Xtriage
Bulk solvent $k_{sol}(e/Å^3)$ , $B_{sol}(Å^2)$	$0.35 \; ,  39.5$	EDS
L-test for twinning <sup>2</sup>	$< L >=0.49, < L^2>=0.32$	Xtriage
Estimated twinning fraction	0.027 for -h,-k,l	Xtriage
$F_o, F_c$ correlation	0.97	EDS
Total number of atoms	4478	wwPDB-VP
Average B, all atoms (Å <sup>2</sup> )	36.0	wwPDB-VP

Xtriage's analysis on translational NCS is as follows: The largest off-origin peak in the Patterson function is 4.44% of the height of the origin peak. No significant pseudotranslation is detected.

<sup>&</sup>lt;sup>2</sup>Theoretical values of <|L|>,  $<L^2>$  for acentric reflections are 0.5, 0.333 respectively for untwinned datasets, and 0.375, 0.2 for perfectly twinned datasets.



<sup>&</sup>lt;sup>1</sup>Intensities estimated from amplitudes.

# 5 Model quality (i)

### 5.1 Standard geometry (i)

Bond lengths and bond angles in the following residue types are not validated in this section: CME, GOL

The Z score for a bond length (or angle) is the number of standard deviations the observed value is removed from the expected value. A bond length (or angle) with |Z| > 5 is considered an outlier worth inspection. RMSZ is the root-mean-square of all Z scores of the bond lengths (or angles).

Mol Chain		Bond	lengths	Bond angles		
IVIOI	Chain	RMSZ	# Z  > 5	RMSZ	# Z  > 5	
1	A	0.68	0/2123	0.74	6/2866 (0.2%)	
1	В	0.64	0/2110	0.74	3/2848 (0.1%)	
All	All	0.66	0/4233	0.74	9/5714 (0.2%)	

There are no bond length outliers.

The worst 5 of 9 bond angle outliers are listed below:

Mol	Chain	Res	Type	Atoms	$\mathbf{Z}$	$Observed(^o)$	$Ideal(^{o})$
1	В	102	VAL	CB-CA-C	-8.44	95.36	111.40
1	A	14	ARG	NE-CZ-NH1	7.52	124.06	120.30
1	A	6[A]	ARG	NE-CZ-NH2	-6.39	117.10	120.30
1	A	6[B]	ARG	NE-CZ-NH2	-6.39	117.10	120.30
1	A	6[A]	ARG	NE-CZ-NH1	5.87	123.23	120.30

There are no chirality outliers.

There are no planarity outliers.

### 5.2 Too-close contacts (i)

In the following table, the Non-H and H(model) columns list the number of non-hydrogen atoms and hydrogen atoms in the chain respectively. The H(added) column lists the number of hydrogen atoms added and optimized by MolProbity. The Clashes column lists the number of clashes within the asymmetric unit, whereas Symm-Clashes lists symmetry-related clashes.

Mol	Chain	Non-H	H(model)	H(added)	Clashes	Symm-Clashes
1	A	2090	0	2082	13	0
1	В	2077	0	2063	12	0
2	A	6	0	8	0	0
3	A	164	0	0	0	0

Continued on next page...



Continued from previous page...

Mol	Chain	Non-H	H(model)	H(added)	Clashes	Symm-Clashes
3	В	141	0	0	2	1
All	All	4478	0	4153	21	1

The all-atom clashscore is defined as the number of clashes found per 1000 atoms (including hydrogen atoms). The all-atom clashscore for this structure is 3.

The worst 5 of 21 close contacts within the same asymmetric unit are listed below, sorted by their clash magnitude.

Atom-1	Atom-2	$egin{aligned} &  ext{Interatomic} \ &  ext{distance} \ &  ext{(Å)} \end{aligned}$	Clash overlap (Å)
1:B:14[B]:ARG:NH1	1:B:16:GLU:OE1	1.82	1.12
1:A:6[B]:ARG:HG2	1:A:6[B]:ARG:HH11	1.30	0.95
1:A:6[B]:ARG:HG2	1:A:6[B]:ARG:NH1	1.99	0.77
1:A:99:ALA:HB2	1:B:99:ALA:HB2	1.69	0.73
1:B:166:PRO:HB3	1:B:171[B]:THR:HG22	1.85	0.59

All (1) symmetry-related close contacts are listed below. The label for Atom-2 includes the symmetry operator and encoded unit-cell translations to be applied.

Atom-1	Atom-2	$\begin{array}{c} {\rm Interatomic} \\ {\rm distance} \ ({\rm \AA}) \end{array}$	$egin{aligned}  ext{Clash} \  ext{overlap } ( ext{Å}) \end{aligned}$
3:B:426:HOH:O	3:B:426:HOH:O[6_7612]	0.86	1.34

### 5.3 Torsion angles (i)

#### 5.3.1 Protein backbone (i)

In the following table, the Percentiles column shows the percent Ramachandran outliers of the chain as a percentile score with respect to all X-ray entries followed by that with respect to entries of similar resolution.

The Analysed column shows the number of residues for which the backbone conformation was analysed, and the total number of residues.

Mol	Chain	Analysed	Favoured	Allowed	Outliers	Perce	ntiles
1	A	257/288 (89%)	246 (96%)	8 (3%)	3 (1%)	13	3
1	В	255/288~(88%)	249 (98%)	6 (2%)	0	100	100
All	All	512/576 (89%)	495 (97%)	14 (3%)	3 (1%)	25	12

All (3) Ramachandran outliers are listed below:



Mol	Chain	Res	Type
1	A	75	ILE
1	A	74	GLY
1	A	76	ALA

#### 5.3.2 Protein sidechains (i)

In the following table, the Percentiles column shows the percent sidechain outliers of the chain as a percentile score with respect to all X-ray entries followed by that with respect to entries of similar resolution.

The Analysed column shows the number of residues for which the sidechain conformation was analysed, and the total number of residues.

Mol	Chain	Analysed	Rotameric	Outliers	Percentiles		
1	A	229/250 (92%)	225 (98%)	4 (2%)	60 50		
1	В	228/250 (91%)	218 (96%)	10 (4%)	28 13		
All	All	457/500 (91%)	443 (97%)	14 (3%)	42 25		

5 of 14 residues with a non-rotameric sidechain are listed below:

Mol	Chain	Res	Type
1	В	100	ARG
1	В	102	VAL
1	В	261	ASP
1	В	222	LYS
1	В	249	SER

Sometimes sidechains can be flipped to improve hydrogen bonding and reduce clashes. All (1) such sidechains are listed below:

Mol	Chain	$\operatorname{Res}$	Type
1	В	240	HIS

#### 5.3.3 RNA (i)

There are no RNA molecules in this entry.

### 5.4 Non-standard residues in protein, DNA, RNA chains (i)

2 non-standard protein/DNA/RNA residues are modelled in this entry.

In the following table, the Counts columns list the number of bonds (or angles) for which Mogul



statistics could be retrieved, the number of bonds (or angles) that are observed in the model and the number of bonds (or angles) that are defined in the Chemical Component Dictionary. The Link column lists molecule types, if any, to which the group is linked. The Z score for a bond length (or angle) is the number of standard deviations the observed value is removed from the expected value. A bond length (or angle) with |Z| > 2 is considered an outlier worth inspection. RMSZ is the root-mean-square of all Z scores of the bond lengths (or angles).

Mol Type	Chain	Res	Link	Bond lengths			Bond angles			
MIOI	туре	Chain	nes	Lilik	Counts	RMSZ	# Z  > 2	Counts	RMSZ	# Z  > 2
1	CME	В	190	1	8,9,10	0.85	0	5,9,11	2.28	2 (40%)
1	CME	A	190	1	8,9,10	0.82	0	5,9,11	2.26	2 (40%)

In the following table, the Chirals column lists the number of chiral outliers, the number of chiral centers analysed, the number of these observed in the model and the number defined in the Chemical Component Dictionary. Similar counts are reported in the Torsion and Rings columns. '-' means no outliers of that kind were identified.

Mol	Type	Chain	Res	Link	Chirals	Torsions	Rings
1	CME	В	190	1	-	3/5/8/10	-
1	CME	A	190	1	-	3/5/8/10	-

There are no bond length outliers.

All (4) bond angle outliers are listed below:

Mol	Chain	Res	Type	Atoms	Z	$Observed(^o)$	$\operatorname{Ideal}({}^{o})$
1	В	190	CME	CB-SG-SD	-4.15	93.07	103.82
1	A	190	CME	CB-SG-SD	-4.05	93.33	103.82
1	A	190	CME	CA-CB-SG	-2.59	103.50	114.55
1	В	190	CME	CA-CB-SG	-2.46	104.06	114.55

There are no chirality outliers.

5 of 6 torsion outliers are listed below:

Mol	Chain	Res	Type	Atoms
1	A	190	CME	CE-SD-SG-CB
1	A	190	CME	SD-CE-CZ-OH
1	В	190	CME	CE-SD-SG-CB
1	В	190	CME	SD-CE-CZ-OH
1	A	190	CME	CZ-CE-SD-SG

There are no ring outliers.

No monomer is involved in short contacts.



#### 5.5 Carbohydrates (i)

There are no monosaccharides in this entry.

#### 5.6 Ligand geometry (i)

1 ligand is modelled in this entry.

In the following table, the Counts columns list the number of bonds (or angles) for which Mogul statistics could be retrieved, the number of bonds (or angles) that are observed in the model and the number of bonds (or angles) that are defined in the Chemical Component Dictionary. The Link column lists molecule types, if any, to which the group is linked. The Z score for a bond length (or angle) is the number of standard deviations the observed value is removed from the expected value. A bond length (or angle) with |Z| > 2 is considered an outlier worth inspection. RMSZ is the root-mean-square of all Z scores of the bond lengths (or angles).

Mol	Mol Type Chain Res		Link	В	ond leng	$_{ m gths}$	Bond angles			
WIOI	Type	Chain	rtes	Lilik	Counts	RMSZ	# Z  > 2	Counts	RMSZ	# Z >2
2	GOL	A	301	-	5,5,5	0.51	0	5,5,5	0.51	0

In the following table, the Chirals column lists the number of chiral outliers, the number of chiral centers analysed, the number of these observed in the model and the number defined in the Chemical Component Dictionary. Similar counts are reported in the Torsion and Rings columns. '-' means no outliers of that kind were identified.

Mol	Type	Chain	Res	Link	Chirals	Torsions	Rings
2	GOL	A	301	-	-	4/4/4/4	-

There are no bond length outliers.

There are no bond angle outliers.

There are no chirality outliers.

All (4) torsion outliers are listed below:

Mol	Chain	Res	Type	Atoms
2	A	301	GOL	O1-C1-C2-O2
2	A	301	GOL	O2-C2-C3-O3
2	A	301	GOL	O1-C1-C2-C3
2	A	301	GOL	C1-C2-C3-O3

There are no ring outliers.

No monomer is involved in short contacts.



# 5.7 Other polymers (i)

There are no such residues in this entry.

# 5.8 Polymer linkage issues (i)

There are no chain breaks in this entry.



### 6 Fit of model and data (i)

#### 6.1 Protein, DNA and RNA chains (i)

In the following table, the column labelled '#RSRZ>2' contains the number (and percentage) of RSRZ outliers, followed by percent RSRZ outliers for the chain as percentile scores relative to all X-ray entries and entries of similar resolution. The OWAB column contains the minimum, median,  $95^{th}$  percentile and maximum values of the occupancy-weighted average B-factor per residue. The column labelled 'Q< 0.9' lists the number of (and percentage) of residues with an average occupancy less than 0.9.

Mol	Chain	Analysed	<RSRZ $>$	# RSRZ > 2		$\mathbf{OWAB}(\mathrm{\AA}^2)$	Q<0.9
1	A	$256/288 \ (88\%)$	-0.23	9 (3%) 44 38	<u></u>	20, 28, 56, 124	0
1	В	253/288~(87%)	-0.17	9 (3%) 42 37		21, 32, 63, 103	2 (0%)
All	All	509/576 (88%)	-0.20	18 (3%) 44 3	8	20, 30, 58, 124	2 (0%)

The worst 5 of 18 RSRZ outliers are listed below:

Mol	Chain	Res	Type	RSRZ
1	A	76	ALA	9.5
1	В	72	PHE	8.8
1	A	75	ILE	6.8
1	A	72	PHE	5.4
1	A	77	LYS	5.0

### 6.2 Non-standard residues in protein, DNA, RNA chains (i)

In the following table, the Atoms column lists the number of modelled atoms in the group and the number defined in the chemical component dictionary. The B-factors column lists the minimum, median,  $95^{th}$  percentile and maximum values of B factors of atoms in the group. The column labelled 'Q< 0.9' lists the number of atoms with occupancy less than 0.9.

Mol	Type	Chain	Res	Atoms	RSCC	RSR	$\mathbf{B} ext{-}\mathbf{factors}(\mathbf{\mathring{A}}^2)$	Q<0.9
1	CME	A	190	10/11	0.82	0.15	31,47,76,80	0
1	CME	В	190	10/11	0.85	0.14	41,56,83,84	0

### 6.3 Carbohydrates (i)

There are no monosaccharides in this entry.



### 6.4 Ligands (i)

In the following table, the Atoms column lists the number of modelled atoms in the group and the number defined in the chemical component dictionary. The B-factors column lists the minimum, median,  $95^{th}$  percentile and maximum values of B factors of atoms in the group. The column labelled 'Q< 0.9' lists the number of atoms with occupancy less than 0.9.

Mol	Type	Chain	Res	Atoms	RSCC	RSR	$\mathbf{B} ext{-}\mathbf{factors}(\mathbf{\mathring{A}}^2)$	Q<0.9
2	GOL	A	301	6/6	0.85	0.17	45,61,64,74	0

#### 6.5 Other polymers (i)

There are no such residues in this entry.

