

# wwPDB X-ray Structure Validation Summary Report (i)

Dec 17, 2023 – 09:42 pm GMT

PDB ID	:	3ZPL
Title	:	Crystal structure of Sco3205, a MarR family transcriptional regulator from
		Streptomyces coelicolor, in complex with DNA
Authors	:	Stevenson, C.E.M.; Assaad, A.; Lawson, D.M.
Deposited on	:	2013-02-28
Resolution	:	2.80  Å(reported)

This is a wwPDB X-ray Structure Validation Summary Report for a publicly released PDB entry.

We welcome your comments at validation@mail.wwpdb.org A user guide is available at https://www.wwpdb.org/validation/2017/XrayValidationReportHelp with specific help available everywhere you see the (i) symbol.

The types of validation reports are described at http://www.wwpdb.org/validation/2017/FAQs#types.

The following versions of software and data (see references (1)) were used in the production of this report:

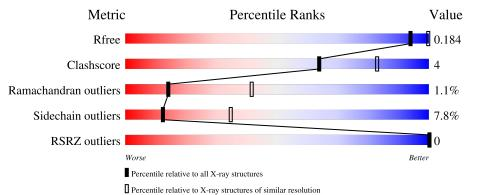
MolProbity	:	4.02b-467
Mogul	:	1.8.4, CSD as $541$ be (2020)
Xtriage (Phenix)	:	1.13
$\mathrm{EDS}$	:	2.36
Percentile statistics	:	20191225.v01 (using entries in the PDB archive December 25th 2019)
Refmac	:	5.8.0158
CCP4	:	7.0.044 (Gargrove)
Ideal geometry (proteins)	:	Engh & Huber (2001)
Ideal geometry (DNA, RNA)	:	Parkinson et al. (1996)
Validation Pipeline (wwPDB-VP)	:	2.36

# 1 Overall quality at a glance (i)

The following experimental techniques were used to determine the structure:  $X\text{-}RAY \, DIFFRACTION$ 

The reported resolution of this entry is 2.80 Å.

Percentile scores (ranging between 0-100) for global validation metrics of the entry are shown in the following graphic. The table shows the number of entries on which the scores are based.



Metric	$\begin{array}{c} \textbf{Whole archive} \\ \textbf{(\#Entries)} \end{array}$	${f Similar\ resolution}\ (\#{ m Entries,\ resolution\ range}({ m \AA}))$
$R_{free}$	130704	3140 (2.80-2.80)
Clashscore	141614	3569(2.80-2.80)
Ramachandran outliers	138981	3498 (2.80-2.80)
Sidechain outliers	138945	3500 (2.80-2.80)
RSRZ outliers	127900	3078 (2.80-2.80)

The table below summarises the geometric issues observed across the polymeric chains and their fit to the electron density. The red, orange, yellow and green segments of the lower bar indicate the fraction of residues that contain outliers for >=3, 2, 1 and 0 types of geometric quality criteria respectively. A grey segment represents the fraction of residues that are not modelled. The numeric value for each fraction is indicated below the corresponding segment, with a dot representing fractions <=5% The upper red bar (where present) indicates the fraction of residues that have poor fit to the electron density. The numeric value is given above the bar.

Mol	Chain	Length	Quality of chain						
1	А	177	75%	12%	•	10%			
1	В	177	73%	15%		10%			
1	Е	177	75%	13%		10%			
1	F	177	71%	L4%	•	13%			
2	С	22	86%	7		14%			



Continued from previous page...

Mol	Chain		Quality of chain		
2	D	22	95%		5%
2	G	22	95%		5%
2	Н	22	86%	9%	5%



# 2 Entry composition (i)

There are 4 unique types of molecules in this entry. The entry contains 6759 atoms, of which 0 are hydrogens and 0 are deuteriums.

In the tables below, the ZeroOcc column contains the number of atoms modelled with zero occupancy, the AltConf column contains the number of residues with at least one atom in alternate conformation and the Trace column contains the number of residues modelled with at most 2 atoms.

• Molecule 1 is a protein called PUTATIVE MARR-FAMILY TRANSCRIPTIONAL RE-PRESSOR.

Mol	Chain	Residues	Atoms					ZeroOcc	AltConf	Trace
1	А	159	Total	С	Ν	0	S	0	0	0
	Л	109	1237	783	232	218	4	0	0	0
1	В	159	Total	С	Ν	Ο	S	0	0	0
	D	109	1235	780	233	218	4	0	0	0
1	Е	160	Total	С	Ν	0	S	0	0	0
	Ľ	100	1249	789	234	222	4	0	0	0
1	F	154	Total	С	Ν	0	S	0	0	0
	Г	104	1212	763	229	216	4	0	0	0

There are 56 discrepancies between the modelled and reference sequences:

Chain	Residue	Modelled	Actual	Comment	Reference
А	-13	MET	-	expression tag	UNP Q9KYU1
А	-12	HIS	-	expression tag	UNP Q9KYU1
А	-11	HIS	-	expression tag	UNP Q9KYU1
A	-10	HIS	-	expression tag	UNP Q9KYU1
А	-9	HIS	-	expression tag	UNP Q9KYU1
А	-8	HIS	-	expression tag	UNP Q9KYU1
A	-7	HIS	-	expression tag	UNP Q9KYU1
А	-6	GLU	-	expression tag	UNP Q9KYU1
A	-5	ASN	-	expression tag	UNP Q9KYU1
А	-4	LEU	-	expression tag	UNP Q9KYU1
А	-3	TYR	-	expression tag	UNP Q9KYU1
А	-2	PHE	-	expression tag	UNP Q9KYU1
А	-1	GLN	-	expression tag	UNP Q9KYU1
A	0	GLY	-	expression tag	UNP Q9KYU1
В	-13	MET	-	expression tag	UNP Q9KYU1
В	-12	HIS	-	expression tag	UNP Q9KYU1
В	-11	HIS	-	expression tag	UNP Q9KYU1
В	-10	HIS	-	expression tag	UNP Q9KYU1
В	-9	HIS	-	expression tag	UNP Q9KYU1
В	-8	HIS	-	expression tag	UNP Q9KYU1



$ \begin{array}{c ccccccccccccccccccccccccccccccccccc$		-	vious page		a ·	DC
$ \begin{array}{c ccccccccccccccccccccccccccccccccccc$	Chain	Residue	Modelled	Actual	Comment	Reference
$ \begin{array}{c c c c c c c c c c c c c c c c c c c $				-		•
$ \begin{array}{c c c c c c c c c c c c c c c c c c c $				-		•
$ \begin{array}{c ccccccccccccccccccccccccccccccccccc$	B	-5	ASN	-	expression tag	UNP Q9KYU1
$ \begin{array}{c c c c c c c c c c c c c c c c c c c $				-	expression tag	UNP Q9KYU1
$ \begin{array}{c c c c c c c c c c c c c c c c c c c $	В	-3	TYR	-	expression tag	•
$ \begin{array}{c c c c c c c c c c c c c c c c c c c $	В	-2	PHE	-	expression tag	UNP Q9KYU1
$ \begin{array}{c c c c c c c c c c c c c c c c c c c $	В	-1		-	expression tag	UNP Q9KYU1
E-12HIS-expression tagUNP Q9KYU1E-11HIS-expression tagUNP Q9KYU1E-10HIS-expression tagUNP Q9KYU1E-9HIS-expression tagUNP Q9KYU1E-8HIS-expression tagUNP Q9KYU1E-7HIS-expression tagUNP Q9KYU1E-6GLU-expression tagUNP Q9KYU1E-5ASN-expression tagUNP Q9KYU1E-4LEU-expression tagUNP Q9KYU1E-3TYR-expression tagUNP Q9KYU1E-2PHE-expression tagUNP Q9KYU1E-1GLN-expression tagUNP Q9KYU1F-13MET-expression tagUNP Q9KYU1F-12HIS-expression tagUNP Q9KYU1F-10HIS-expression tagUNP Q9KYU1F-9HIS-expression tagUNP Q9KYU1F-6GLU-expression tagUNP Q9KYU1F-7HIS-expression tagUNP Q9KYU1F-3TYR-expression tagUNP Q9KYU1F-4LEU-expression tagUNP Q9KYU1F-3TYR-expression tagUNP Q9KYU1F-3TYR-expres	В	0	GLY	-	expression tag	UNP Q9KYU1
E-11HIS-expression tagUNP Q9KYU1E-10HIS-expression tagUNP Q9KYU1E-9HIS-expression tagUNP Q9KYU1E-8HIS-expression tagUNP Q9KYU1E-7HIS-expression tagUNP Q9KYU1E-6GLU-expression tagUNP Q9KYU1E-5ASN-expression tagUNP Q9KYU1E-4LEU-expression tagUNP Q9KYU1E-3TYR-expression tagUNP Q9KYU1E-1GLN-expression tagUNP Q9KYU1E-1GLN-expression tagUNP Q9KYU1F-13MET-expression tagUNP Q9KYU1F-12HIS-expression tagUNP Q9KYU1F-10HIS-expression tagUNP Q9KYU1F-6GLU-expression tagUNP Q9KYU1F-6GLU-expression tagUNP Q9KYU1F-6GLU-expression tagUNP Q9KYU1F-7HIS-expression tagUNP Q9KYU1F-3TYR-expression tagUNP Q9KYU1F-3HIS-expression tagUNP Q9KYU1F-1GLN-expression tagUNP Q9KYU1F-1HIS-express	Е	-13	MET	-	expression tag	UNP Q9KYU1
E-10HIS-expression tagUNP Q9KYU1E-9HIS-expression tagUNP Q9KYU1E-8HIS-expression tagUNP Q9KYU1E-7HIS-expression tagUNP Q9KYU1E-6GLU-expression tagUNP Q9KYU1E-5ASN-expression tagUNP Q9KYU1E-4LEU-expression tagUNP Q9KYU1E-3TYR-expression tagUNP Q9KYU1E-2PHE-expression tagUNP Q9KYU1E-1GLN-expression tagUNP Q9KYU1E0GLY-expression tagUNP Q9KYU1F-13MET-expression tagUNP Q9KYU1F-11HIS-expression tagUNP Q9KYU1F-10HIS-expression tagUNP Q9KYU1F-6GLU-expression tagUNP Q9KYU1F-7HIS-expression tagUNP Q9KYU1F-6GLU-expression tagUNP Q9KYU1F-7HIS-expression tagUNP Q9KYU1F-7HIS-expression tagUNP Q9KYU1F-7HIS-expression tagUNP Q9KYU1F-7HIS-expression tagUNP Q9KYU1F-6GLU-expressio	Е	-12	HIS	-	expression tag	UNP Q9KYU1
E-9HIS-expression tagUNP Q9KYU1E-8HIS-expression tagUNP Q9KYU1E-7HIS-expression tagUNP Q9KYU1E-6GLU-expression tagUNP Q9KYU1E-5ASN-expression tagUNP Q9KYU1E-4LEU-expression tagUNP Q9KYU1E-3TYR-expression tagUNP Q9KYU1E-2PHE-expression tagUNP Q9KYU1E-1GLN-expression tagUNP Q9KYU1E-1GLN-expression tagUNP Q9KYU1F-13MET-expression tagUNP Q9KYU1F-12HIS-expression tagUNP Q9KYU1F-10HIS-expression tagUNP Q9KYU1F-9HIS-expression tagUNP Q9KYU1F-7HIS-expression tagUNP Q9KYU1F-6GLU-expression tagUNP Q9KYU1F-6GLU-expression tagUNP Q9KYU1F-3TYR-expression tagUNP Q9KYU1F-3TYR-expression tagUNP Q9KYU1F-1GLN-expression tagUNP Q9KYU1F-1GLN-expression tagUNP Q9KYU1F-1GLN-expressio	Е	-11	HIS	-	expression tag	UNP Q9KYU1
E-8HIS-expression tagUNP Q9KYU1E-7HIS-expression tagUNP Q9KYU1E-6GLU-expression tagUNP Q9KYU1E-5ASN-expression tagUNP Q9KYU1E-4LEU-expression tagUNP Q9KYU1E-3TYR-expression tagUNP Q9KYU1E-3TYR-expression tagUNP Q9KYU1E-1GLN-expression tagUNP Q9KYU1E0GLY-expression tagUNP Q9KYU1F-13MET-expression tagUNP Q9KYU1F-12HIS-expression tagUNP Q9KYU1F-10HIS-expression tagUNP Q9KYU1F-6GLU-expression tagUNP Q9KYU1F-7HIS-expression tagUNP Q9KYU1F-6GLU-expression tagUNP Q9KYU1F-6GLU-expression tagUNP Q9KYU1F-6GLU-expression tagUNP Q9KYU1F-3TYR-expression tagUNP Q9KYU1F-3TYR-expression tagUNP Q9KYU1F-3TYR-expression tagUNP Q9KYU1F-1GLN-expression tagUNP Q9KYU1F-1GLN-expression	Е	-10	HIS	-	expression tag	UNP Q9KYU1
E-7HIS-expression tagUNP Q9KYU1E-6GLU-expression tagUNP Q9KYU1E-5ASN-expression tagUNP Q9KYU1E-4LEU-expression tagUNP Q9KYU1E-3TYR-expression tagUNP Q9KYU1E-3TYR-expression tagUNP Q9KYU1E-2PHE-expression tagUNP Q9KYU1E0GLY-expression tagUNP Q9KYU1F-13MET-expression tagUNP Q9KYU1F-12HIS-expression tagUNP Q9KYU1F-10HIS-expression tagUNP Q9KYU1F-9HIS-expression tagUNP Q9KYU1F-6GLU-expression tagUNP Q9KYU1F-7HIS-expression tagUNP Q9KYU1F-7HIS-expression tagUNP Q9KYU1F-7HIS-expression tagUNP Q9KYU1F-6GLU-expression tagUNP Q9KYU1F-3TYR-expression tagUNP Q9KYU1F-3TYR-expression tagUNP Q9KYU1F-3TYR-expression tagUNP Q9KYU1F-1GLN-expression tagUNP Q9KYU1F-1GLN-expression	Е	-9	HIS	_	expression tag	UNP Q9KYU1
E-6GLU-expression tagUNP Q9KYU1E-5ASN-expression tagUNP Q9KYU1E-4LEU-expression tagUNP Q9KYU1E-3TYR-expression tagUNP Q9KYU1E-2PHE-expression tagUNP Q9KYU1E-1GLN-expression tagUNP Q9KYU1E0GLY-expression tagUNP Q9KYU1F-13MET-expression tagUNP Q9KYU1F-11HIS-expression tagUNP Q9KYU1F-10HIS-expression tagUNP Q9KYU1F-9HIS-expression tagUNP Q9KYU1F-6GLU-expression tagUNP Q9KYU1F-7HIS-expression tagUNP Q9KYU1F-6GLU-expression tagUNP Q9KYU1F-7HIS-expression tagUNP Q9KYU1F-6GLU-expression tagUNP Q9KYU1F-7HIS-expression tagUNP Q9KYU1F-6GLU-expression tagUNP Q9KYU1F-7HIS-expression tagUNP Q9KYU1F-2PHE-expression tagUNP Q9KYU1F-3TYR-expression tagUNP Q9KYU1F-1GLN-expression	Е	-8	HIS	_	expression tag	UNP Q9KYU1
E-5ASN-expression tagUNP Q9KYU1E-4LEU-expression tagUNP Q9KYU1E-3TYR-expression tagUNP Q9KYU1E-2PHE-expression tagUNP Q9KYU1E-1GLN-expression tagUNP Q9KYU1E0GLY-expression tagUNP Q9KYU1F-13MET-expression tagUNP Q9KYU1F-11HIS-expression tagUNP Q9KYU1F-10HIS-expression tagUNP Q9KYU1F-9HIS-expression tagUNP Q9KYU1F-6GLU-expression tagUNP Q9KYU1F-7HIS-expression tagUNP Q9KYU1F-6GLU-expression tagUNP Q9KYU1F-7HIS-expression tagUNP Q9KYU1F-7HIS-expression tagUNP Q9KYU1F-7HIS-expression tagUNP Q9KYU1F-6GLU-expression tagUNP Q9KYU1F-5ASN-expression tagUNP Q9KYU1F-3TYR-expression tagUNP Q9KYU1F-2PHE-expression tagUNP Q9KYU1F-1GLN-expression tagUNP Q9KYU1	Е	-7	HIS	_	expression tag	UNP Q9KYU1
E-4LEU-expression tagUNP Q9KYU1E-3TYR-expression tagUNP Q9KYU1E-2PHE-expression tagUNP Q9KYU1E-1GLN-expression tagUNP Q9KYU1E0GLY-expression tagUNP Q9KYU1F-13MET-expression tagUNP Q9KYU1F-12HIS-expression tagUNP Q9KYU1F-11HIS-expression tagUNP Q9KYU1F-10HIS-expression tagUNP Q9KYU1F-9HIS-expression tagUNP Q9KYU1F-6GLU-expression tagUNP Q9KYU1F-7HIS-expression tagUNP Q9KYU1F-6GLU-expression tagUNP Q9KYU1F-5ASN-expression tagUNP Q9KYU1F-3TYR-expression tagUNP Q9KYU1F-1GLN-expression tagUNP Q9KYU1F-1GLN-expression tagUNP Q9KYU1	Е	-6	GLU	-	expression tag	UNP Q9KYU1
E-3TYR-expression tagUNP Q9KYU1E-2PHE-expression tagUNP Q9KYU1E-1GLN-expression tagUNP Q9KYU1E0GLY-expression tagUNP Q9KYU1F-13MET-expression tagUNP Q9KYU1F-12HIS-expression tagUNP Q9KYU1F-11HIS-expression tagUNP Q9KYU1F-10HIS-expression tagUNP Q9KYU1F-9HIS-expression tagUNP Q9KYU1F-6GLU-expression tagUNP Q9KYU1F-6GLU-expression tagUNP Q9KYU1F-5ASN-expression tagUNP Q9KYU1F-4LEU-expression tagUNP Q9KYU1F-3TYR-expression tagUNP Q9KYU1F-1GLN-expression tagUNP Q9KYU1	Е	-5	ASN	-	expression tag	UNP Q9KYU1
E-2PHE-expression tagUNP Q9KYU1E-1GLN-expression tagUNP Q9KYU1E0GLY-expression tagUNP Q9KYU1F-13MET-expression tagUNP Q9KYU1F-12HIS-expression tagUNP Q9KYU1F-11HIS-expression tagUNP Q9KYU1F-10HIS-expression tagUNP Q9KYU1F-9HIS-expression tagUNP Q9KYU1F-6GLU-expression tagUNP Q9KYU1F-7HIS-expression tagUNP Q9KYU1F-6GLU-expression tagUNP Q9KYU1F-3TYR-expression tagUNP Q9KYU1F-3TYR-expression tagUNP Q9KYU1F-1GLN-expression tagUNP Q9KYU1	Е	-4	LEU	-	expression tag	UNP Q9KYU1
E-1GLN-expression tagUNP Q9KYU1E0GLY-expression tagUNP Q9KYU1F-13MET-expression tagUNP Q9KYU1F-12HIS-expression tagUNP Q9KYU1F-11HIS-expression tagUNP Q9KYU1F-10HIS-expression tagUNP Q9KYU1F-9HIS-expression tagUNP Q9KYU1F-9HIS-expression tagUNP Q9KYU1F-6GLU-expression tagUNP Q9KYU1F-7HIS-expression tagUNP Q9KYU1F-6GLU-expression tagUNP Q9KYU1F-3TYR-expression tagUNP Q9KYU1F-3TYR-expression tagUNP Q9KYU1F-1GLN-expression tagUNP Q9KYU1	Е	-3	TYR	-	expression tag	UNP Q9KYU1
E0GLY-expression tagUNP Q9KYU1F-13MET-expression tagUNP Q9KYU1F-12HIS-expression tagUNP Q9KYU1F-11HIS-expression tagUNP Q9KYU1F-10HIS-expression tagUNP Q9KYU1F-9HIS-expression tagUNP Q9KYU1F-9HIS-expression tagUNP Q9KYU1F-7HIS-expression tagUNP Q9KYU1F-6GLU-expression tagUNP Q9KYU1F-6GLU-expression tagUNP Q9KYU1F-3TYR-expression tagUNP Q9KYU1F-3TYR-expression tagUNP Q9KYU1F-1GLN-expression tagUNP Q9KYU1	Е	-2	PHE	-	expression tag	UNP Q9KYU1
F-13MET-expression tagUNP Q9KYU1F-12HIS-expression tagUNP Q9KYU1F-11HIS-expression tagUNP Q9KYU1F-10HIS-expression tagUNP Q9KYU1F-9HIS-expression tagUNP Q9KYU1F-8HIS-expression tagUNP Q9KYU1F-7HIS-expression tagUNP Q9KYU1F-6GLU-expression tagUNP Q9KYU1F-5ASN-expression tagUNP Q9KYU1F-3TYR-expression tagUNP Q9KYU1F-1GLN-expression tagUNP Q9KYU1	Е	-1	GLN	-	expression tag	UNP Q9KYU1
F-12HIS-expression tagUNP Q9KYU1F-11HIS-expression tagUNP Q9KYU1F-10HIS-expression tagUNP Q9KYU1F-9HIS-expression tagUNP Q9KYU1F-8HIS-expression tagUNP Q9KYU1F-7HIS-expression tagUNP Q9KYU1F-6GLU-expression tagUNP Q9KYU1F-5ASN-expression tagUNP Q9KYU1F-4LEU-expression tagUNP Q9KYU1F-3TYR-expression tagUNP Q9KYU1F-1GLN-expression tagUNP Q9KYU1	Е	0	GLY	-	expression tag	UNP Q9KYU1
F-11HIS-expression tagUNP Q9KYU1F-10HIS-expression tagUNP Q9KYU1F-9HIS-expression tagUNP Q9KYU1F-8HIS-expression tagUNP Q9KYU1F-7HIS-expression tagUNP Q9KYU1F-6GLU-expression tagUNP Q9KYU1F-5ASN-expression tagUNP Q9KYU1F-3TYR-expression tagUNP Q9KYU1F-2PHE-expression tagUNP Q9KYU1F-1GLN-expression tagUNP Q9KYU1	F	-13	MET	-	expression tag	UNP Q9KYU1
F-10HIS-expression tagUNP Q9KYU1F-9HIS-expression tagUNP Q9KYU1F-8HIS-expression tagUNP Q9KYU1F-7HIS-expression tagUNP Q9KYU1F-6GLU-expression tagUNP Q9KYU1F-5ASN-expression tagUNP Q9KYU1F-4LEU-expression tagUNP Q9KYU1F-3TYR-expression tagUNP Q9KYU1F-1GLN-expression tagUNP Q9KYU1	F	-12	HIS	-	expression tag	UNP Q9KYU1
F-9HIS-expression tagUNP Q9KYU1F-8HIS-expression tagUNP Q9KYU1F-7HIS-expression tagUNP Q9KYU1F-6GLU-expression tagUNP Q9KYU1F-5ASN-expression tagUNP Q9KYU1F-4LEU-expression tagUNP Q9KYU1F-3TYR-expression tagUNP Q9KYU1F-1GLN-expression tagUNP Q9KYU1	F	-11	HIS	-	expression tag	UNP Q9KYU1
F-8HIS-expression tagUNP Q9KYU1F-7HIS-expression tagUNP Q9KYU1F-6GLU-expression tagUNP Q9KYU1F-5ASN-expression tagUNP Q9KYU1F-4LEU-expression tagUNP Q9KYU1F-3TYR-expression tagUNP Q9KYU1F-2PHE-expression tagUNP Q9KYU1F-1GLN-expression tagUNP Q9KYU1	F	-10	HIS	-	expression tag	UNP Q9KYU1
F-7HIS-expression tagUNP Q9KYU1F-6GLU-expression tagUNP Q9KYU1F-5ASN-expression tagUNP Q9KYU1F-4LEU-expression tagUNP Q9KYU1F-3TYR-expression tagUNP Q9KYU1F-2PHE-expression tagUNP Q9KYU1F-1GLN-expression tagUNP Q9KYU1	F	-9	HIS	-	expression tag	UNP Q9KYU1
$\begin{array}{c c c c c c c c c c c c c c c c c c c $	F	-8	HIS	-	expression tag	UNP Q9KYU1
$ \begin{array}{c c c c c c c c c c c c c c c c c c c $	F	-7	HIS	-		UNP Q9KYU1
$\begin{array}{c c c c c c c c c c c c c c c c c c c $	F	-6	GLU	-		
F-4LEU-expression tagUNP Q9KYU1F-3TYR-expression tagUNP Q9KYU1F-2PHE-expression tagUNP Q9KYU1F-1GLN-expression tagUNP Q9KYU1	F	-5	ASN	-	expression tag	UNP Q9KYU1
F-3TYR-expression tagUNP Q9KYU1F-2PHE-expression tagUNP Q9KYU1F-1GLN-expression tagUNP Q9KYU1	F	-4	LEU	-		UNP Q9KYU1
F-2PHE-expression tagUNP Q9KYU1F-1GLN-expression tagUNP Q9KYU1	F	-3	TYR	-		-
1 0 <b>v</b>	F	-2		-		
	F	-1	GLN	-	expression tag	UNP Q9KYU1
F U GLY -   expression tag   UNP Q9KYUI	F	0	GLY	-	expression tag	UNP Q9KYU1

Continued from previous page...

• Molecule 2 is a DNA chain called 5'-D(\*AP\*AP\*AP\*GP\*AP\*TP\*TP\*GP\*AP\*GP\*AP\*T P\*CP\*TP \*CP\*AP\*AP\*TP\*CP\*TP\*TP\*DT)-3'.

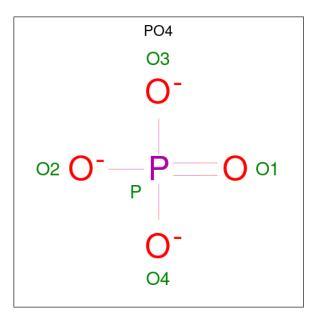
Mol	Chain	Residues		At	oms			ZeroOcc	AltConf	Trace
2	С	22	Total 448	C 217	N 80	O 130	Р 21	0	0	0



Mol	Chain	Residues		Atoms				ZeroOcc	AltConf	Trace
0	Л	22	Total	С	Ν	0	Р	0	0	0
	D		448	217	80	130	21	0		
0	G	22	Total	С	Ν	0	Р	0	0	0
	G		448	217	80	130	21			
0	Ц	22	Total	С	Ν	0	Р	0	0	0
	2 П		448	217	80	130	21	0	0	0

Continued from previous page...

• Molecule 3 is PHOSPHATE ION (three-letter code: PO4) (formula:  $O_4P$ ).



Mol	Chain	Residues	Atoms	ZeroOcc	AltConf
3	А	1	$\begin{array}{ccc} \text{Total} & \text{O} & \text{P} \\ 5 & 4 & 1 \end{array}$	0	0
3	А	1	$\begin{array}{ccc} \text{Total} & \text{O} & \text{P} \\ 5 & 4 & 1 \end{array}$	0	0
3	С	1	$\begin{array}{ccc} \text{Total} & \text{O} & \text{P} \\ 5 & 4 & 1 \end{array}$	0	0
3	D	1	$\begin{array}{ccc} \text{Total} & \text{O} & \text{P} \\ 5 & 4 & 1 \end{array}$	0	0

• Molecule 4 is water.

Mol	Chain	Residues	Atoms	ZeroOcc	AltConf
4	А	3	Total O 3 3	0	0
4	В	1	Total O 1 1	0	0



Continued from previous page...

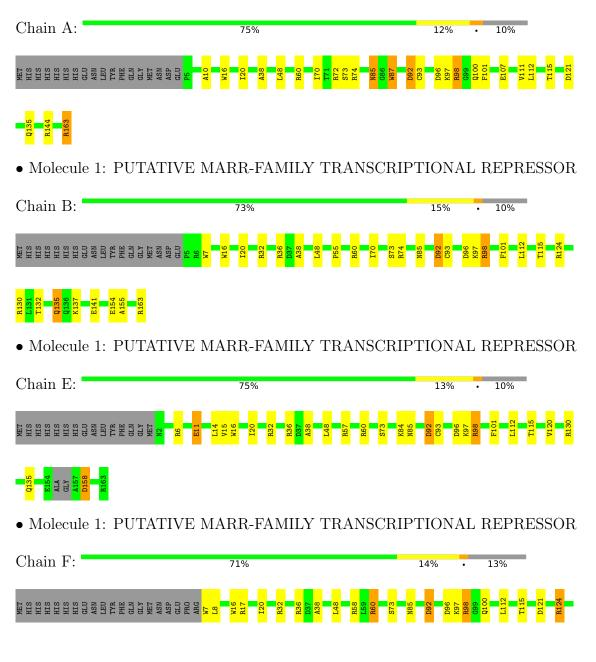
Mol	Chain	Residues	Atoms	ZeroOcc	AltConf
4	С	2	Total O 2 2	0	0
4	D	2	Total O 2 2	0	0
4	Е	4	Total O 4 4	0	0
4	F	2	Total O 2 2	0	0



# 3 Residue-property plots (i)

These plots are drawn for all protein, RNA, DNA and oligosaccharide chains in the entry. The first graphic for a chain summarises the proportions of the various outlier classes displayed in the second graphic. The second graphic shows the sequence view annotated by issues in geometry and electron density. Residues are color-coded according to the number of geometric quality criteria for which they contain at least one outlier: green = 0, yellow = 1, orange = 2 and red = 3 or more. A red dot above a residue indicates a poor fit to the electron density (RSRZ > 2). Stretches of 2 or more consecutive residues without any outlier are shown as a green connector. Residues present in the sample, but not in the model, are shown in grey.

• Molecule 1: PUTATIVE MARR-FAMILY TRANSCRIPTIONAL REPRESSOR







• Molecule 2: 5'-D(\*AP\*AP\*AP\*GP\*AP\*TP\*TP\*GP\*AP\*GP\*AP\*TP\*CP\*TP \*CP\*AP\*AP\* TP\*CP\*TP\*TP\*DT)-3'

Chain C:	86%	14%



• Molecule 2: 5'-D(\*AP\*AP\*AP\*GP\*AP\*TP\*TP\*GP\*AP\*GP\*AP\*TP\*CP\*TP \*CP\*AP\*AP\* TP\*CP\*TP\*TP\*DT)-3'

Chain D:	95%	5%

• Molecule 2: 5'-D(\*AP\*AP\*AP\*GP\*AP\*TP\*TP\*GP\*AP\*GP\*AP\*TP\*CP\*TP \*CP\*AP\*AP\* TP\*CP\*TP\*TP\*DT)-3'

Chain G:	95%	5%

• Molecule 2: 5'-D(\*AP\*AP\*AP\*GP\*AP\*TP\*TP\*GP\*AP\*GP\*AP\*TP\*CP\*TP \*CP\*AP\*AP\* TP\*CP\*TP\*TP\*DT)-3'

Chain H:	86%	9%	5%
A1 A5 12 12 2 12 2			



## 4 Data and refinement statistics (i)

Property	Value	Source
Space group	P 65	Depositor
Cell constants	70.80Å 70.80Å 557.48Å	Deperitor
a, b, c, $\alpha$ , $\beta$ , $\gamma$	$90.00^{\circ}$ $90.00^{\circ}$ $120.00^{\circ}$	Depositor
Resolution (Å)	59.88 - 2.80	Depositor
Resolution (A)	59.88 - 2.80	EDS
% Data completeness	96.0 (59.88-2.80)	Depositor
(in resolution range)	96.0(59.88-2.80)	EDS
R <sub>merge</sub>	0.10	Depositor
R <sub>sym</sub>	(Not available)	Depositor
$< I/\sigma(I) > 1$	$1.80 (at 2.81 \text{\AA})$	Xtriage
Refinement program	REFMAC 5.7.0032	Depositor
D D	0.176 , $0.196$	Depositor
$R, R_{free}$	0.178 , $0.184$	DCC
$R_{free}$ test set	1850 reflections $(4.99\%)$	wwPDB-VP
Wilson B-factor $(Å^2)$	61.7	Xtriage
Anisotropy	0.145	Xtriage
Bulk solvent $k_{sol}(e/Å^3)$ , $B_{sol}(Å^2)$	0.30 , $23.2$	EDS
L-test for twinning <sup>2</sup>	$<  L  > = 0.36, < L^2 > = 0.18$	Xtriage
Estimated twinning fraction	0.339 for h,-h-k,-l	Xtriage
Perented twinning fraction	0.671 for H, K, L	Deperitor
Reported twinning fraction	0.329 for K, H, -L	Depositor
Outliers	0 of 37058 reflections	Xtriage
$F_o, F_c$ correlation	0.94	EDS
Total number of atoms	6759	wwPDB-VP
Average B, all atoms $(Å^2)$	60.0	wwPDB-VP

Xtriage's analysis on translational NCS is as follows: The largest off-origin peak in the Patterson function is 4.72% of the height of the origin peak. No significant pseudotranslation is detected.

<sup>&</sup>lt;sup>2</sup>Theoretical values of  $\langle |L| \rangle$ ,  $\langle L^2 \rangle$  for acentric reflections are 0.5, 0.333 respectively for untwinned datasets, and 0.375, 0.2 for perfectly twinned datasets.



<sup>&</sup>lt;sup>1</sup>Intensities estimated from amplitudes.

# 5 Model quality (i)

### 5.1 Standard geometry (i)

Bond lengths and bond angles in the following residue types are not validated in this section: PO4

The Z score for a bond length (or angle) is the number of standard deviations the observed value is removed from the expected value. A bond length (or angle) with |Z| > 5 is considered an outlier worth inspection. RMSZ is the root-mean-square of all Z scores of the bond lengths (or angles).

Mal	Mol Chain		Bond lengths		ond angles
IVIOI			# Z  > 5	RMSZ	# Z  > 5
1	А	0.46	0/1263	0.73	3/1714~(0.2%)
1	В	0.48	0/1261	0.68	0/1713
1	Е	0.46	0/1274	0.74	2/1729~(0.1%)
1	F	0.43	0/1236	0.72	1/1678~(0.1%)
2	С	0.48	0/502	0.82	1/773~(0.1%)
2	D	0.46	0/502	0.81	1/773~(0.1%)
2	G	0.39	0/502	0.83	1/773~(0.1%)
2	Н	0.45	0/502	0.87	3/773~(0.4%)
All	All	0.46	0/7042	0.76	12/9926~(0.1%)

There are no bond length outliers.

The worst 5 of 12 bond angle outliers are listed below:

Mol	Chain	Res	Type	Atoms	Z	$Observed(^{o})$	$Ideal(^{o})$
1	А	144	ARG	NE-CZ-NH1	6.77	123.69	120.30
2	Н	5	DA	C1'-O4'-C4'	-6.76	103.34	110.10
2	С	5	DA	C1'-O4'-C4'	-6.56	103.54	110.10
2	D	5	DA	C1'-O4'-C4'	-6.32	103.78	110.10
2	G	5	DA	C1'-O4'-C4'	-6.16	103.94	110.10

There are no chirality outliers.

There are no planarity outliers.

### 5.2 Too-close contacts (i)

In the following table, the Non-H and H(model) columns list the number of non-hydrogen atoms and hydrogen atoms in the chain respectively. The H(added) column lists the number of hydrogen atoms added and optimized by MolProbity. The Clashes column lists the number of clashes within the asymmetric unit, whereas Symm-Clashes lists symmetry-related clashes.



3ZPL
------

Mol	Chain	Non-H	H(model)	H(added)	Clashes	Symm-Clashes
1	А	1237	0	1209	17	0
1	В	1235	0	1202	12	0
1	Е	1249	0	1211	16	0
1	F	1212	0	1174	13	0
2	С	448	0	252	1	0
2	D	448	0	252	0	0
2	G	448	0	252	0	0
2	Н	448	0	252	2	0
3	А	10	0	0	0	0
3	С	5	0	0	0	0
3	D	5	0	0	0	0
4	А	3	0	0	0	0
4	В	1	0	0	0	0
4	С	2	0	0	0	0
4	D	2	0	0	0	0
4	Е	4	0	0	1	0
4	F	2	0	0	0	0
All	All	6759	0	5804	53	0

The all-atom clashscore is defined as the number of clashes found per 1000 atoms (including hydrogen atoms). The all-atom clashscore for this structure is 4.

The worst 5 of 53 close contacts within the same asymmetric unit are listed below, sorted by their clash magnitude.

Atom-1	tom-1 Atom-2 Intera distance		Clash overlap (Å)
1:A:87:TRP:CZ3	1:A:111:VAL:HG21	2.27	0.69
1:A:87:TRP:CZ3	1:A:111:VAL:CG2	2.77	0.68
1:A:72:ARG:NH2	1:A:163:ARG:O	2.31	0.64
1:E:15:VAL:CG1	1:F:139:LEU:HD22	2.32	0.59
1:F:32:ARG:NH1	2:H:15:DC:OP2	2.35	0.59

There are no symmetry-related clashes.

#### 5.3 Torsion angles (i)

#### 5.3.1 Protein backbone (i)

In the following table, the Percentiles column shows the percent Ramachandran outliers of the chain as a percentile score with respect to all X-ray entries followed by that with respect to entries of similar resolution.



Mol	Chain	Analysed	Favoured	Allowed	Outliers	Perce	ntiles
1	А	157/177~(89%)	150 (96%)	6 (4%)	1 (1%)	25	56
1	В	157/177~(89%)	149~(95%)	5(3%)	3~(2%)	8	26
1	Ε	156/177~(88%)	151 (97%)	3~(2%)	2(1%)	12	36
1	F	150/177~(85%)	146 (97%)	3~(2%)	1 (1%)	22	53
All	All	620/708~(88%)	596~(96%)	17 (3%)	7~(1%)	14	41

The Analysed column shows the number of residues for which the backbone conformation was analysed, and the total number of residues.

5 of 7 Ramachandran outliers are listed below:

Mol	Chain	Res	Type
1	В	154	GLU
1	А	97	LYS
1	Е	97	LYS
1	Е	158	ASP
1	F	97	LYS

#### 5.3.2 Protein sidechains (i)

In the following table, the Percentiles column shows the percent sidechain outliers of the chain as a percentile score with respect to all X-ray entries followed by that with respect to entries of similar resolution.

The Analysed column shows the number of residues for which the sidechain conformation was analysed, and the total number of residues.

Mol	Chain	Analysed	Rotameric	Outliers	Percentiles		
1	А	118/151~(78%)	111 (94%)	7~(6%)	19 49		
1	В	118/151~(78%)	109~(92%)	9~(8%)	13 36		
1	Ε	120/151~(80%)	112 (93%)	8 (7%)	16 43		
1	F	118/151 (78%)	105 (89%)	13 (11%)	6 19		
All	All	474/604~(78%)	437~(92%)	37~(8%)	12 35		

5 of 37 residues with a non-rotameric side chain are listed below:

Mol	Chain	Res	Type
1	F	85	ASN
1	F	135	GLN
1	F	92	ASP



Continued from previous page...

Mol	Chain	Res	Type
1	F	121	ASP
1	В	124	ARG

Sometimes sidechains can be flipped to improve hydrogen bonding and reduce clashes. All (4) such sidechains are listed below:

Mol	Chain	Res	Type
1	А	85	ASN
1	В	35	GLN
1	В	42	HIS
1	Е	35	GLN

#### 5.3.3 RNA (i)

There are no RNA molecules in this entry.

#### 5.4 Non-standard residues in protein, DNA, RNA chains (i)

There are no non-standard protein/DNA/RNA residues in this entry.

#### 5.5 Carbohydrates (i)

There are no monosaccharides in this entry.

### 5.6 Ligand geometry (i)

4 ligands are modelled in this entry.

In the following table, the Counts columns list the number of bonds (or angles) for which Mogul statistics could be retrieved, the number of bonds (or angles) that are observed in the model and the number of bonds (or angles) that are defined in the Chemical Component Dictionary. The Link column lists molecule types, if any, to which the group is linked. The Z score for a bond length (or angle) is the number of standard deviations the observed value is removed from the expected value. A bond length (or angle) with |Z| > 2 is considered an outlier worth inspection. RMSZ is the root-mean-square of all Z scores of the bond lengths (or angles).

Mol Type	Chain	Chain	Chain	Chain	Chain	Chain	Chain	Chain	Chain	Chain	Chain	Chain	Chain	Chain	Chain	Chain	Chain	Chain	Chain	Chain	Chain Res	Link	Bond lengths			Bond angles		
10101	Type	Ullaili	nes		Counts	RMSZ	# Z >2	Counts	RMSZ	# Z  > 2																		
3	PO4	С	1023	-	$4,\!4,\!4$	0.74	0	$6,\!6,\!6$	0.69	0																		
3	PO4	А	1164	-	4,4,4	0.76	0	6,6,6	0.53	0																		
3	PO4	D	1023	-	4,4,4	0.81	0	$6,\!6,\!6$	0.38	0																		



Mol Type Chain		hain Res		Bond lengths			Bond angles			
Moi Type	Unann	res	Link	Counts	RMSZ	# Z >2	Counts	RMSZ	# Z  > 2	
3	PO4	А	1165	-	4,4,4	0.65	0	$6,\!6,\!6$	0.93	0

There are no bond length outliers.

There are no bond angle outliers.

There are no chirality outliers.

There are no torsion outliers.

There are no ring outliers.

No monomer is involved in short contacts.

### 5.7 Other polymers (i)

There are no such residues in this entry.

### 5.8 Polymer linkage issues (i)

There are no chain breaks in this entry.



## 6 Fit of model and data (i)

### 6.1 Protein, DNA and RNA chains (i)

In the following table, the column labelled '#RSRZ> 2' contains the number (and percentage) of RSRZ outliers, followed by percent RSRZ outliers for the chain as percentile scores relative to all X-ray entries and entries of similar resolution. The OWAB column contains the minimum, median,  $95^{th}$  percentile and maximum values of the occupancy-weighted average B-factor per residue. The column labelled 'Q< 0.9' lists the number of (and percentage) of residues with an average occupancy less than 0.9.

Mol	Chain	Analysed	$\langle RSRZ \rangle$	#	₽RSF	RZ>2	$OWAB(A^2)$	Q<0.9
1	А	159/177~(89%)	-0.24	0	100	100	39, 61, 78, 108	0
1	В	159/177~(89%)	-0.26	0	100	100	40, 59, 82, 101	0
1	Ε	160/177~(90%)	-0.31	0	100	100	43, 62, 80, 93	0
1	F	154/177~(87%)	-0.21	0	100	100	48, 62, 84, 100	0
2	С	22/22~(100%)	-0.60	0	100	100	44, 57, 66, 70	0
2	D	22/22~(100%)	-0.69	0	100	100	42, 55, 65, 70	0
2	G	22/22~(100%)	-0.62	0	100	100	45, 57, 68, 69	0
2	Н	22/22~(100%)	-0.55	0	100	100	41, 57, 71, 79	0
All	All	720/796~(90%)	-0.30	0	100	100	39, 60, 80, 108	0

There are no RSRZ outliers to report.

#### 6.2 Non-standard residues in protein, DNA, RNA chains (i)

There are no non-standard protein/DNA/RNA residues in this entry.

#### 6.3 Carbohydrates (i)

There are no monosaccharides in this entry.

#### 6.4 Ligands (i)

In the following table, the Atoms column lists the number of modelled atoms in the group and the number defined in the chemical component dictionary. The B-factors column lists the minimum, median,  $95^{th}$  percentile and maximum values of B factors of atoms in the group. The column labelled 'Q< 0.9' lists the number of atoms with occupancy less than 0.9.



Mol	Type	Chain	Res	Atoms	RSCC	RSR	$\mathbf{B} ext{-factors}(\mathrm{\AA}^2)$	Q<0.9
3	PO4	А	1165	5/5	0.86	0.17	79,79,87,99	0
3	PO4	А	1164	5/5	0.90	0.18	85,92,102,103	0
3	PO4	С	1023	5/5	0.92	0.27	64,85,94,99	0
3	PO4	D	1023	5/5	0.94	0.13	69,79,88,88	0

## 6.5 Other polymers (i)

There are no such residues in this entry.

