

Full wwPDB X-ray Structure Validation Report (i)

Jan 17, 2023 - 04:59 AM EST

PDB ID	:	2RAF
Title	:	Crystal structure of putative dinucleotide-binding oxidoreductase
		$(NP_786167.1)$ from Lactobacillus plantarum at 1.60 A resolution
Authors	:	Joint Center for Structural Genomics (JCSG)
Deposited on		
Resolution	:	1.60 Å(reported)

This is a Full wwPDB X-ray Structure Validation Report for a publicly released PDB entry.

We welcome your comments at validation@mail.wwpdb.org A user guide is available at https://www.wwpdb.org/validation/2017/XrayValidationReportHelp with specific help available everywhere you see the (i) symbol.

The types of validation reports are described at http://www.wwpdb.org/validation/2017/FAQs#types.

The following versions of software and data (see references (1)) were used in the production of this report:

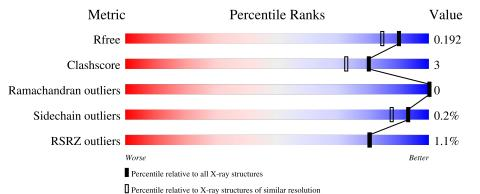
Xtriage (Phenix) EDS buster-report Percentile statistics Refmac CCP4 Ideal geometry (proteins) Ideal geometry (DNA, RNA)	: : : : :	20191225.v01 (using entries in the PDB archive December 25th 2019) 5.8.0158 7.0.044 (Gargrove) Engh & Huber (2001)
Ideal geometry (DNA, RNA) Validation Pipeline (wwPDB-VP)		Parkinson et al. (1996) 2.31.2

1 Overall quality at a glance (i)

The following experimental techniques were used to determine the structure: $X\text{-}RAY \, DIFFRACTION$

The reported resolution of this entry is 1.60 Å.

Percentile scores (ranging between 0-100) for global validation metrics of the entry are shown in the following graphic. The table shows the number of entries on which the scores are based.



Metric	$\begin{array}{c} \textbf{Whole archive} \\ (\#\textbf{Entries}) \end{array}$	${f Similar\ resolution}\ (\#{ m Entries,\ resolution\ range}({ m \AA}))$
R_{free}	130704	3398 (1.60-1.60)
Clashscore	141614	3665 (1.60-1.60)
Ramachandran outliers	138981	3564 (1.60-1.60)
Sidechain outliers	138945	3563 (1.60-1.60)
RSRZ outliers	127900	3321 (1.60-1.60)

The table below summarises the geometric issues observed across the polymeric chains and their fit to the electron density. The red, orange, yellow and green segments of the lower bar indicate the fraction of residues that contain outliers for >=3, 2, 1 and 0 types of geometric quality criteria respectively. A grey segment represents the fraction of residues that are not modelled. The numeric value for each fraction is indicated below the corresponding segment, with a dot representing fractions <=5% The upper red bar (where present) indicates the fraction of residues that have poor fit to the electron density. The numeric value is given above the bar.

Mol	Chain	Length	Quality of chain		
1	А	209	% 	·	9%
1	В	209	% 92%		6% •
1	С	209	86%	5%	9%



2 Entry composition (i)

There are 4 unique types of molecules in this entry. The entry contains 5217 atoms, of which 0 are hydrogens and 0 are deuteriums.

In the tables below, the ZeroOcc column contains the number of atoms modelled with zero occupancy, the AltConf column contains the number of residues with at least one atom in alternate conformation and the Trace column contains the number of residues modelled with at most 2 atoms.

Mol	Chain	Residues	Atoms			ZeroOcc	AltConf	Trace		
1	Λ	190	Total	С	Ν	0	Se	0	6	0
	А	190	1459	926	238	286	9	0		0
1	В	207	Total	С	Ν	0	Se	0	9	0
	D	207	1624	1035	268	312	9	0		
1	С	190	Total	С	Ν	0	Se	0	8	0
		190	1460	932	239	281	8	0	0	0

• Molecule 1 is a protein called Putative Dinucleotide-Binding Oxidoreductase.

Chain	Residue	Modelled	Actual	Comment	Reference
А	-18	MSE	-	expression tag	UNP Q88TW8
А	-17	GLY	-	expression tag	UNP Q88TW8
А	-16	SER	-	expression tag	UNP Q88TW8
А	-15	ASP	-	expression tag	UNP Q88TW8
А	-14	LYS	-	expression tag	UNP Q88TW8
А	-13	ILE	-	expression tag	UNP Q88TW8
А	-12	HIS	-	expression tag	UNP Q88TW8
А	-11	HIS	-	expression tag	UNP Q88TW8
А	-10	HIS	-	expression tag	UNP Q88TW8
А	-9	HIS	-	expression tag	UNP Q88TW8
А	-8	HIS	-	expression tag	UNP Q88TW8
А	-7	HIS	-	expression tag	UNP Q88TW8
А	-6	GLU	-	expression tag	UNP Q88TW8
А	-5	ASN	-	expression tag	UNP Q88TW8
А	-4	LEU	-	expression tag	UNP Q88TW8
А	-3	TYR	-	expression tag	UNP Q88TW8
А	-2	PHE	-	expression tag	UNP Q88TW8
А	-1	GLN	-	expression tag	UNP Q88TW8
А	0	GLY	-	expression tag	UNP Q88TW8
В	-18	MSE	-	expression tag	UNP Q88TW8
В	-17	GLY	-	expression tag	UNP Q88TW8
В	-16	SER	-	expression tag	UNP Q88TW8
В	-15	ASP	-	expression tag	UNP Q88TW8

There are 57 discrepancies between the modelled and reference sequences:

Continued on next page...

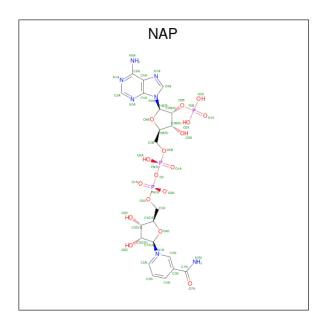


$ \begin{array}{c c c c c c c c c c c c c c c c c c c $			vious page	Commont	Defenence	
$ \begin{array}{c c c c c c c c c c c c c c c c c c c $		Residue	Modelled	Actual	Comment	Reference
$ \begin{array}{c c c c c c c c c c c c c c c c c c c $				-	- 0	-
B-11HIS-expression tagUNP Q88TW8B-10HIS-expression tagUNP Q88TW8B-9HIS-expression tagUNP Q88TW8B-8HIS-expression tagUNP Q88TW8B-7HIS-expression tagUNP Q88TW8B-6GLU-expression tagUNP Q88TW8B-5ASN-expression tagUNP Q88TW8B-4LEU-expression tagUNP Q88TW8B-3TYR-expression tagUNP Q88TW8B-1GLN-expression tagUNP Q88TW8B-1GLN-expression tagUNP Q88TW8B0GLY-expression tagUNP Q88TW8C-18MSE-expression tagUNP Q88TW8C-16SER-expression tagUNP Q88TW8C-11HIS-expression tagUNP Q88TW8C-13ILE-expression tagUNP Q88TW8C-14LYS-expression tagUNP Q88TW8C-10HIS-expression tagUNP Q88TW8C-11HIS-expression tagUNP Q88TW8C-10HIS-expression tagUNP Q88TW8C-11HIS-expression tagUNP Q88TW8C-10HIS-e				-	• •	•
$ \begin{array}{c c c c c c c c c c c c c c c c c c c $				-	- 0	•
B-9HIS-expression tagUNP Q88TW8B-8HIS-expression tagUNP Q88TW8B-7HIS-expression tagUNP Q88TW8B-6GLU-expression tagUNP Q88TW8B-5ASN-expression tagUNP Q88TW8B-3TYR-expression tagUNP Q88TW8B-3TYR-expression tagUNP Q88TW8B-2PHE-expression tagUNP Q88TW8B-1GLN-expression tagUNP Q88TW8B0GLY-expression tagUNP Q88TW8C-18MSE-expression tagUNP Q88TW8C-16SER-expression tagUNP Q88TW8C-16SER-expression tagUNP Q88TW8C-11GLY-expression tagUNP Q88TW8C-12HIS-expression tagUNP Q88TW8C-14LYS-expression tagUNP Q88TW8C-14LYS-expression tagUNP Q88TW8C-13ILE-expression tagUNP Q88TW8C-14LYS-expression tagUNP Q88TW8C-12HIS-expression tagUNP Q88TW8C-11HIS-expression tagUNP Q88TW8C-10HIS-e				-		•
$ \begin{array}{c c c c c c c c c c c c c c c c c c c $	B	-10		-	expression tag	•
B -7 HIS $-$ expression tagUNP Q88TW8B -6 GLU $-$ expression tagUNP Q88TW8B -5 ASN $-$ expression tagUNP Q88TW8B -4 LEU $-$ expression tagUNP Q88TW8B -3 TYR $-$ expression tagUNP Q88TW8B -3 TYR $-$ expression tagUNP Q88TW8B -2 PHE $-$ expression tagUNP Q88TW8B -1 GLN $-$ expression tagUNP Q88TW8B 0 GLY $-$ expression tagUNP Q88TW8C -18 MSE $-$ expression tagUNP Q88TW8C -16 SER $-$ expression tagUNP Q88TW8C -16 SER $-$ expression tagUNP Q88TW8C -16 SER $-$ expression tagUNP Q88TW8C -13 ILE $-$ expression tagUNP Q88TW8C -13 ILE $-$ expression tagUNP Q88TW8C -12 HIS $-$ expression tagUNP Q88TW8C -11 HIS $-$ expression tagUNP Q88TW8C -10 HIS $-$ expression tagUNP Q88TW8C -10 HIS $-$ expression tagUNP Q88TW8C -3 HIS $-$ expression tagUNP Q88TW8C -6 GLU $-$ expression ta	В	-9	HIS	-	expression tag	-
B-6GLU-expression tagUNP Q88TW8B-5ASN-expression tagUNP Q88TW8B-4LEU-expression tagUNP Q88TW8B-3TYR-expression tagUNP Q88TW8B-2PHE-expression tagUNP Q88TW8B-1GLN-expression tagUNP Q88TW8B0GLY-expression tagUNP Q88TW8C-18MSE-expression tagUNP Q88TW8C-16SER-expression tagUNP Q88TW8C-16SER-expression tagUNP Q88TW8C-16SER-expression tagUNP Q88TW8C-16SER-expression tagUNP Q88TW8C-13ILE-expression tagUNP Q88TW8C-14LYS-expression tagUNP Q88TW8C-13ILE-expression tagUNP Q88TW8C-11HIS-expression tagUNP Q88TW8C-10HIS-expression tagUNP Q88TW8C-10HIS-expression tagUNP Q88TW8C-3HIS-expression tagUNP Q88TW8C-6GLU-expression tagUNP Q88TW8C-7HIS-expression tagUNP Q88TW8C-6GLU-ex	В	-8	HIS	-	expression tag	UNP Q88TW8
B-5ASN-expression tagUNP Q88TW8B-4LEU-expression tagUNP Q88TW8B-3TYR-expression tagUNP Q88TW8B-2PHE-expression tagUNP Q88TW8B-1GLN-expression tagUNP Q88TW8B0GLY-expression tagUNP Q88TW8C-18MSE-expression tagUNP Q88TW8C-17GLY-expression tagUNP Q88TW8C-16SER-expression tagUNP Q88TW8C-16SER-expression tagUNP Q88TW8C-13ILE-expression tagUNP Q88TW8C-14LYS-expression tagUNP Q88TW8C-11HIS-expression tagUNP Q88TW8C-10HIS-expression tagUNP Q88TW8C-10HIS-expression tagUNP Q88TW8C-7HIS-expression tagUNP Q88TW8C-6GLU-expression tagUNP Q88TW8C-5ASN-expression tagUNP Q88TW8C-6GLU-expression tagUNP Q88TW8C-5ASN-expression tagUNP Q88TW8C-6GLU-expression tagUNP Q88TW8C-5ASN-expr	В	-7	HIS	-	expression tag	UNP Q88TW8
B-4LEU-expression tagUNP Q88TW8B-3TYR-expression tagUNP Q88TW8B-2PHE-expression tagUNP Q88TW8B-1GLN-expression tagUNP Q88TW8B0GLY-expression tagUNP Q88TW8C-18MSE-expression tagUNP Q88TW8C-16SER-expression tagUNP Q88TW8C-16SER-expression tagUNP Q88TW8C-16SER-expression tagUNP Q88TW8C-13ILE-expression tagUNP Q88TW8C-14LYS-expression tagUNP Q88TW8C-13ILE-expression tagUNP Q88TW8C-11HIS-expression tagUNP Q88TW8C-10HIS-expression tagUNP Q88TW8C-10HIS-expression tagUNP Q88TW8C-3HIS-expression tagUNP Q88TW8C-6GLU-expression tagUNP Q88TW8C-7HIS-expression tagUNP Q88TW8C-6GLU-expression tagUNP Q88TW8C-6GLU-expression tagUNP Q88TW8C-7HIS-expression tagUNP Q88TW8C-6GLU-exp	В	-6	GLU	-	expression tag	UNP Q88TW8
B -3 TYR $-$ expression tagUNP Q88TW8B -2 PHE $-$ expression tagUNP Q88TW8B -1 GLN $-$ expression tagUNP Q88TW8B 0 GLY $-$ expression tagUNP Q88TW8C -18 MSE $-$ expression tagUNP Q88TW8C -16 SER $-$ expression tagUNP Q88TW8C -11 LYS $-$ expression tagUNP Q88TW8C -13 ILE $-$ expression tagUNP Q88TW8C -12 HIS $-$ expression tagUNP Q88TW8C -10 HIS $-$ expression tagUNP Q88TW8C -10 HIS $-$ expression tagUNP Q88TW8C -9 HIS $-$ expression tagUNP Q88TW8C -7 HIS $-$ expression tagUNP Q88TW8C -6 GLU $-$ expression tagUNP Q88TW8C -5 ASN $-$ expression tagUNP Q88TW8C -5 ASN $-$ expression tagUNP Q88TW8C -3 TYR $-$ expression tagUNP Q88TW8C -3 TYR $-$ expression ta	В	-5	ASN	-	expression tag	UNP Q88TW8
B -2 PHE $-$ expression tagUNP Q88TW8B -1 GLN $-$ expression tagUNP Q88TW8B 0 GLY $-$ expression tagUNP Q88TW8C -18 MSE $-$ expression tagUNP Q88TW8C -16 SER $-$ expression tagUNP Q88TW8C -16 SER $-$ expression tagUNP Q88TW8C -16 SER $-$ expression tagUNP Q88TW8C -14 LYS $-$ expression tagUNP Q88TW8C -14 LYS $-$ expression tagUNP Q88TW8C -14 LYS $-$ expression tagUNP Q88TW8C -12 HIS $-$ expression tagUNP Q88TW8C -11 HIS $-$ expression tagUNP Q88TW8C -10 HIS $-$ expression tagUNP Q88TW8C -10 HIS $-$ expression tagUNP Q88TW8C -9 HIS $-$ expression tagUNP Q88TW8C -7 HIS $-$ expression tagUNP Q88TW8C -6 GLU $-$ expression t	В	-4	LEU	-	expression tag	UNP Q88TW8
B-1GLN-expression tagUNP Q88TW8B0GLY-expression tagUNP Q88TW8C-18MSE-expression tagUNP Q88TW8C-17GLY-expression tagUNP Q88TW8C-16SER-expression tagUNP Q88TW8C-16SER-expression tagUNP Q88TW8C-11ASP-expression tagUNP Q88TW8C-13ILE-expression tagUNP Q88TW8C-11HIS-expression tagUNP Q88TW8C-10HIS-expression tagUNP Q88TW8C-9HIS-expression tagUNP Q88TW8C-9HIS-expression tagUNP Q88TW8C-7HIS-expression tagUNP Q88TW8C-3TYR-expression tagUNP Q88TW8C-2PHE-expression tagUNP Q88TW8C-1GLN-expression tagUNP Q88TW8	В	-3	TYR	-	expression tag	UNP Q88TW8
B0GLY-expression tagUNP Q88TW8C-18MSE-expression tagUNP Q88TW8C-17GLY-expression tagUNP Q88TW8C-16SER-expression tagUNP Q88TW8C-16SER-expression tagUNP Q88TW8C-15ASP-expression tagUNP Q88TW8C-14LYS-expression tagUNP Q88TW8C-13ILE-expression tagUNP Q88TW8C-11HIS-expression tagUNP Q88TW8C-10HIS-expression tagUNP Q88TW8C-9HIS-expression tagUNP Q88TW8C-7HIS-expression tagUNP Q88TW8C-7HIS-expression tagUNP Q88TW8C-7HIS-expression tagUNP Q88TW8C-7HIS-expression tagUNP Q88TW8C-7HIS-expression tagUNP Q88TW8C-6GLU-expression tagUNP Q88TW8C-5ASN-expression tagUNP Q88TW8C-3TYR-expression tagUNP Q88TW8C-2PHE-expression tagUNP Q88TW8C-1GLN-expression tagUNP Q88TW8	В	-2	PHE	-	expression tag	UNP Q88TW8
C-18MSE-expression tagUNP Q88TW8C-17GLY-expression tagUNP Q88TW8C-16SER-expression tagUNP Q88TW8C-15ASP-expression tagUNP Q88TW8C-14LYS-expression tagUNP Q88TW8C-13ILE-expression tagUNP Q88TW8C-13ILE-expression tagUNP Q88TW8C-11HIS-expression tagUNP Q88TW8C-10HIS-expression tagUNP Q88TW8C-9HIS-expression tagUNP Q88TW8C-6GLU-expression tagUNP Q88TW8C-7HIS-expression tagUNP Q88TW8C-3TYR-expression tagUNP Q88TW8C-3TYR-expression tagUNP Q88TW8C-1GLN-expression tagUNP Q88TW8	В	-1	GLN	-	expression tag	UNP Q88TW8
C-17GLY-expression tagUNP Q88TW8C-16SER-expression tagUNP Q88TW8C-15ASP-expression tagUNP Q88TW8C-14LYS-expression tagUNP Q88TW8C-13ILE-expression tagUNP Q88TW8C-13ILE-expression tagUNP Q88TW8C-11HIS-expression tagUNP Q88TW8C-10HIS-expression tagUNP Q88TW8C-10HIS-expression tagUNP Q88TW8C-9HIS-expression tagUNP Q88TW8C-6GLU-expression tagUNP Q88TW8C-7HIS-expression tagUNP Q88TW8C-3ASN-expression tagUNP Q88TW8C-3TYR-expression tagUNP Q88TW8C-1GLN-expression tagUNP Q88TW8C-1GLN-expression tagUNP Q88TW8	В	0	GLY	-	expression tag	UNP Q88TW8
C-16SER-expression tagUNP Q88TW8C-15ASP-expression tagUNP Q88TW8C-14LYS-expression tagUNP Q88TW8C-13ILE-expression tagUNP Q88TW8C-12HIS-expression tagUNP Q88TW8C-11HIS-expression tagUNP Q88TW8C-10HIS-expression tagUNP Q88TW8C-10HIS-expression tagUNP Q88TW8C-9HIS-expression tagUNP Q88TW8C-6GLU-expression tagUNP Q88TW8C-7HIS-expression tagUNP Q88TW8C-7HIS-expression tagUNP Q88TW8C-6GLU-expression tagUNP Q88TW8C-5ASN-expression tagUNP Q88TW8C-3TYR-expression tagUNP Q88TW8C-3TYR-expression tagUNP Q88TW8C-3TYR-expression tagUNP Q88TW8C-1GLN-expression tagUNP Q88TW8	С	-18	MSE	-	expression tag	UNP Q88TW8
C-15ASP-expression tagUNP Q88TW8C-14LYS-expression tagUNP Q88TW8C-13ILE-expression tagUNP Q88TW8C-12HIS-expression tagUNP Q88TW8C-11HIS-expression tagUNP Q88TW8C-10HIS-expression tagUNP Q88TW8C-10HIS-expression tagUNP Q88TW8C-9HIS-expression tagUNP Q88TW8C-9HIS-expression tagUNP Q88TW8C-7HIS-expression tagUNP Q88TW8C-7HIS-expression tagUNP Q88TW8C-6GLU-expression tagUNP Q88TW8C-5ASN-expression tagUNP Q88TW8C-3TYR-expression tagUNP Q88TW8C-3GLN-expression tagUNP Q88TW8C-1GLN-expression tagUNP Q88TW8	С	-17	GLY	-	expression tag	UNP Q88TW8
C-14LYS-expression tagUNP Q88TW8C-13ILE-expression tagUNP Q88TW8C-12HIS-expression tagUNP Q88TW8C-11HIS-expression tagUNP Q88TW8C-10HIS-expression tagUNP Q88TW8C-9HIS-expression tagUNP Q88TW8C-9HIS-expression tagUNP Q88TW8C-8HIS-expression tagUNP Q88TW8C-7HIS-expression tagUNP Q88TW8C-6GLU-expression tagUNP Q88TW8C-5ASN-expression tagUNP Q88TW8C-3TYR-expression tagUNP Q88TW8C-3TYR-expression tagUNP Q88TW8C-1GLN-expression tagUNP Q88TW8	С	-16	SER	-	expression tag	UNP Q88TW8
C-13ILE-expression tagUNP Q88TW8C-12HIS-expression tagUNP Q88TW8C-11HIS-expression tagUNP Q88TW8C-10HIS-expression tagUNP Q88TW8C-9HIS-expression tagUNP Q88TW8C-9HIS-expression tagUNP Q88TW8C-8HIS-expression tagUNP Q88TW8C-7HIS-expression tagUNP Q88TW8C-6GLU-expression tagUNP Q88TW8C-5ASN-expression tagUNP Q88TW8C-3TYR-expression tagUNP Q88TW8C-3TYR-expression tagUNP Q88TW8C-1GLN-expression tagUNP Q88TW8	С	-15	ASP	-	expression tag	UNP Q88TW8
C-12HIS-expression tagUNP Q88TW8C-11HIS-expression tagUNP Q88TW8C-10HIS-expression tagUNP Q88TW8C-9HIS-expression tagUNP Q88TW8C-9HIS-expression tagUNP Q88TW8C-8HIS-expression tagUNP Q88TW8C-7HIS-expression tagUNP Q88TW8C-6GLU-expression tagUNP Q88TW8C-5ASN-expression tagUNP Q88TW8C-4LEU-expression tagUNP Q88TW8C-3TYR-expression tagUNP Q88TW8C-1GLN-expression tagUNP Q88TW8	С	-14	LYS	-	expression tag	UNP Q88TW8
C-11HIS-expression tagUNP Q88TW8C-10HIS-expression tagUNP Q88TW8C-9HIS-expression tagUNP Q88TW8C-8HIS-expression tagUNP Q88TW8C-7HIS-expression tagUNP Q88TW8C-6GLU-expression tagUNP Q88TW8C-5ASN-expression tagUNP Q88TW8C-3TYR-expression tagUNP Q88TW8C-3TYR-expression tagUNP Q88TW8C-1GLN-expression tagUNP Q88TW8	С	-13	ILE	-	expression tag	UNP Q88TW8
C-10HIS-expression tagUNP Q88TW8C-9HIS-expression tagUNP Q88TW8C-8HIS-expression tagUNP Q88TW8C-7HIS-expression tagUNP Q88TW8C-6GLU-expression tagUNP Q88TW8C-5ASN-expression tagUNP Q88TW8C-5ASN-expression tagUNP Q88TW8C-4LEU-expression tagUNP Q88TW8C-3TYR-expression tagUNP Q88TW8C-2PHE-expression tagUNP Q88TW8C-1GLN-expression tagUNP Q88TW8	С	-12	HIS	-	expression tag	UNP Q88TW8
$\begin{array}{c c c c c c c c c c c c c c c c c c c $	С	-11	HIS	-	expression tag	UNP Q88TW8
C-8HIS-expression tagUNP Q88TW8C-7HIS-expression tagUNP Q88TW8C-6GLU-expression tagUNP Q88TW8C-5ASN-expression tagUNP Q88TW8C-4LEU-expression tagUNP Q88TW8C-3TYR-expression tagUNP Q88TW8C-2PHE-expression tagUNP Q88TW8C-1GLN-expression tagUNP Q88TW8	С	-10	HIS	-	expression tag	UNP Q88TW8
C-7HIS-expression tagUNP Q88TW8C-6GLU-expression tagUNP Q88TW8C-5ASN-expression tagUNP Q88TW8C-4LEU-expression tagUNP Q88TW8C-3TYR-expression tagUNP Q88TW8C-3TYR-expression tagUNP Q88TW8C-1GLN-expression tagUNP Q88TW8	С	-9	HIS	-	expression tag	UNP Q88TW8
C-6GLU-expression tagUNP Q88TW8C-5ASN-expression tagUNP Q88TW8C-4LEU-expression tagUNP Q88TW8C-3TYR-expression tagUNP Q88TW8C-2PHE-expression tagUNP Q88TW8C-1GLN-expression tagUNP Q88TW8	С	-8	HIS	-	expression tag	UNP Q88TW8
C-6GLU-expression tagUNP Q88TW8C-5ASN-expression tagUNP Q88TW8C-4LEU-expression tagUNP Q88TW8C-3TYR-expression tagUNP Q88TW8C-2PHE-expression tagUNP Q88TW8C-1GLN-expression tagUNP Q88TW8	С	-7	HIS	_	• •	•
C-5ASN-expression tagUNP Q88TW8C-4LEU-expression tagUNP Q88TW8C-3TYR-expression tagUNP Q88TW8C-2PHE-expression tagUNP Q88TW8C-1GLN-expression tagUNP Q88TW8		-6		_		-
C-4LEU-expression tagUNP Q88TW8C-3TYR-expression tagUNP Q88TW8C-2PHE-expression tagUNP Q88TW8C-1GLN-expression tagUNP Q88TW8				_		
C-3TYR-expression tagUNP Q88TW8C-2PHE-expression tagUNP Q88TW8C-1GLN-expression tagUNP Q88TW8				_		
C-2PHE-expression tagUNP Q88TW8C-1GLN-expression tagUNP Q88TW8		-3		-	- 0	-
C -1 GLN - expression tag UNP Q88TW8				_		-
					- 0	
		0		_	expression tag	UNP Q88TW8

Continued from previous page...

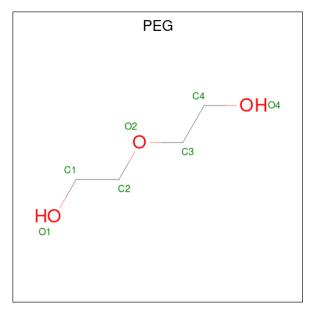
• Molecule 2 is NADP NICOTINAMIDE-ADENINE-DINUCLEOTIDE PHOSPHATE (three-letter code: NAP) (formula: $C_{21}H_{28}N_7O_{17}P_3$).





Mol	Chain	Residues	Atoms				ZeroOcc	AltConf	
0	Δ	1	Total	С	Ν	Ο	Р	0	0
	A	1	48	21	7	17	3	0	0

• Molecule 3 is DI(HYDROXYETHYL)ETHER (three-letter code: PEG) (formula: $C_4H_{10}O_3$).



Mol	Chain	Residues	Atoms		ZeroOcc	AltConf	
3	С	1	Total 7	С 4	O 3	0	0

• Molecule 4 is water.



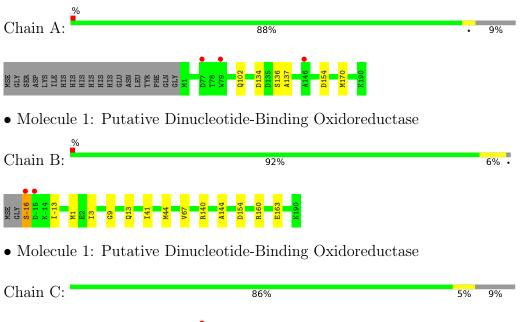
Mol	Chain	Residues	Atoms	ZeroOcc	AltConf
4	А	183	Total O 183 183	0	0
4	В	231	Total O 231 231	0	0
4	С	205	Total O 205 205	0	0



3 Residue-property plots (i)

These plots are drawn for all protein, RNA, DNA and oligosaccharide chains in the entry. The first graphic for a chain summarises the proportions of the various outlier classes displayed in the second graphic. The second graphic shows the sequence view annotated by issues in geometry and electron density. Residues are color-coded according to the number of geometric quality criteria for which they contain at least one outlier: green = 0, yellow = 1, orange = 2 and red = 3 or more. A red dot above a residue indicates a poor fit to the electron density (RSRZ > 2). Stretches of 2 or more consecutive residues without any outlier are shown as a green connector. Residues present in the sample, but not in the model, are shown in grey.

• Molecule 1: Putative Dinucleotide-Binding Oxidoreductase







4 Data and refinement statistics (i)

Property	Value	Source
Space group	C 2 2 21	Depositor
Cell constants	53.33Å 152.57Å 140.07Å	Depositor
a, b, c, α , β , γ	90.00° 90.00° 90.00°	Depositor
Resolution (Å)	29.54 - 1.60	Depositor
Resolution (A)	29.54 - 1.60	EDS
% Data completeness	99.6 (29.54-1.60)	Depositor
(in resolution range)	$99.6\ (29.54\text{-}1.60)$	EDS
R _{merge}	0.05	Depositor
R_{sym}	(Not available)	Depositor
$< I/\sigma(I) > 1$	$2.45 (at 1.60 \text{\AA})$	Xtriage
Refinement program	REFMAC 5.3.0040, PHENIX	Depositor
D D.	0.151 , 0.186	Depositor
R, R_{free}	0.158 , 0.192	DCC
R_{free} test set	3791 reflections $(5.03%)$	wwPDB-VP
Wilson B-factor $(Å^2)$	13.1	Xtriage
Anisotropy	0.141	Xtriage
Bulk solvent $k_{sol}(e/Å^3), B_{sol}(Å^2)$	0.37, 52.1	EDS
L-test for twinning ²	$ \langle L \rangle = 0.48, \langle L^2 \rangle = 0.31$	Xtriage
Estimated twinning fraction	No twinning to report.	Xtriage
F_o, F_c correlation	0.97	EDS
Total number of atoms	5217	wwPDB-VP
Average B, all atoms $(Å^2)$	16.0	wwPDB-VP

Xtriage's analysis on translational NCS is as follows: The largest off-origin peak in the Patterson function is 3.71% of the height of the origin peak. No significant pseudotranslation is detected.

²Theoretical values of $\langle |L| \rangle$, $\langle L^2 \rangle$ for acentric reflections are 0.5, 0.333 respectively for untwinned datasets, and 0.375, 0.2 for perfectly twinned datasets.



¹Intensities estimated from amplitudes.

5 Model quality (i)

5.1 Standard geometry (i)

Bond lengths and bond angles in the following residue types are not validated in this section: PEG, NAP

The Z score for a bond length (or angle) is the number of standard deviations the observed value is removed from the expected value. A bond length (or angle) with |Z| > 5 is considered an outlier worth inspection. RMSZ is the root-mean-square of all Z scores of the bond lengths (or angles).

Mol	Chain	Bond	lengths	Bond angles		
	Unam	RMSZ	# Z > 5	RMSZ	# Z > 5	
1	А	0.75	0/1490	0.85	1/2010~(0.0%)	
1	В	0.74	0/1677	0.84	2/2261~(0.1%)	
1	С	0.79	0/1503	0.85	2/2025~(0.1%)	
All	All	0.76	0/4670	0.85	5/6296~(0.1%)	

There are no bond length outliers.

All (5) bond angle outliers are listed below:

Mol	Chain	Res	Type	Atoms	Z	$Observed(^{o})$	$Ideal(^{o})$
1	В	154	ASP	CB-CG-OD1	6.96	124.56	118.30
1	С	162	ARG	NE-CZ-NH1	6.18	123.39	120.30
1	А	154	ASP	CB-CG-OD1	5.57	123.31	118.30
1	В	140	ARG	NE-CZ-NH2	-5.49	117.56	120.30
1	С	135	ASP	CB-CG-OD1	5.37	123.14	118.30

There are no chirality outliers.

There are no planarity outliers.

5.2 Too-close contacts (i)

In the following table, the Non-H and H(model) columns list the number of non-hydrogen atoms and hydrogen atoms in the chain respectively. The H(added) column lists the number of hydrogen atoms added and optimized by MolProbity. The Clashes column lists the number of clashes within the asymmetric unit, whereas Symm-Clashes lists symmetry-related clashes.

Mol	Chain	Non-H	H(model)	H(added)	Clashes	Symm-Clashes
1	А	1459	0	1445	5	0
1	В	1624	0	1609	18	0
1	С	1460	0	1470	5	0

Continued on next page...



Mol	Chain	Non-H	H(model)	H(added)	Clashes	Symm-Clashes
2	А	48	0	25	0	0
3	С	7	0	10	0	0
4	А	183	0	0	0	0
4	В	231	0	0	0	0
4	С	205	0	0	1	0
All	All	5217	0	4559	25	0

Continued from previous page...

The all-atom clashscore is defined as the number of clashes found per 1000 atoms (including hydrogen atoms). The all-atom clashscore for this structure is 3.

All (25) close contacts within the same asymmetric unit are listed below, sorted by their clash magnitude.

Atom-1	Atom-2	Interatomic	Clash
Atom-1	Atom-2	distance (Å)	overlap (Å)
1:B:1[B]:MSE:HE1	1:B:144:ALA:HB2	1.19	1.14
1:B:1[B]:MSE:HE1	1:B:144:ALA:CB	1.84	1.07
1:B:1[B]:MSE:HE3	1:B:3:ILE:HD11	1.53	0.90
1:B:1[B]:MSE:CE	1:B:144:ALA:HB2	2.08	0.80
1:B:1[B]:MSE:CE	1:B:144:ALA:CB	2.64	0.76
1:B:1[B]:MSE:HE3	1:B:3:ILE:CD1	2.24	0.64
1:B:1[B]:MSE:CE	1:B:41:ILE:HD12	2.32	0.59
1:A:134[A]:ASP:OD2	1:A:136:SER:OG	2.19	0.56
1:B:1[B]:MSE:CE	1:B:144:ALA:HB1	2.37	0.54
1:A:170[A]:MSE:HE1	1:B:160:ARG:HB3	1.90	0.54
1:B:-16:SER:HB3	1:B:-13[A]:ILE:HD12	1.90	0.53
1:B:1[B]:MSE:HE3	1:B:41:ILE:HD12	1.91	0.52
1:B:-13[A]:ILE:HD13	1:C:182:TRP:CD1	2.46	0.51
1:C:71:THR:HG23	4:C:340:HOH:O	2.09	0.50
1:B:44[B]:MSE:HE2	1:B:67:VAL:CG1	2.41	0.50
1:A:102[A]:GLN:NE2	1:A:134[A]:ASP:OD2	2.46	0.49
1:A:170[B]:MSE:HG2	1:B:163:GLU:HB3	1.97	0.47
1:B:44[B]:MSE:HE2	1:B:67:VAL:HG13	1.98	0.45
1:B:1[B]:MSE:HE1	1:B:144:ALA:HB1	1.85	0.45
1:C:44[B]:MSE:SE	1:C:51:LEU:HD12	2.68	0.44
1:A:102[A]:GLN:CD	1:A:137:ALA:HB2	2.38	0.43
1:B:1[B]:MSE:CE	1:B:3:ILE:HD11	2.37	0.43
1:B:9:GLY:O	1:B:13[B]:GLN:HG2	2.20	0.42
1:C:92[B]:GLN:HE21	1:C:161:ALA:HB3	1.86	0.41
1:C:1:MSE:HE1	1:C:140:ARG:NE	2.36	0.40

There are no symmetry-related clashes.



5.3 Torsion angles (i)

5.3.1 Protein backbone (i)

In the following table, the Percentiles column shows the percent Ramachandran outliers of the chain as a percentile score with respect to all X-ray entries followed by that with respect to entries of similar resolution.

The Analysed column shows the number of residues for which the backbone conformation was analysed, and the total number of residues.

Mol	Chain	Analysed	Analysed Favoured Allowed		Outliers	Outliers Percentil	
1	А	194/209~(93%)	191~(98%)	3~(2%)	0	100	100
1	В	214/209~(102%)	209~(98%)	5(2%)	0	100	100
1	С	196/209~(94%)	191 (97%)	5(3%)	0	100	100
All	All	604/627~(96%)	591 (98%)	13 (2%)	0	100	100

There are no Ramachandran outliers to report.

5.3.2 Protein sidechains (i)

In the following table, the Percentiles column shows the percent side chain outliers of the chain as a percentile score with respect to all X-ray entries followed by that with respect to entries of similar resolution.

The Analysed column shows the number of residues for which the side chain conformation was analysed, and the total number of residues.

Mol	Chain	Analysed	Rotameric	Rotameric Outliers	
1	А	150/159~(94%)	150 (100%)	0	100 100
1	В	170/159~(107%)	169~(99%)	1 (1%)	86 77
1	С	150/159~(94%)	150 (100%)	0	100 100
All	All	470/477~(98%)	469 (100%)	1 (0%)	93 88

All (1) residues with a non-rotameric sidechain are listed below:

Mol	Chain	Res	Type
1	В	-16	SER

Sometimes sidechains can be flipped to improve hydrogen bonding and reduce clashes. There are no such sidechains identified.



5.3.3 RNA (i)

There are no RNA molecules in this entry.

5.4 Non-standard residues in protein, DNA, RNA chains (i)

There are no non-standard protein/DNA/RNA residues in this entry.

5.5 Carbohydrates (i)

There are no monosaccharides in this entry.

5.6 Ligand geometry (i)

2 ligands are modelled in this entry.

In the following table, the Counts columns list the number of bonds (or angles) for which Mogul statistics could be retrieved, the number of bonds (or angles) that are observed in the model and the number of bonds (or angles) that are defined in the Chemical Component Dictionary. The Link column lists molecule types, if any, to which the group is linked. The Z score for a bond length (or angle) is the number of standard deviations the observed value is removed from the expected value. A bond length (or angle) with |Z| > 2 is considered an outlier worth inspection. RMSZ is the root-mean-square of all Z scores of the bond lengths (or angles).

Mol	Type	Chain	Res	Link	Bond lengths			Bond angles		
	Ullalli	nes		Counts	RMSZ	# Z > 2	Counts	RMSZ	# Z > 2	
3	PEG	С	191	-	$6,\!6,\!6$	0.24	0	$5,\!5,\!5$	0.72	0
2	NAP	А	200	-	45,52,52	1.81	5 (11%)	56,80,80	1.44	7 (12%)

In the following table, the Chirals column lists the number of chiral outliers, the number of chiral centers analysed, the number of these observed in the model and the number defined in the Chemical Component Dictionary. Similar counts are reported in the Torsion and Rings columns. '-' means no outliers of that kind were identified.

Ν	Лоl	Type	Chain	Res	Link	Chirals	Torsions	Rings
	3	PEG	С	191	-	-	2/4/4/4	-
	2	NAP	А	200	-	-	5/31/67/67	0/5/5/5

All (5) bond length outliers are listed below:

Mol	Chain	Res	Type	Atoms	Ζ	Observed(Å)	$\mathrm{Ideal}(\mathrm{\AA})$
2	А	200	NAP	O7N-C7N	8.07	1.39	1.24

Continued on next page...



Mol	Chain	Res	Type	Atoms	Z	Observed(Å)	Ideal(Å)
2	А	200	NAP	C2A-N3A	4.61	1.39	1.32
2	А	200		C2N-N1N		1.38	1.35
2	А	200	NAP	C2A-N1A	2.67	1.38	1.33
2	А	200	NAP	C4N-C3N	2.19	1.43	1.39

Continued from previous page...

All (7) bond angle outliers are listed below:

Mol	Chain	Res	Type	Atoms		$Observed(^{o})$	$Ideal(^{o})$
2	А	200	NAP	N3A-C2A-N1A	-7.72	116.61	128.68
2	А	200	NAP	C1B-N9A-C4A	-2.69	121.92	126.64
2	А	200	NAP	C3N-C7N-N7N	2.54	120.80	117.75
2	А	200	NAP	O4B-C4B-C3B	2.37	109.80	105.11
2	А	200	NAP	O2N-PN-O1N	2.30	123.61	112.24
2	А	200	NAP	C2A-N1A-C6A	2.17	122.46	118.75
2	А	200	NAP	O7N-C7N-N7N	-2.09	119.61	122.58

There are no chirality outliers.

All (7) torsion outliers are listed below:

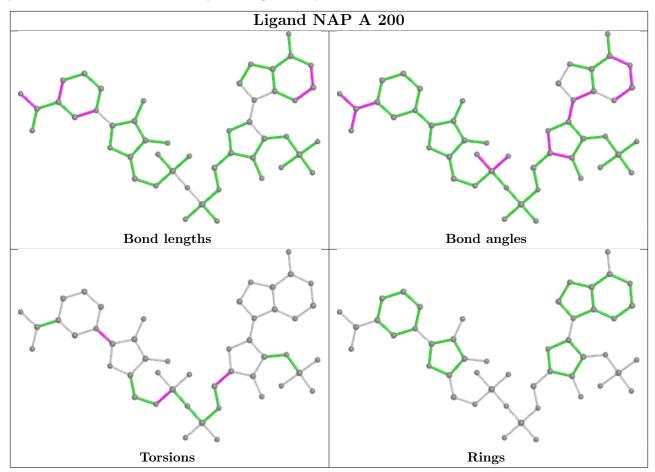
Mol	Chain	Res	Type	Atoms
2	А	200	NAP	C5D-O5D-PN-O1N
2	А	200	NAP	O4D-C1D-N1N-C2N
2	А	200	NAP	O4D-C1D-N1N-C6N
2	А	200	NAP	C2D-C1D-N1N-C6N
3	С	191	PEG	C4-C3-O2-C2
2	А	200	NAP	O4B-C4B-C5B-O5B
3	С	191	PEG	O2-C3-C4-O4

There are no ring outliers.

No monomer is involved in short contacts.

The following is a two-dimensional graphical depiction of Mogul quality analysis of bond lengths, bond angles, torsion angles, and ring geometry for all instances of the Ligand of Interest. In addition, ligands with molecular weight > 250 and outliers as shown on the validation Tables will also be included. For torsion angles, if less then 5% of the Mogul distribution of torsion angles is within 10 degrees of the torsion angle in question, then that torsion angle is considered an outlier. Any bond that is central to one or more torsion angles identified as an outlier by Mogul will be highlighted in the graph. For rings, the root-mean-square deviation (RMSD) between the ring in question and similar rings identified by Mogul is calculated over all ring torsion angles. If the average RMSD is greater than 60 degrees and the minimal RMSD between the ring in question and any Mogul-identified rings is also greater than 60 degrees, then that ring is considered an outlier. The outliers are highlighted in purple. The color gray indicates Mogul did not find sufficient





equivalents in the CSD to analyse the geometry.

5.7 Other polymers (i)

There are no such residues in this entry.

5.8 Polymer linkage issues (i)

There are no chain breaks in this entry.



6 Fit of model and data (i)

6.1 Protein, DNA and RNA chains (i)

In the following table, the column labelled '#RSRZ> 2' contains the number (and percentage) of RSRZ outliers, followed by percent RSRZ outliers for the chain as percentile scores relative to all X-ray entries and entries of similar resolution. The OWAB column contains the minimum, median, 95^{th} percentile and maximum values of the occupancy-weighted average B-factor per residue. The column labelled 'Q< 0.9' lists the number of (and percentage) of residues with an average occupancy less than 0.9.

Mol	Chain	Analysed	$\langle RSRZ \rangle$	$\#RSRZ{>}2$		$\mathbf{OWAB}(\mathbf{A}^2)$	Q < 0.9	
1	А	184/209~(88%)	-0.24	3 (1%)	72	71	10, 15, 27, 36	0
1	В	201/209~(96%)	-0.47	2(0%)	82	82	8, 13, 22, 40	0
1	С	184/209~(88%)	-0.62	1 (0%)	91	90	7, 11, 22, 35	0
All	All	569/627~(90%)	-0.44	6 (1%)	80	80	7, 13, 24, 40	0

All (6) RSRZ outliers are listed below:

Mol	Chain	Res	Type	RSRZ
1	В	-15	ASP	3.7
1	В	-16	SER	2.6
1	А	79	TRP	2.5
1	С	37	THR	2.4
1	А	77	ASP	2.3
1	А	146	ALA	2.2

6.2 Non-standard residues in protein, DNA, RNA chains (i)

There are no non-standard protein/DNA/RNA residues in this entry.

6.3 Carbohydrates (i)

There are no monosaccharides in this entry.

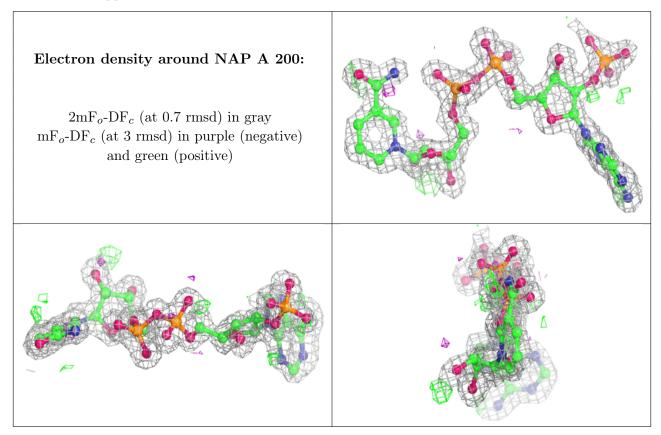
6.4 Ligands (i)

In the following table, the Atoms column lists the number of modelled atoms in the group and the number defined in the chemical component dictionary. The B-factors column lists the minimum, median, 95^{th} percentile and maximum values of B factors of atoms in the group. The column labelled 'Q< 0.9' lists the number of atoms with occupancy less than 0.9.



Mol	Type	Chain	Res	Atoms	RSCC	RSR	$\mathbf{B} ext{-factors}(\mathrm{\AA}^2)$	Q<0.9
3	PEG	С	191	7/7	0.78	0.20	20,31,39,40	7
2	NAP	А	200	48/48	0.93	0.10	10,17,33,39	48

The following is a graphical depiction of the model fit to experimental electron density of all instances of the Ligand of Interest. In addition, ligands with molecular weight > 250 and outliers as shown on the geometry validation Tables will also be included. Each fit is shown from different orientation to approximate a three-dimensional view.



6.5 Other polymers (i)

There are no such residues in this entry.

