

wwPDB X-ray Structure Validation Summary Report (i)

Feb 6, 2024 – 11:21 AM EST

PDB ID : 2ANE

Title: Crystal structure of N-terminal domain of E.Coli Lon Protease

Authors: Li, M.; Rasulova, F.; Melnikov, E.E.; Rotanova, T.V.; Gustchina, A.; Maurizi,

M.R.; Wlodawer, A.

Deposited on : 2005-08-11

Resolution : 2.03 Å(reported)

This is a wwPDB X-ray Structure Validation Summary Report for a publicly released PDB entry.

We welcome your comments at validation@mail.wwpdb.org
A user guide is available at

https://www.wwpdb.org/validation/2017/XrayValidationReportHelp with specific help available everywhere you see the (i) symbol.

The types of validation reports are described at http://www.wwpdb.org/validation/2017/FAQs#types.

The following versions of software and data (see references (1)) were used in the production of this report:

MolProbity: 4.02b-467 Xtriage (Phenix): 1.13

EDS: 2.36

Percentile statistics : 20191225.v01 (using entries in the PDB archive December 25th 2019)

 $Refmac \quad : \quad 5.8.0158$

CCP4 : 7.0.044 (Gargrove)

Ideal geometry (proteins) : Engh & Huber (2001) Ideal geometry (DNA, RNA) : Parkinson et al. (1996)

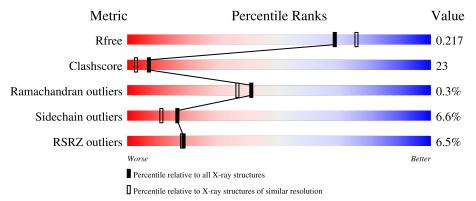
Validation Pipeline (wwPDB-VP) : 2.36

1 Overall quality at a glance (i)

The following experimental techniques were used to determine the structure: X-RAY DIFFRACTION

The reported resolution of this entry is 2.03 Å.

Percentile scores (ranging between 0-100) for global validation metrics of the entry are shown in the following graphic. The table shows the number of entries on which the scores are based.



Metric	Whole archive $(\# \mathrm{Entries})$	$\begin{array}{c} {\rm Similar\ resolution} \\ (\#{\rm Entries},{\rm resolution\ range}({\rm \AA})) \end{array}$
R_{free}	130704	10434 (2.04-2.00)
Clashscore	141614	11643 (2.04-2.00)
Ramachandran outliers	138981	11493 (2.04-2.00)
Sidechain outliers	138945	11492 (2.04-2.00)
RSRZ outliers	127900	10220 (2.04-2.00)

The table below summarises the geometric issues observed across the polymeric chains and their fit to the electron density. The red, orange, yellow and green segments of the lower bar indicate the fraction of residues that contain outliers for >=3, 2, 1 and 0 types of geometric quality criteria respectively. A grey segment represents the fraction of residues that are not modelled. The numeric value for each fraction is indicated below the corresponding segment, with a dot representing fractions <=5% The upper red bar (where present) indicates the fraction of residues that have poor fit to the electron density. The numeric value is given above the bar.

Mol	Chain	Length	Quality of chain					
1	A	125	60%	23% • • 12%				
1	В	125	50%	34% • 14%				
1	С	125	5%	31% • 14%				
1	D	125	55%	30% • 12%				
1	Е	125	49%	35% · 12%				



Continued from previous page...

Mol	Chain	Length	Quality of chain					
1	F	125	51%	32%	5%	12%		
1	G	125	67%	18%		12%		
1	Н	125	54%	30%	.:	13%		



2 Entry composition (i)

There are 2 unique types of molecules in this entry. The entry contains 7334 atoms, of which 0 are hydrogens and 0 are deuteriums.

In the tables below, the ZeroOcc column contains the number of atoms modelled with zero occupancy, the AltConf column contains the number of residues with at least one atom in alternate conformation and the Trace column contains the number of residues modelled with at most 2 atoms.

• Molecule 1 is a protein called ATP-dependent protease La.

Mol	Chain	Residues		At	oms			ZeroOcc	AltConf	Trace
1	A	110	Total	С	N	О	S	0	0	0
1	A	110	848	540	146	157	5	0	U	0
1	В	108	Total	С	N	О	S	0	0	0
1	Ъ	100	829	528	141	155	5	0	U	0
1	С	108	Total	С	N	О	S	0	0	0
1		100	829	528	141	155	5	0	U	U
1	D	110	Total	С	N	О	S	0	0	0
1	D	110	848	540	146	157	5	0		
1	Е	110	Total	С	N	О	S	0	0	0
1	l Li	110	848	540	146	157	5	0	0	
1	F	110	Total	С	N	О	S	0	0	0
1	I.	110	848	540	146	157	5	0	0	
1	G	110	Total	С	N	О	S	0	0	0
1	G	110	848	540	146	157	5	0	0	
1	Н	100	Total	С	N	О	S	0	0	0
1	11	109	843	537	145	156	5		0	U

There are 56 discrepancies between the modelled and reference sequences:

Chain	Residue	Modelled	Actual	Comment	Reference
A	-6	MET	-	cloning artifact	UNP P0A9M0
A	-5	HIS	-	expression tag	UNP P0A9M0
A	-4	HIS	-	expression tag	UNP P0A9M0
A	-3	HIS	-	expression tag	UNP P0A9M0
A	-2	HIS	-	expression tag	UNP P0A9M0
A	-1	HIS	-	expression tag	UNP P0A9M0
A	0	HIS	-	expression tag	UNP P0A9M0
В	-6	MET	-	cloning artifact	UNP P0A9M0
В	-5	HIS	-	expression tag	UNP P0A9M0
В	-4	HIS	-	expression tag	UNP P0A9M0
В	-3	HIS	-	expression tag	UNP P0A9M0
В	-2	HIS	-	expression tag	UNP P0A9M0
В	-1	HIS	-	expression tag	UNP P0A9M0



 $Continued\ from\ previous\ page...$

B	Chain	Residue	Modelled Modelled	Actual	Comment	Reference
C -5 HIS - expression tag UNP P0A9M0 C -4 HIS - expression tag UNP P0A9M0 C -3 HIS - expression tag UNP P0A9M0 C -2 HIS - expression tag UNP P0A9M0 C -1 HIS - expression tag UNP P0A9M0 D -6 MET - cloning artifact UNP P0A9M0 D -6 MET - cloning artifact UNP P0A9M0 D -5 HIS - expression tag UNP P0A9M0 D -4 HIS - expression tag UNP P0A9M0 D -3 HIS - expression tag UNP P0A9M0 D -1 HIS - expression tag UNP P0A9M0 D -1 HIS - expression tag UNP P0A9M0 E -6 MET - cloning artifact UNP P0A9M0 E -5 HIS - expression tag UNP P0A9M0 E -4 HIS<	В	0	HIS	-	expression tag	UNP P0A9M0
C -4 HIS - expression tag UNP P0A9M0 C -3 HIS - expression tag UNP P0A9M0 C -2 HIS - expression tag UNP P0A9M0 C -1 HIS - expression tag UNP P0A9M0 D -6 MET - cloning artifact UNP P0A9M0 D -5 HIS - expression tag UNP P0A9M0 D -4 HIS - expression tag UNP P0A9M0 D -3 HIS - expression tag UNP P0A9M0 D -2 HIS - expression tag UNP P0A9M0 D -1 HIS - expression tag UNP P0A9M0 D 0 HIS - expression tag UNP P0A9M0 E -6 MET - cloning artifact UNP P0A9M0 E -5 HIS - expression tag UNP P0A9M0 E -4 HIS - expression tag UNP P0A9M0 E -3 HIS <td>С</td> <td>-6</td> <td>MET</td> <td>-</td> <td>cloning artifact</td> <td>UNP P0A9M0</td>	С	-6	MET	-	cloning artifact	UNP P0A9M0
C -3 HIS - expression tag UNP P0A9M0 C -2 HIS - expression tag UNP P0A9M0 C -1 HIS - expression tag UNP P0A9M0 C 0 HIS - expression tag UNP P0A9M0 D -6 MET - cloning artifact UNP P0A9M0 D -5 HIS - expression tag UNP P0A9M0 D -4 HIS - expression tag UNP P0A9M0 D -3 HIS - expression tag UNP P0A9M0 D -1 HIS - expression tag UNP P0A9M0 D -1 HIS - expression tag UNP P0A9M0 E -6 MET - cloning artifact UNP P0A9M0 E -5 HIS - expression tag UNP P0A9M0 E -4 HIS - expression tag UNP P0A9M0 E -3 HIS - expression tag UNP P0A9M0 E -1 HIS <td>С</td> <td>-5</td> <td>HIS</td> <td>-</td> <td>expression tag</td> <td>UNP P0A9M0</td>	С	-5	HIS	-	expression tag	UNP P0A9M0
C -2 HIS - expression tag UNP P0A9M0 C -1 HIS - expression tag UNP P0A9M0 C 0 HIS - expression tag UNP P0A9M0 D -6 MET - cloning artifact UNP P0A9M0 D -5 HIS - expression tag UNP P0A9M0 D -4 HIS - expression tag UNP P0A9M0 D -3 HIS - expression tag UNP P0A9M0 D -2 HIS - expression tag UNP P0A9M0 D -1 HIS - expression tag UNP P0A9M0 E -6 MET - cloning artifact UNP P0A9M0 E -5 HIS - expression tag UNP P0A9M0 E -4 HIS - expression tag UNP P0A9M0 E -4 HIS - expression tag UNP P0A9M0 E -3 HIS - expression tag UNP P0A9M0 E -1 HIS <td>С</td> <td>-4</td> <td>HIS</td> <td>-</td> <td>expression tag</td> <td>UNP P0A9M0</td>	С	-4	HIS	-	expression tag	UNP P0A9M0
C -1 HIS - expression tag UNP P0A9M0 C 0 HIS - expression tag UNP P0A9M0 D -6 MET - cloning artifact UNP P0A9M0 D -5 HIS - expression tag UNP P0A9M0 D -4 HIS - expression tag UNP P0A9M0 D -3 HIS - expression tag UNP P0A9M0 D -1 HIS - expression tag UNP P0A9M0 D 0 HIS - expression tag UNP P0A9M0 E -6 MET - cloning artifact UNP P0A9M0 E -5 HIS - expression tag UNP P0A9M0 E -4 HIS - expression tag UNP P0A9M0 E -3 HIS - expression tag UNP P0A9M0 E -1 HIS - expression tag UNP P0A9M0 <td>С</td> <td>-3</td> <td>HIS</td> <td>-</td> <td>expression tag</td> <td>UNP P0A9M0</td>	С	-3	HIS	-	expression tag	UNP P0A9M0
C 0 HIS - expression tag UNP P0A9M0 D -6 MET - cloning artifact UNP P0A9M0 D -5 HIS - expression tag UNP P0A9M0 D -4 HIS - expression tag UNP P0A9M0 D -3 HIS - expression tag UNP P0A9M0 D -1 HIS - expression tag UNP P0A9M0 D 0 HIS - expression tag UNP P0A9M0 E -6 MET - cloning artifact UNP P0A9M0 E -5 HIS - expression tag UNP P0A9M0 E -4 HIS - expression tag UNP P0A9M0 E -3 HIS - expression tag UNP P0A9M0 E -1 HIS - expression tag UNP P0A9M0 E -1 HIS - expression tag UNP P0A9M0 <td>С</td> <td>-2</td> <td>HIS</td> <td>-</td> <td>expression tag</td> <td>UNP P0A9M0</td>	С	-2	HIS	-	expression tag	UNP P0A9M0
D	С	-1	HIS	-	expression tag	UNP P0A9M0
D	С	0	HIS	-	expression tag	UNP P0A9M0
D	D	-6	MET	-	cloning artifact	UNP P0A9M0
D	D	-5	HIS	-	expression tag	UNP P0A9M0
D	D	-4	HIS	-	expression tag	UNP P0A9M0
D	D	-3	HIS	-	expression tag	UNP P0A9M0
D 0 HIS - expression tag UNP P0A9M0 E -6 MET - cloning artifact UNP P0A9M0 E -5 HIS - expression tag UNP P0A9M0 E -4 HIS - expression tag UNP P0A9M0 E -3 HIS - expression tag UNP P0A9M0 E -2 HIS - expression tag UNP P0A9M0 E -1 HIS - expression tag UNP P0A9M0 E 0 HIS - expression tag UNP P0A9M0 F -6 MET - cloning artifact UNP P0A9M0 F -5 HIS - expression tag UNP P0A9M0 F -4 HIS - expression tag UNP P0A9M0 F -3 HIS - expression tag UNP P0A9M0 F -1 HIS - expression tag UNP P0A9M0 <td>D</td> <td>-2</td> <td>HIS</td> <td>-</td> <td>expression tag</td> <td>UNP P0A9M0</td>	D	-2	HIS	-	expression tag	UNP P0A9M0
E -6 MET - cloning artifact UNP P0A9M0 E -5 HIS - expression tag UNP P0A9M0 E -4 HIS - expression tag UNP P0A9M0 E -3 HIS - expression tag UNP P0A9M0 E -2 HIS - expression tag UNP P0A9M0 E -1 HIS - expression tag UNP P0A9M0 E 0 HIS - expression tag UNP P0A9M0 F -6 MET - cloning artifact UNP P0A9M0 F -5 HIS - expression tag UNP P0A9M0 F -4 HIS - expression tag UNP P0A9M0 F -3 HIS - expression tag UNP P0A9M0 F -1 HIS - expression tag UNP P0A9M0 F 0 HIS - expression tag UNP P0A9M0 <td>D</td> <td>-1</td> <td>HIS</td> <td>-</td> <td>expression tag</td> <td>UNP P0A9M0</td>	D	-1	HIS	-	expression tag	UNP P0A9M0
E -5 HIS - expression tag UNP P0A9M0 E -4 HIS - expression tag UNP P0A9M0 E -3 HIS - expression tag UNP P0A9M0 E -2 HIS - expression tag UNP P0A9M0 E -1 HIS - expression tag UNP P0A9M0 E -0 HIS - expression tag UNP P0A9M0 F -6 MET - cloning artifact UNP P0A9M0 F -5 HIS - expression tag UNP P0A9M0 F -4 HIS - expression tag UNP P0A9M0 F -3 HIS - expression tag UNP P0A9M0 F -2 HIS - expression tag UNP P0A9M0 F -1 HIS - expression tag UNP P0A9M0 G -6 MET - cxpression tag UNP P0A9M0 <td>D</td> <td>0</td> <td>HIS</td> <td>-</td> <td>expression tag</td> <td>UNP P0A9M0</td>	D	0	HIS	-	expression tag	UNP P0A9M0
E -4 HIS - expression tag UNP P0A9M0 E -3 HIS - expression tag UNP P0A9M0 E -2 HIS - expression tag UNP P0A9M0 E -1 HIS - expression tag UNP P0A9M0 E -1 HIS - expression tag UNP P0A9M0 E -1 HIS - expression tag UNP P0A9M0 F -6 MET - cloning artifact UNP P0A9M0 F -5 HIS - expression tag UNP P0A9M0 F -3 HIS - expression tag UNP P0A9M0 F -2 HIS - expression tag UNP P0A9M0 F -1 HIS - expression tag UNP P0A9M0 F -1 HIS - expression tag UNP P0A9M0 G -6 MET - cloning artifact UNP P0A9M0 G -5 HIS - expression tag UNP P0A9M0 G -4 HIS - expression tag UNP P0A9M0 G -3 HIS - expression tag UNP P0A9M0 G -3 HIS - expression tag UNP P0A9M0 G -1 HIS - expression tag UNP P0A9M0 G -2 HIS - expression tag UNP P0A9M0 G -1 HIS - expression tag UNP P0A9M0 G -1 HIS - expression tag UNP P0A9M0 H -6 MET - cloning artifact UNP P0A9M0 H -6 MET - cloning artifact UNP P0A9M0 H -6 MET - cloning artifact UNP P0A9M0 H -7 HIS - expression tag UNP P0A9M0 H -8 HIS - expression tag UNP P0A9M0 H -9 HIS - expression tag UNP P0A9M0	Е	-6	MET	-	cloning artifact	UNP P0A9M0
E -3 HIS - expression tag UNP P0A9M0 E -2 HIS - expression tag UNP P0A9M0 E -1 HIS - expression tag UNP P0A9M0 E 0 HIS - expression tag UNP P0A9M0 F -6 MET - cloning artifact UNP P0A9M0 F -5 HIS - expression tag UNP P0A9M0 F -3 HIS - expression tag UNP P0A9M0 F -2 HIS - expression tag UNP P0A9M0 F -1 HIS - expression tag UNP P0A9M0 F -1 HIS - expression tag UNP P0A9M0 F -1 HIS - expression tag UNP P0A9M0 G -6 MET - cloning artifact UNP P0A9M0 G -5 HIS - expression tag UNP P0A9M0 G -4 HIS - expression tag UNP P0A9M0 G -3 HIS - expression tag UNP P0A9M0 G -3 HIS - expression tag UNP P0A9M0 G -1 HIS - expression tag UNP P0A9M0 G -1 HIS - expression tag UNP P0A9M0 G -1 HIS - expression tag UNP P0A9M0 H -6 MET - cloning artifact UNP P0A9M0 H -6 MET - cloning artifact UNP P0A9M0 H -6 MET - cloning artifact UNP P0A9M0 H -7 HIS - expression tag UNP P0A9M0	Е	-5	HIS	-	expression tag	UNP P0A9M0
E -2 HIS - expression tag UNP P0A9M0 E -1 HIS - expression tag UNP P0A9M0 E 0 HIS - expression tag UNP P0A9M0 F -6 MET - cloning artifact UNP P0A9M0 F -5 HIS - expression tag UNP P0A9M0 F -4 HIS - expression tag UNP P0A9M0 F -3 HIS - expression tag UNP P0A9M0 F -2 HIS - expression tag UNP P0A9M0 F -1 HIS - expression tag UNP P0A9M0 G -6 MET - cloning artifact UNP P0A9M0 G -5 HIS - expression tag UNP P0A9M0 G -3 HIS - expression tag UNP P0A9M0 G -1 HIS - expression tag UNP P0A9M0 <td>Е</td> <td>-4</td> <td>HIS</td> <td>-</td> <td>expression tag</td> <td>UNP P0A9M0</td>	Е	-4	HIS	-	expression tag	UNP P0A9M0
E -1 HIS - expression tag UNP P0A9M0 E 0 HIS - expression tag UNP P0A9M0 F -6 MET - cloning artifact UNP P0A9M0 F -5 HIS - expression tag UNP P0A9M0 F -4 HIS - expression tag UNP P0A9M0 F -3 HIS - expression tag UNP P0A9M0 F -2 HIS - expression tag UNP P0A9M0 F -1 HIS - expression tag UNP P0A9M0 F 0 HIS - expression tag UNP P0A9M0 G -6 MET - cloning artifact UNP P0A9M0 G -5 HIS - expression tag UNP P0A9M0 G -4 HIS - expression tag UNP P0A9M0 G -3 HIS - expression tag UNP P0A9M0 G -3 HIS - expression tag UNP P0A9M0 G -1 HIS - expression tag UNP P0A9M0 G -2 HIS - expression tag UNP P0A9M0 G -1 HIS - expression tag UNP P0A9M0 H -6 MET - cloning artifact UNP P0A9M0 H -6 MET - cloning artifact UNP P0A9M0 H -7 HIS - expression tag UNP P0A9M0 H -8 HIS - expression tag UNP P0A9M0 H -9 HIS - expression tag UNP P0A9M0	Е	-3	HIS	-	expression tag	UNP P0A9M0
E 0 HIS - expression tag UNP P0A9M0 F -6 MET - cloning artifact UNP P0A9M0 F -5 HIS - expression tag UNP P0A9M0 F -4 HIS - expression tag UNP P0A9M0 F -3 HIS - expression tag UNP P0A9M0 F -2 HIS - expression tag UNP P0A9M0 F -1 HIS - expression tag UNP P0A9M0 G -6 MET - cloning artifact UNP P0A9M0 G -5 HIS - expression tag UNP P0A9M0 G -4 HIS - expression tag UNP P0A9M0 G -3 HIS - expression tag UNP P0A9M0 G -1 HIS - expression tag UNP P0A9M0 G 0 HIS - expression tag UNP P0A9M0 <td>Е</td> <td>-2</td> <td>HIS</td> <td>-</td> <td>expression tag</td> <td>UNP P0A9M0</td>	Е	-2	HIS	-	expression tag	UNP P0A9M0
F -6 MET - cloning artifact UNP P0A9M0 F -5 HIS - expression tag UNP P0A9M0 F -4 HIS - expression tag UNP P0A9M0 F -3 HIS - expression tag UNP P0A9M0 F -2 HIS - expression tag UNP P0A9M0 F -1 HIS - expression tag UNP P0A9M0 F 0 HIS - expression tag UNP P0A9M0 G -6 MET - cloning artifact UNP P0A9M0 G -4 HIS - expression tag UNP P0A9M0 G -3 HIS - expression tag UNP P0A9M0 G -1 HIS - expression tag UNP P0A9M0 G 0 HIS - expression tag UNP P0A9M0 H -6 MET - cloning artifact UNP P0A9M0 </td <td>Е</td> <td>-1</td> <td>HIS</td> <td>-</td> <td>expression tag</td> <td>UNP P0A9M0</td>	Е	-1	HIS	-	expression tag	UNP P0A9M0
F -5 HIS - expression tag UNP P0A9M0 F -4 HIS - expression tag UNP P0A9M0 F -3 HIS - expression tag UNP P0A9M0 F -2 HIS - expression tag UNP P0A9M0 F -1 HIS - expression tag UNP P0A9M0 G -6 MET - cloning artifact UNP P0A9M0 G -5 HIS - expression tag UNP P0A9M0 G -3 HIS - expression tag UNP P0A9M0 G -3 HIS - expression tag UNP P0A9M0 G -1 HIS - expression tag UNP P0A9M0 G 0 HIS - expression tag UNP P0A9M0 H -6 MET - cloning artifact UNP P0A9M0 H -5 HIS - expression tag UNP P0A9M0 <td>Е</td> <td>0</td> <td>HIS</td> <td>-</td> <td>expression tag</td> <td>UNP P0A9M0</td>	Е	0	HIS	-	expression tag	UNP P0A9M0
F -5 HIS - expression tag UNP P0A9M0 F -4 HIS - expression tag UNP P0A9M0 F -3 HIS - expression tag UNP P0A9M0 F -2 HIS - expression tag UNP P0A9M0 F -1 HIS - expression tag UNP P0A9M0 G -6 MET - cloning artifact UNP P0A9M0 G -5 HIS - expression tag UNP P0A9M0 G -3 HIS - expression tag UNP P0A9M0 G -3 HIS - expression tag UNP P0A9M0 G -1 HIS - expression tag UNP P0A9M0 G 0 HIS - expression tag UNP P0A9M0 H -6 MET - cloning artifact UNP P0A9M0 H -5 HIS - expression tag UNP P0A9M0 <td>F</td> <td>-6</td> <td>MET</td> <td>-</td> <td>cloning artifact</td> <td>UNP P0A9M0</td>	F	-6	MET	-	cloning artifact	UNP P0A9M0
F -3 HIS - expression tag UNP P0A9M0 F -2 HIS - expression tag UNP P0A9M0 F -1 HIS - expression tag UNP P0A9M0 F 0 HIS - expression tag UNP P0A9M0 G -6 MET - cloning artifact UNP P0A9M0 G -5 HIS - expression tag UNP P0A9M0 G -4 HIS - expression tag UNP P0A9M0 G -3 HIS - expression tag UNP P0A9M0 G -1 HIS - expression tag UNP P0A9M0 G 0 HIS - expression tag UNP P0A9M0 H -5 HIS - expression tag UNP P0A9M0 H -4 HIS - expression tag UNP P0A9M0 H -3 HIS - expression tag UNP P0A9M0	F	-5	HIS	-		UNP P0A9M0
F -2 HIS - expression tag UNP P0A9M0 F -1 HIS - expression tag UNP P0A9M0 F 0 HIS - expression tag UNP P0A9M0 G -6 MET - cloning artifact UNP P0A9M0 G -5 HIS - expression tag UNP P0A9M0 G -4 HIS - expression tag UNP P0A9M0 G -3 HIS - expression tag UNP P0A9M0 G -1 HIS - expression tag UNP P0A9M0 G 0 HIS - expression tag UNP P0A9M0 H -5 HIS - expression tag UNP P0A9M0 H -4 HIS - expression tag UNP P0A9M0 H -3 HIS - expression tag UNP P0A9M0 H -2 HIS - expression tag UNP P0A9M0	F	-4	HIS	-	expression tag	UNP P0A9M0
F -1 HIS - expression tag UNP P0A9M0 F 0 HIS - expression tag UNP P0A9M0 G -6 MET - cloning artifact UNP P0A9M0 G -5 HIS - expression tag UNP P0A9M0 G -4 HIS - expression tag UNP P0A9M0 G -3 HIS - expression tag UNP P0A9M0 G -1 HIS - expression tag UNP P0A9M0 G 0 HIS - expression tag UNP P0A9M0 H -6 MET - cloning artifact UNP P0A9M0 H -5 HIS - expression tag UNP P0A9M0 H -4 HIS - expression tag UNP P0A9M0 H -3 HIS - expression tag UNP P0A9M0 H -2 HIS - expression tag UNP P0A9M0 <td>F</td> <td>-3</td> <td>HIS</td> <td>-</td> <td>expression tag</td> <td>UNP P0A9M0</td>	F	-3	HIS	-	expression tag	UNP P0A9M0
F 0 HIS - expression tag UNP P0A9M0 G -6 MET - cloning artifact UNP P0A9M0 G -5 HIS - expression tag UNP P0A9M0 G -4 HIS - expression tag UNP P0A9M0 G -3 HIS - expression tag UNP P0A9M0 G -2 HIS - expression tag UNP P0A9M0 G 0 HIS - expression tag UNP P0A9M0 H -6 MET - cloning artifact UNP P0A9M0 H -5 HIS - expression tag UNP P0A9M0 H -4 HIS - expression tag UNP P0A9M0 H -3 HIS - expression tag UNP P0A9M0 H -2 HIS - expression tag UNP P0A9M0	F	-2	HIS	-	expression tag	UNP P0A9M0
G -6 MET - cloning artifact UNP P0A9M0 G -5 HIS - expression tag UNP P0A9M0 G -4 HIS - expression tag UNP P0A9M0 G -3 HIS - expression tag UNP P0A9M0 G -2 HIS - expression tag UNP P0A9M0 G -1 HIS - expression tag UNP P0A9M0 G 0 HIS - expression tag UNP P0A9M0 H -6 MET - cloning artifact UNP P0A9M0 H -5 HIS - expression tag UNP P0A9M0 H -4 HIS - expression tag UNP P0A9M0 H -3 HIS - expression tag UNP P0A9M0 H -3 HIS - expression tag UNP P0A9M0 H -3 HIS - expression tag UNP P0A9M0 H -2 HIS - expression tag UNP P0A9M0	F	-1	HIS	-	expression tag	UNP P0A9M0
G -5 HIS - expression tag UNP P0A9M0 G -4 HIS - expression tag UNP P0A9M0 G -3 HIS - expression tag UNP P0A9M0 G -2 HIS - expression tag UNP P0A9M0 G -1 HIS - expression tag UNP P0A9M0 G 0 HIS - expression tag UNP P0A9M0 H -6 MET - expression tag UNP P0A9M0 H -4 HIS - expression tag UNP P0A9M0 H -3 HIS - expression tag UNP P0A9M0 H -2 HIS - expression tag UNP P0A9M0	F	0	HIS	-	expression tag	UNP P0A9M0
G -4 HIS - expression tag UNP P0A9M0 G -3 HIS - expression tag UNP P0A9M0 G -2 HIS - expression tag UNP P0A9M0 G -1 HIS - expression tag UNP P0A9M0 G 0 HIS - expression tag UNP P0A9M0 H -6 MET - cloning artifact UNP P0A9M0 H -5 HIS - expression tag UNP P0A9M0 H -3 HIS - expression tag UNP P0A9M0 H -2 HIS - expression tag UNP P0A9M0	G	-6	MET	-	cloning artifact	UNP P0A9M0
G -3 HIS - expression tag UNP P0A9M0 G -2 HIS - expression tag UNP P0A9M0 G -1 HIS - expression tag UNP P0A9M0 G 0 HIS - expression tag UNP P0A9M0 H -6 MET - cloning artifact UNP P0A9M0 H -5 HIS - expression tag UNP P0A9M0 H -4 HIS - expression tag UNP P0A9M0 H -3 HIS - expression tag UNP P0A9M0 H -3 HIS - expression tag UNP P0A9M0 H -2 HIS - expression tag UNP P0A9M0	G	-5	HIS	-	expression tag	UNP P0A9M0
G -2 HIS - expression tag UNP P0A9M0 G -1 HIS - expression tag UNP P0A9M0 G 0 HIS - expression tag UNP P0A9M0 H -6 MET - cloning artifact UNP P0A9M0 H -5 HIS - expression tag UNP P0A9M0 H -4 HIS - expression tag UNP P0A9M0 H -3 HIS - expression tag UNP P0A9M0 H -2 HIS - expression tag UNP P0A9M0	G	-4	HIS	-	expression tag	UNP P0A9M0
G -1 HIS - expression tag UNP P0A9M0 G 0 HIS - expression tag UNP P0A9M0 H -6 MET - cloning artifact UNP P0A9M0 H -5 HIS - expression tag UNP P0A9M0 H -4 HIS - expression tag UNP P0A9M0 H -3 HIS - expression tag UNP P0A9M0 H -2 HIS - expression tag UNP P0A9M0 H -2 HIS - expression tag UNP P0A9M0	G	-3	HIS	-	expression tag	UNP P0A9M0
G 0 HIS - expression tag UNP P0A9M0 H -6 MET - cloning artifact UNP P0A9M0 H -5 HIS - expression tag UNP P0A9M0 H -4 HIS - expression tag UNP P0A9M0 H -3 HIS - expression tag UNP P0A9M0 H -2 HIS - expression tag UNP P0A9M0	G	-2	HIS	-	expression tag	UNP P0A9M0
H -6 MET - cloning artifact UNP P0A9M0 H -5 HIS - expression tag UNP P0A9M0 H -4 HIS - expression tag UNP P0A9M0 H -3 HIS - expression tag UNP P0A9M0 H -2 HIS - expression tag UNP P0A9M0	G	-1	HIS	-	expression tag	UNP P0A9M0
H -6 MET - cloning artifact UNP P0A9M0 H -5 HIS - expression tag UNP P0A9M0 H -4 HIS - expression tag UNP P0A9M0 H -3 HIS - expression tag UNP P0A9M0 H -2 HIS - expression tag UNP P0A9M0	G	0	HIS	-	expression tag	UNP P0A9M0
H -5 HIS - expression tag UNP P0A9M0 H -4 HIS - expression tag UNP P0A9M0 H -3 HIS - expression tag UNP P0A9M0 H -2 HIS - expression tag UNP P0A9M0	Н	-6	MET	-	cloning artifact	UNP P0A9M0
H -4 HIS - expression tag UNP P0A9M0 H -3 HIS - expression tag UNP P0A9M0 H -2 HIS - expression tag UNP P0A9M0	Н	-5	HIS	-	~	UNP P0A9M0
H -3 HIS - expression tag UNP P0A9M0 H -2 HIS - expression tag UNP P0A9M0	Н	-4	HIS	-	1 0	UNP P0A9M0
H -2 HIS - expression tag UNP P0A9M0	Н	-3		-	expression tag	UNP P0A9M0
	Н	-2	HIS	-		UNP P0A9M0
H -1 HIS - expression tag UNP P0A9M0	Н	-1	HIS	-	expression tag	UNP P0A9M0



 $Continued\ from\ previous\ page...$

Chain	Residue	Modelled	Actual	Comment	Reference
Н	0	HIS	-	expression tag	UNP P0A9M0

• Molecule 2 is water.

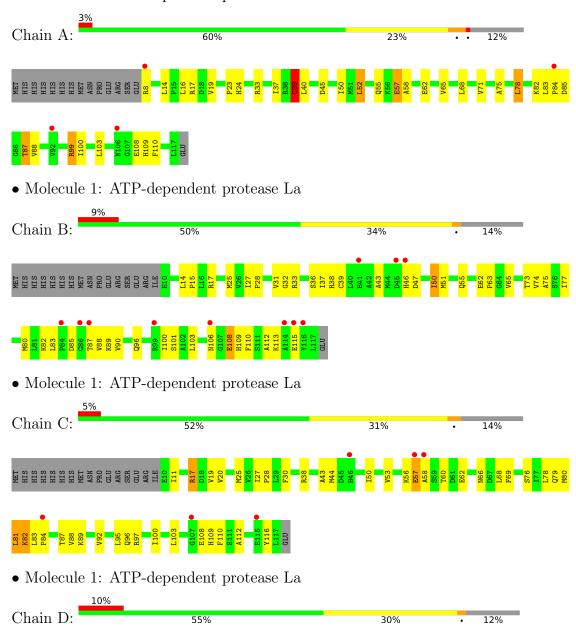
Mol	Chain	Residues	Atoms	ZeroOcc	AltConf
2	A	85	Total O 85 85	0	0
2	В	55	Total O 55 55	0	0
2	С	60	Total O 60 60	0	0
2	D	62	Total O 62 62	0	0
2	E	72	Total O 72 72	0	0
2	F	99	Total O 99 99	0	0
2	G	92	Total O 92 92	0	0
2	Н	68	Total O 68 68	0	0



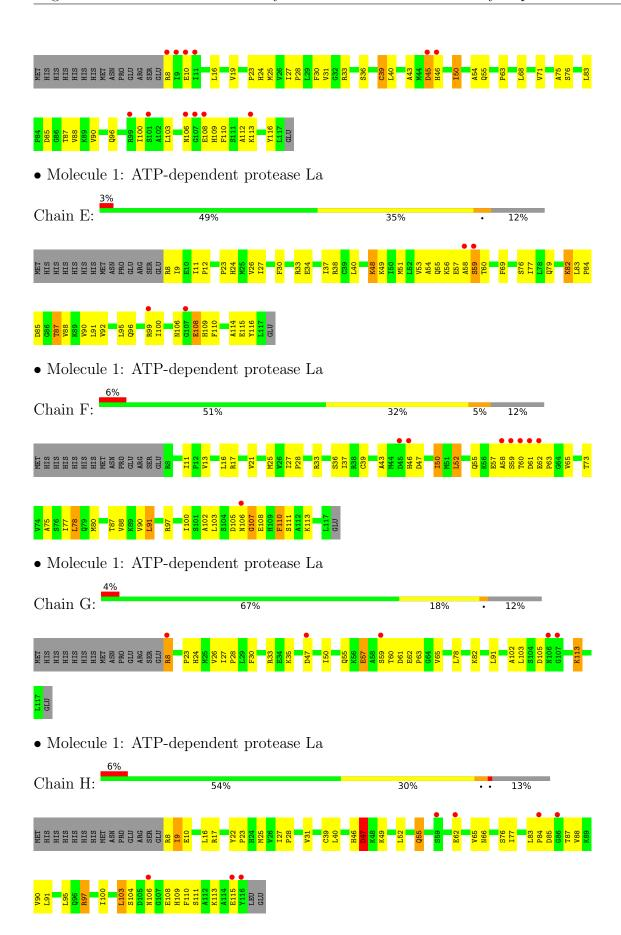
3 Residue-property plots (i)

These plots are drawn for all protein, RNA, DNA and oligosaccharide chains in the entry. The first graphic for a chain summarises the proportions of the various outlier classes displayed in the second graphic. The second graphic shows the sequence view annotated by issues in geometry and electron density. Residues are color-coded according to the number of geometric quality criteria for which they contain at least one outlier: green = 0, yellow = 1, orange = 2 and red = 3 or more. A red dot above a residue indicates a poor fit to the electron density (RSRZ > 2). Stretches of 2 or more consecutive residues without any outlier are shown as a green connector. Residues present in the sample, but not in the model, are shown in grey.

• Molecule 1: ATP-dependent protease La









4 Data and refinement statistics (i)

Property	Value	Source
Space group	P 1 21 1	Depositor
Cell constants	90.61Å 53.45Å 111.97Å	Depositor
a, b, c, α , β , γ	90.00° 107.50° 90.00°	Depositor
Resolution (Å)	50.00 - 2.03	Depositor
rtesolution (A)	37.77 - 2.03	EDS
% Data completeness	(Not available) (50.00-2.03)	Depositor
(in resolution range)	96.3 (37.77-2.03)	EDS
R_{merge}	(Not available)	Depositor
R_{sym}	0.04	Depositor
$< I/\sigma(I) > 1$	1.33 (at 2.03Å)	Xtriage
Refinement program	CNS	Depositor
P. P.	0.212 , 0.268	Depositor
R, R_{free}	0.216 , 0.217	DCC
R_{free} test set	3210 reflections (5.04%)	wwPDB-VP
Wilson B-factor (Å ²)	37.2	Xtriage
Anisotropy	0.428	Xtriage
Bulk solvent $k_{sol}(e/Å^3)$, $B_{sol}(Å^2)$	0.33, 49.5	EDS
L-test for twinning ²	$ < L >=0.49, < L^2>=0.33$	Xtriage
Estimated twinning fraction	No twinning to report.	Xtriage
F_o, F_c correlation	0.96	EDS
Total number of atoms	7334	wwPDB-VP
Average B, all atoms (Å ²)	41.0	wwPDB-VP

Xtriage's analysis on translational NCS is as follows: The largest off-origin peak in the Patterson function is 5.25% of the height of the origin peak. No significant pseudotranslation is detected.

²Theoretical values of <|L|>, $<L^2>$ for acentric reflections are 0.5, 0.333 respectively for untwinned datasets, and 0.375, 0.2 for perfectly twinned datasets.



¹Intensities estimated from amplitudes.

5 Model quality (i)

5.1 Standard geometry (i)

The Z score for a bond length (or angle) is the number of standard deviations the observed value is removed from the expected value. A bond length (or angle) with |Z| > 5 is considered an outlier worth inspection. RMSZ is the root-mean-square of all Z scores of the bond lengths (or angles).

Mol	Chain	Bo	nd lengths	Bond angles		
IVIOI	Chain	RMSZ # Z > 5		RMSZ	# Z > 5	
1	A	0.77	1/861~(0.1%)	0.87	0/1165	
1	В	0.63	0/842	0.81	0/1140	
1	С	0.66	0/842	0.88	1/1140 (0.1%)	
1	D	0.61	1/861 (0.1%)	0.80	1/1165 (0.1%)	
1	Е	0.75	0/861	0.87	0/1165	
1	F	0.67	0/861	0.86	0/1165	
1	G	0.74	0/861	0.89	1/1165 (0.1%)	
1	Н	0.73	0/856	0.96	1/1158 (0.1%)	
All	All	0.70	$2/6845 \ (0.0\%)$	0.87	4/9263 (0.0%)	

All (2) bond length outliers are listed below:

Mol	Chain	Res	Type	Atoms	Z	Observed(Å)	$\operatorname{Ideal}(ext{\AA})$
1	A	39	CYS	CB-SG	-5.63	1.72	1.81
1	D	39	CYS	CB-SG	-5.54	1.72	1.81

All (4) bond angle outliers are listed below:

Mol	Chain	Res	Type	Atoms	\mathbf{Z}	$Observed(^o)$	$\mathrm{Ideal}(^{o})$
1	Н	47	ASP	CB-CG-OD1	-7.94	111.16	118.30
1	G	113	LYS	N-CA-C	-6.63	93.09	111.00
1	С	17	ARG	NE-CZ-NH2	-5.47	117.57	120.30
1	D	33	ARG	NE-CZ-NH2	-5.16	117.72	120.30

There are no chirality outliers.

There are no planarity outliers.

5.2 Too-close contacts (i)

In the following table, the Non-H and H(model) columns list the number of non-hydrogen atoms and hydrogen atoms in the chain respectively. The H(added) column lists the number of hydrogen



atoms added and optimized by MolProbity. The Clashes column lists the number of clashes within the asymmetric unit, whereas Symm-Clashes lists symmetry-related clashes.

Mol	Chain	Non-H	H(model)	H(added)	Clashes	Symm-Clashes
1	A	848	0	878	44	1
1	В	829	0	854	50	0
1	С	829	0	854	48	0
1	D	848	0	878	36	0
1	Е	848	0	878	48	0
1	F	848	0	878	54	0
1	G	848	0	878	22	0
1	Н	843	0	876	32	0
2	A	85	0	0	16	0
2	В	55	0	0	15	0
2	С	60	0	0	7	0
2	D	62	0	0	9	0
2	Ε	72	0	0	7	0
2	F	99	0	0	15	0
2	G	92	0	0	7	0
2	Н	68	0	0	7	0
All	All	7334	0	6974	311	1

The all-atom clashscore is defined as the number of clashes found per 1000 atoms (including hydrogen atoms). The all-atom clashscore for this structure is 23.

The worst 5 of 311 close contacts within the same asymmetric unit are listed below, sorted by their clash magnitude.

Atom-1	Atom-2	$egin{aligned} ext{Interatomic} \ ext{distance} & (ext{Å}) \end{aligned}$	$egin{aligned} \operatorname{Clash} \ \operatorname{overlap}\ (ext{Å}) \end{aligned}$
1:H:25:MET:SD	1:H:25:MET:CE	2.04	1.43
1:G:60:THR:HG22	1:G:62:GLU:H	1.07	1.14
1:E:106:ASN:HD21	1:E:108:GLU:HB2	1.25	1.00
1:C:30:PHE:CE2	1:C:87:THR:HG21	1.98	0.99
1:C:60:THR:HG22	1:C:62:GLU:H	1.29	0.98

All (1) symmetry-related close contacts are listed below. The label for Atom-2 includes the symmetry operator and encoded unit-cell translations to be applied.

Atom-1	Atom-2	$egin{array}{c} ext{Interatomic} \ ext{distance} \ (ext{Å}) \end{array}$	$egin{aligned} \operatorname{Clash} \ \operatorname{overlap}\ (ext{Å}) \end{aligned}$
1:A:45:ASP:OD2	1:A:99:ARG:NH1[2_646]	2.19	0.01



5.3 Torsion angles (i)

5.3.1 Protein backbone (i)

In the following table, the Percentiles column shows the percent Ramachandran outliers of the chain as a percentile score with respect to all X-ray entries followed by that with respect to entries of similar resolution.

The Analysed column shows the number of residues for which the backbone conformation was analysed, and the total number of residues.

Mol	Chain	Analysed	Favoured	Allowed	Outliers	Perce	entiles
1	A	108/125 (86%)	103 (95%)	4 (4%)	1 (1%)	17	10
1	В	106/125 (85%)	99 (93%)	7 (7%)	0	100	100
1	\mathbf{C}	106/125~(85%)	99 (93%)	7 (7%)	0	100	100
1	D	108/125 (86%)	101 (94%)	6 (6%)	1 (1%)	17	10
1	E	108/125~(86%)	101 (94%)	7 (6%)	0	100	100
1	F	108/125 (86%)	103 (95%)	4 (4%)	1 (1%)	17	10
1	G	108/125~(86%)	105 (97%)	3 (3%)	0	100	100
1	Н	107/125 (86%)	102 (95%)	5 (5%)	0	100	100
All	All	859/1000 (86%)	813 (95%)	43 (5%)	3 (0%)	41	36

All (3) Ramachandran outliers are listed below:

Mol	Chain	Res	Type
1	A	57	GLU
1	D	46	HIS
1	F	107	GLY

5.3.2 Protein sidechains (i)

In the following table, the Percentiles column shows the percent sidechain outliers of the chain as a percentile score with respect to all X-ray entries followed by that with respect to entries of similar resolution.

The Analysed column shows the number of residues for which the sidechain conformation was analysed, and the total number of residues.

Mol	Chain	Analysed	Rotameric	Outliers	Percentiles
1	A	94/110 (86%)	87 (93%)	7 (7%)	13 8
1	В	92/110 (84%)	90 (98%)	2 (2%)	52 53



Continued from previous page...

Mol	Chain	Analysed	Rotameric	Outliers	Percentiles
1	С	92/110 (84%)	87 (95%)	5 (5%)	22 17
1	D	94/110 (86%)	91 (97%)	3 (3%)	39 37
1	Е	94/110 (86%)	87 (93%)	7 (7%)	13 8
1	F	94/110 (86%)	87 (93%)	7 (7%)	13 8
1	G	94/110 (86%)	86 (92%)	8 (8%)	10 6
1	Н	94/110 (86%)	84 (89%)	10 (11%)	6 3
All	All	748/880 (85%)	699 (93%)	49 (7%)	16 11

5 of 49 residues with a non-rotameric sidechain are listed below:

Mol	Chain	Res	Type
1	F	91	LEU
1	G	50	ILE
1	F	97	ARG
1	G	23	PRO
1	G	78	LEU

Sometimes sidechains can be flipped to improve hydrogen bonding and reduce clashes. 5 of 24 such sidechains are listed below:

Mol	Chain	Res	Type
1	Е	106	ASN
1	F	96	GLN
1	F	24	HIS
1	F	106	ASN
1	В	55	GLN

5.3.3 RNA (i)

There are no RNA molecules in this entry.

5.4 Non-standard residues in protein, DNA, RNA chains (i)

There are no non-standard protein/DNA/RNA residues in this entry.

5.5 Carbohydrates (i)

There are no monosaccharides in this entry.



5.6 Ligand geometry (i)

There are no ligands in this entry.

5.7 Other polymers (i)

There are no such residues in this entry.

5.8 Polymer linkage issues (i)

There are no chain breaks in this entry.



6 Fit of model and data (i)

6.1 Protein, DNA and RNA chains (i)

In the following table, the column labelled '#RSRZ>2' contains the number (and percentage) of RSRZ outliers, followed by percent RSRZ outliers for the chain as percentile scores relative to all X-ray entries and entries of similar resolution. The OWAB column contains the minimum, median, 95^{th} percentile and maximum values of the occupancy-weighted average B-factor per residue. The column labelled 'Q< 0.9' lists the number of (and percentage) of residues with an average occupancy less than 0.9.

Mol	Chain	Analysed	<rsrz></rsrz>	# RSRZ > 2	$OWAB(A^2)$	Q < 0.9
1	A	110/125~(88%)	0.32	4 (3%) 42 42	22, 32, 53, 73	0
1	В	108/125~(86%)	0.43	11 (10%) 6 6	25, 41, 65, 76	0
1	С	108/125 (86%)	0.35	6 (5%) 24 23	28, 39, 61, 73	0
1	D	110/125 (88%)	0.48	12 (10%) 5 5	28, 42, 68, 78	0
1	E	110/125 (88%)	0.22	4 (3%) 42 42	21, 37, 59, 87	0
1	F	110/125 (88%)	0.32	8 (7%) 15 14	24, 37, 81, 105	0
1	G	110/125 (88%)	0.06	5 (4%) 33 32	22, 34, 56, 65	0
1	Н	109/125 (87%)	0.22	7 (6%) 19 18	21, 35, 66, 80	0
All	All	875/1000 (87%)	0.30	57 (6%) 18 18	21, 38, 65, 105	0

The worst 5 of 57 RSRZ outliers are listed below:

Mol	Chain	Res	Type	RSRZ
1	Н	116	TYR	7.0
1	Н	106	ASN	5.7
1	D	9	ILE	5.4
1	F	60	THR	4.6
1	F	106	ASN	4.5

6.2 Non-standard residues in protein, DNA, RNA chains (i)

There are no non-standard protein/DNA/RNA residues in this entry.

6.3 Carbohydrates (i)

There are no monosaccharides in this entry.



6.4 Ligands (i)

There are no ligands in this entry.

6.5 Other polymers (i)

There are no such residues in this entry.

