

wwPDB X-ray Structure Validation Summary Report (i)

Dec 17, 2023 – 10:37 am GMT

PDB ID : 4CVZ

Title : COMPLEX OF A B21 CHICKEN MHC CLASS I MOLECULE AND A

10MER CHICKEN PEPTIDE

Authors: Chappell, P.E.; Roversi, P.; Harrison, M.C.; Mears, L.E.; Kaufman, J.F.; Lea,

S.M.

Deposited on : 2014-03-31

Resolution : 2.39 Å(reported)

This is a wwPDB X-ray Structure Validation Summary Report for a publicly released PDB entry.

We welcome your comments at validation@mail.wwpdb.org
A user guide is available at
https://www.wwpdb.org/validation/2017/XrayValidationReportHelp
with specific help available everywhere you see the (i) symbol.

The types of validation reports are described at http://www.wwpdb.org/validation/2017/FAQs#types.

The following versions of software and data (see references (1)) were used in the production of this report:

MolProbity : 4.02b-467

Mogul : 1.8.4, CSD as541be (2020)

Xtriage (Phenix) : 1.13

EDS : 2.36

Percentile statistics : 20191225.v01 (using entries in the PDB archive December 25th 2019)

 $Refmac \quad : \quad 5.8.0158$

CCP4 : 7.0.044 (Gargrove)

Ideal geometry (proteins) : Engh & Huber (2001) Ideal geometry (DNA, RNA) : Parkinson et al. (1996)

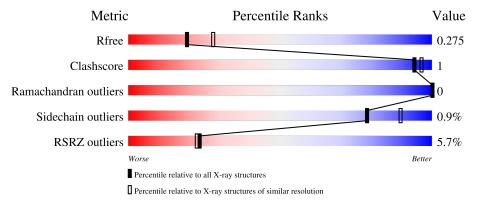
Validation Pipeline (wwPDB-VP) : 2.36

1 Overall quality at a glance (i)

The following experimental techniques were used to determine the structure: X-RAY DIFFRACTION

The reported resolution of this entry is 2.39 Å.

Percentile scores (ranging between 0-100) for global validation metrics of the entry are shown in the following graphic. The table shows the number of entries on which the scores are based.



Metric	Whole archive $(\# \mathrm{Entries})$	Similar resolution $(\#\text{Entries, resolution range}(\mathring{A}))$		
R_{free}	130704	3907 (2.40-2.40)		
Clashscore	141614	4398 (2.40-2.40)		
Ramachandran outliers	138981	4318 (2.40-2.40)		
Sidechain outliers	138945	4319 (2.40-2.40)		
RSRZ outliers	127900	3811 (2.40-2.40)		

The table below summarises the geometric issues observed across the polymeric chains and their fit to the electron density. The red, orange, yellow and green segments of the lower bar indicate the fraction of residues that contain outliers for >=3, 2, 1 and 0 types of geometric quality criteria respectively. A grey segment represents the fraction of residues that are not modelled. The numeric value for each fraction is indicated below the corresponding segment, with a dot representing fractions <=5% The upper red bar (where present) indicates the fraction of residues that have poor fit to the electron density. The numeric value is given above the bar.

Mol	Chain	Length	Quality of chain	
1	A	329	80%	16%
2	В	98	7% 94%	5% •
3	С	10	10%	



2 Entry composition (i)

There are 5 unique types of molecules in this entry. The entry contains 3145 atoms, of which 0 are hydrogens and 0 are deuteriums.

In the tables below, the ZeroOcc column contains the number of atoms modelled with zero occupancy, the AltConf column contains the number of residues with at least one atom in alternate conformation and the Trace column contains the number of residues modelled with at most 2 atoms.

• Molecule 1 is a protein called MAJOR HISTOCOMPATIBILITY COMPLEX CLASS I GLY-COPROTEIN HAPLOTYPE B21.

\mathbf{Mol}	Chain	Residues	Atoms			ZeroOcc	AltConf	Trace		
1	A	277	Total 2214	C 1386	N 402	O 418	S 8	0	0	0

There are 38 discrepancies between the modelled and reference sequences:

A 271 ARG - expression tag UNP Q95601 A 272 SER - expression tag UNP Q95601 A 273 GLY - expression tag UNP Q95601 A 274 GLY - expression tag UNP Q95601 A 275 GLY - expression tag UNP Q95601 A 276 LEU - expression tag UNP Q95601 A 277 ASN - expression tag UNP Q95601 A 278 ASP - expression tag UNP Q95601 A 279 ILE - expression tag UNP Q95601 A 280 PHE - expression tag UNP Q95601 A 281 GLU - expression tag UNP Q95601 A 283 GLN - expression tag UNP Q95601 A 284 LYS - expression tag UNP	Chain	Residue	Modelled	Actual	Comment	Reference
A 273 GLY - expression tag UNP Q95601 A 274 GLY - expression tag UNP Q95601 A 275 GLY - expression tag UNP Q95601 A 276 LEU - expression tag UNP Q95601 A 277 ASN - expression tag UNP Q95601 A 278 ASP - expression tag UNP Q95601 A 279 ILE - expression tag UNP Q95601 A 280 PHE - expression tag UNP Q95601 A 281 GLU - expression tag UNP Q95601 A 282 ALA - expression tag UNP Q95601 A 283 GLN - expression tag UNP Q95601 A 284 LYS - expression tag UNP Q95601 A 285 ILE - expression tag UNP Q95601 A 286 GLU - expression tag UNP Q95601 A 287 TRP - expression tag UNP Q95601 A 288 HIS - expression tag UNP Q95601 A 289 GLU - expression tag UNP Q95601 A 289 GLU - expression tag UNP Q95601 A 290 ASN - expression tag UNP Q95601 A 291 SER - expression tag UNP Q95601 A 292 SER - expression tag UNP Q95601 A 293 SER - expression tag UNP Q95601 A 294 VAL - expression tag UNP Q95601 A 295 ASP - expression tag UNP Q95601	A	271	ARG	-	expression tag	UNP Q95601
A 274 GLY - expression tag UNP Q95601 A 276 LEU - expression tag UNP Q95601 A 277 ASN - expression tag UNP Q95601 A 278 ASP - expression tag UNP Q95601 A 279 ILE - expression tag UNP Q95601 A 280 PHE - expression tag UNP Q95601 A 281 GLU - expression tag UNP Q95601 A 282 ALA - expression tag UNP Q95601 A 283 GLN - expression tag UNP Q95601 A 284 LYS - expression tag UNP Q95601 A 285 ILE - expression tag UNP Q95601 A 286 GLU - expression tag UNP Q95601 A 287 TRP - expression tag UNP Q95601 A 288 HIS - expression tag UNP Q95601 A 289 GLU - expression tag UNP Q95601 A 289 GLU - expression tag UNP Q95601 A 290 ASN - expression tag UNP Q95601 A 291 SER - expression tag UNP Q95601 A 292 SER - expression tag UNP Q95601 A 293 SER - expression tag UNP Q95601 A 294 VAL - expression tag UNP Q95601 A 295 ASP - expression tag UNP Q95601	A	272	SER	_	expression tag	UNP Q95601
A 275 GLY - expression tag UNP Q95601 A 276 LEU - expression tag UNP Q95601 A 277 ASN - expression tag UNP Q95601 A 278 ASP - expression tag UNP Q95601 A 279 ILE - expression tag UNP Q95601 A 280 PHE - expression tag UNP Q95601 A 281 GLU - expression tag UNP Q95601 A 282 ALA - expression tag UNP Q95601 A 283 GLN - expression tag UNP Q95601 A 284 LYS - expression tag UNP Q95601 A 285 ILE - expression tag UNP Q95601 A 286 GLU - expression tag UNP Q95601 A 287 TRP - expression tag UNP Q95601 A 288 HIS - expression tag UNP Q95601 A 289 GLU - expression tag UNP Q95601 A 290 ASN - expression tag UNP Q95601 A 291 SER - expression tag UNP Q95601 A 292 SER - expression tag UNP Q95601 A 293 SER - expression tag UNP Q95601 A 294 VAL - expression tag UNP Q95601 A 295 ASP - expression tag UNP Q95601	A	273	GLY	-	expression tag	UNP Q95601
A 276 LEU - expression tag UNP Q95601 A 277 ASN - expression tag UNP Q95601 A 278 ASP - expression tag UNP Q95601 A 279 ILE - expression tag UNP Q95601 A 280 PHE - expression tag UNP Q95601 A 281 GLU - expression tag UNP Q95601 A 282 ALA - expression tag UNP Q95601 A 283 GLN - expression tag UNP Q95601 A 284 LYS - expression tag UNP Q95601 A 285 ILE - expression tag UNP Q95601 A 286 GLU - expression tag UNP Q95601 A 287 TRP - expression tag UNP Q95601 A 288 HIS - expression tag UNP Q95601 A 289 GLU - expression tag UNP Q95601 A 289 GLU - expression tag UNP Q95601 A 290 ASN - expression tag UNP Q95601 A 291 SER - expression tag UNP Q95601 A 292 SER - expression tag UNP Q95601 A 293 SER - expression tag UNP Q95601 A 294 VAL - expression tag UNP Q95601 A 295 ASP - expression tag UNP Q95601	A	274	GLY	-	expression tag	UNP Q95601
A 277 ASN - expression tag UNP Q95601 A 278 ASP - expression tag UNP Q95601 A 279 ILE - expression tag UNP Q95601 A 280 PHE - expression tag UNP Q95601 A 281 GLU - expression tag UNP Q95601 A 282 ALA - expression tag UNP Q95601 A 283 GLN - expression tag UNP Q95601 A 284 LYS - expression tag UNP Q95601 A 285 ILE - expression tag UNP Q95601 A 286 GLU - expression tag UNP Q95601 A 287 TRP - expression tag UNP Q95601 A 288 HIS - expression tag UNP Q95601 A 289 GLU - expression tag UNP Q95601 A 290 ASN - expression tag UNP Q95601 A 291 SER - expression tag UNP Q95601 A 292 SER - expression tag UNP Q95601 A 293 SER - expression tag UNP Q95601 A 294 VAL - expression tag UNP Q95601 A 295 ASP - expression tag UNP Q95601	A	275	GLY	-	expression tag	UNP Q95601
A 278 ASP - expression tag UNP Q95601 A 279 ILE - expression tag UNP Q95601 A 280 PHE - expression tag UNP Q95601 A 281 GLU - expression tag UNP Q95601 A 282 ALA - expression tag UNP Q95601 A 283 GLN - expression tag UNP Q95601 A 284 LYS - expression tag UNP Q95601 A 285 ILE - expression tag UNP Q95601 A 286 GLU - expression tag UNP Q95601 A 287 TRP - expression tag UNP Q95601 A 289 GLU - expression tag UNP Q95601 A 290 ASN - expression tag UNP Q95601 A 291 SER - expression tag UNP	A	276	LEU	-	expression tag	UNP Q95601
A 279 ILE - expression tag UNP Q95601 A 280 PHE - expression tag UNP Q95601 A 281 GLU - expression tag UNP Q95601 A 282 ALA - expression tag UNP Q95601 A 283 GLN - expression tag UNP Q95601 A 284 LYS - expression tag UNP Q95601 A 285 ILE - expression tag UNP Q95601 A 286 GLU - expression tag UNP Q95601 A 287 TRP - expression tag UNP Q95601 A 289 GLU - expression tag UNP Q95601 A 290 ASN - expression tag UNP Q95601 A 291 SER - expression tag UNP Q95601 A 292 SER - expression tag UNP	A	277	ASN	-	expression tag	UNP Q95601
A 280 PHE - expression tag UNP Q95601 A 281 GLU - expression tag UNP Q95601 A 282 ALA - expression tag UNP Q95601 A 283 GLN - expression tag UNP Q95601 A 284 LYS - expression tag UNP Q95601 A 285 ILE - expression tag UNP Q95601 A 286 GLU - expression tag UNP Q95601 A 287 TRP - expression tag UNP Q95601 A 288 HIS - expression tag UNP Q95601 A 289 GLU - expression tag UNP Q95601 A 291 SER - expression tag UNP Q95601 A 292 SER - expression tag UNP Q95601 A 293 SER - expression tag UNP	A	278	ASP	-	expression tag	UNP Q95601
A 281 GLU - expression tag UNP Q95601 A 282 ALA - expression tag UNP Q95601 A 283 GLN - expression tag UNP Q95601 A 284 LYS - expression tag UNP Q95601 A 285 ILE - expression tag UNP Q95601 A 286 GLU - expression tag UNP Q95601 A 287 TRP - expression tag UNP Q95601 A 288 HIS - expression tag UNP Q95601 A 289 GLU - expression tag UNP Q95601 A 290 ASN - expression tag UNP Q95601 A 291 SER - expression tag UNP Q95601 A 292 SER - expression tag UNP Q95601 A 293 SER - expression tag UNP	A	279	ILE	-	expression tag	UNP Q95601
A 282 ALA - expression tag UNP Q95601 A 283 GLN - expression tag UNP Q95601 A 284 LYS - expression tag UNP Q95601 A 285 ILE - expression tag UNP Q95601 A 286 GLU - expression tag UNP Q95601 A 287 TRP - expression tag UNP Q95601 A 288 HIS - expression tag UNP Q95601 A 289 GLU - expression tag UNP Q95601 A 289 GLU - expression tag UNP Q95601 A 290 ASN - expression tag UNP Q95601 A 291 SER - expression tag UNP Q95601 A 292 SER - expression tag UNP Q95601 A 293 SER - expression tag UNP Q95601 A 294 VAL - expression tag UNP Q95601 A 295 ASP - expression tag UNP Q95601	A	280	PHE	-	expression tag	UNP Q95601
A 283 GLN - expression tag UNP Q95601 A 284 LYS - expression tag UNP Q95601 A 285 ILE - expression tag UNP Q95601 A 286 GLU - expression tag UNP Q95601 A 287 TRP - expression tag UNP Q95601 A 288 HIS - expression tag UNP Q95601 A 289 GLU - expression tag UNP Q95601 A 290 ASN - expression tag UNP Q95601 A 291 SER - expression tag UNP Q95601 A 292 SER - expression tag UNP Q95601 A 293 SER - expression tag UNP Q95601 A 294 VAL - expression tag UNP Q95601 A 295 ASP - expression tag UNP Q95601	A	281	GLU	-	expression tag	UNP Q95601
A 284 LYS - expression tag UNP Q95601 A 285 ILE - expression tag UNP Q95601 A 286 GLU - expression tag UNP Q95601 A 287 TRP - expression tag UNP Q95601 A 288 HIS - expression tag UNP Q95601 A 289 GLU - expression tag UNP Q95601 A 290 ASN - expression tag UNP Q95601 A 291 SER - expression tag UNP Q95601 A 292 SER - expression tag UNP Q95601 A 293 SER - expression tag UNP Q95601 A 294 VAL - expression tag UNP Q95601 A 295 ASP - expression tag UNP Q95601	A	282	ALA	-	expression tag	UNP Q95601
A 285 ILE - expression tag UNP Q95601 A 286 GLU - expression tag UNP Q95601 A 287 TRP - expression tag UNP Q95601 A 288 HIS - expression tag UNP Q95601 A 289 GLU - expression tag UNP Q95601 A 290 ASN - expression tag UNP Q95601 A 291 SER - expression tag UNP Q95601 A 292 SER - expression tag UNP Q95601 A 293 SER - expression tag UNP Q95601 A 294 VAL - expression tag UNP Q95601 A 295 ASP - expression tag UNP Q95601	A	283	GLN	-	expression tag	UNP Q95601
A 286 GLU - expression tag UNP Q95601 A 287 TRP - expression tag UNP Q95601 A 288 HIS - expression tag UNP Q95601 A 289 GLU - expression tag UNP Q95601 A 290 ASN - expression tag UNP Q95601 A 291 SER - expression tag UNP Q95601 A 292 SER - expression tag UNP Q95601 A 293 SER - expression tag UNP Q95601 A 294 VAL - expression tag UNP Q95601 A 295 ASP - expression tag UNP Q95601	A	284	LYS	-	expression tag	UNP Q95601
A 287 TRP - expression tag UNP Q95601 A 288 HIS - expression tag UNP Q95601 A 289 GLU - expression tag UNP Q95601 A 290 ASN - expression tag UNP Q95601 A 291 SER - expression tag UNP Q95601 A 292 SER - expression tag UNP Q95601 A 293 SER - expression tag UNP Q95601 A 294 VAL - expression tag UNP Q95601 A 295 ASP - expression tag UNP Q95601	A	285	ILE	-	expression tag	UNP Q95601
A 288 HIS - expression tag UNP Q95601 A 289 GLU - expression tag UNP Q95601 A 290 ASN - expression tag UNP Q95601 A 291 SER - expression tag UNP Q95601 A 292 SER - expression tag UNP Q95601 A 293 SER - expression tag UNP Q95601 A 294 VAL - expression tag UNP Q95601 A 295 ASP - expression tag UNP Q95601	A	286	GLU	-	expression tag	UNP Q95601
A 289 GLU - expression tag UNP Q95601 A 290 ASN - expression tag UNP Q95601 A 291 SER - expression tag UNP Q95601 A 292 SER - expression tag UNP Q95601 A 293 SER - expression tag UNP Q95601 A 294 VAL - expression tag UNP Q95601 A 295 ASP - expression tag UNP Q95601	A	287	TRP	-	expression tag	UNP Q95601
A 290 ASN - expression tag UNP Q95601 A 291 SER - expression tag UNP Q95601 A 292 SER - expression tag UNP Q95601 A 293 SER - expression tag UNP Q95601 A 294 VAL - expression tag UNP Q95601 A 295 ASP - expression tag UNP Q95601	A	288	HIS	-	expression tag	UNP Q95601
A 291 SER - expression tag UNP Q95601 A 292 SER - expression tag UNP Q95601 A 293 SER - expression tag UNP Q95601 A 294 VAL - expression tag UNP Q95601 A 295 ASP - expression tag UNP Q95601	A	289	GLU	-	expression tag	UNP Q95601
A 292 SER - expression tag UNP Q95601 A 293 SER - expression tag UNP Q95601 A 294 VAL - expression tag UNP Q95601 A 295 ASP - expression tag UNP Q95601	A	290	ASN	-	expression tag	UNP Q95601
A 293 SER - expression tag UNP Q95601 A 294 VAL - expression tag UNP Q95601 A 295 ASP - expression tag UNP Q95601	A	291	SER	-	expression tag	UNP Q95601
A 294 VAL - expression tag UNP Q95601 A 295 ASP - expression tag UNP Q95601	A	292	SER	-	expression tag	UNP Q95601
A 295 ASP - expression tag UNP Q95601	A	293	SER	-	expression tag	UNP Q95601
1 0	A	294	VAL	-	expression tag	UNP Q95601
A 296 LYS - expression tag UNP Q95601	A	295	ASP	-	expression tag	UNP Q95601
	A	296	LYS	-	expression tag	UNP Q95601

Continued on next page...



Continued from previous page...

Chain	Residue	Modelled	Actual	Comment	Reference
A	297	LEU	=	expression tag	UNP Q95601
A	298	ALA	ı	expression tag	UNP Q95601
A	299	ALA	-	expression tag	UNP Q95601
A	300	ALA	-	expression tag	UNP Q95601
A	301	LEU	-	expression tag	UNP Q95601
A	302	GLU	ı	expression tag	UNP Q95601
A	303	HIS	-	expression tag	UNP Q95601
A	304	HIS	-	expression tag	UNP Q95601
A	305	HIS	-	expression tag	UNP Q95601
A	306	HIS	-	expression tag	UNP Q95601
A	307	HIS	-	expression tag	UNP Q95601
A	308	HIS	-	expression tag	UNP Q95601

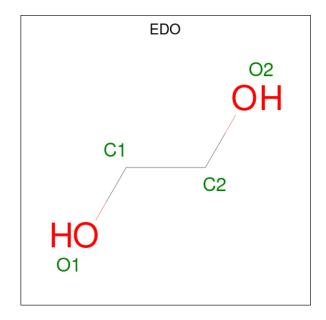
• Molecule 2 is a protein called BETA-2-MICROGLOBULIN.

Mol	Chain	Residues	Atoms					ZeroOcc	AltConf	Trace
2	В	97	Total 771	C 495	N 125	O 146	S 5	0	0	0

• Molecule 3 is a protein called PEPTIDE.

Mol	Chain	Residues	Atoms				ZeroOcc	AltConf	Trace
3	С	10	Total 94	C 60	N 14	O 20	0	0	0

 \bullet Molecule 4 is 1,2-ETHANEDIOL (three-letter code: EDO) (formula: $\mathrm{C_2H_6O_2}).$





Mol	Chain	Residues	Atoms	ZeroOcc	AltConf
4	A	1	Total C O 4 2 2	0	0
4	A	1	Total C O 4 2 2	0	0
4	В	1	Total C O 4 2 2	0	0
4	В	1	Total C O 4 2 2	0	0
4	В	1	Total C O 4 2 2	0	0
4	В	1	Total C O 4 2 2	0	0

• Molecule 5 is water.

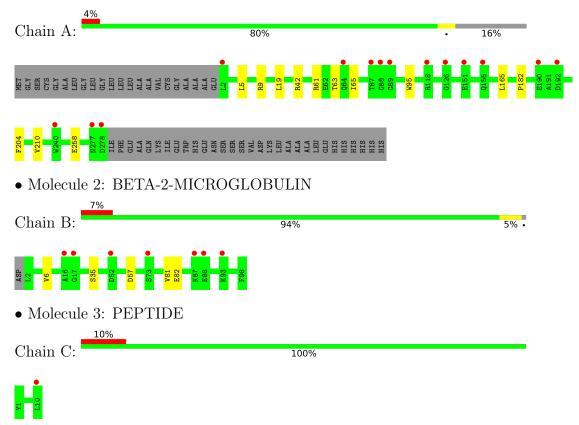
Mol	Chain	Residues	Atoms	ZeroOcc	AltConf
5	A	25	Total O 25 25	0	0
5	В	16	Total O 16 16	0	0
5	С	1	Total O 1 1	0	0



3 Residue-property plots (i)

These plots are drawn for all protein, RNA, DNA and oligosaccharide chains in the entry. The first graphic for a chain summarises the proportions of the various outlier classes displayed in the second graphic. The second graphic shows the sequence view annotated by issues in geometry and electron density. Residues are color-coded according to the number of geometric quality criteria for which they contain at least one outlier: green = 0, yellow = 1, orange = 2 and red = 3 or more. A red dot above a residue indicates a poor fit to the electron density (RSRZ > 2). Stretches of 2 or more consecutive residues without any outlier are shown as a green connector. Residues present in the sample, but not in the model, are shown in grey.

• Molecule 1: MAJOR HISTOCOMPATIBILITY COMPLEX CLASS I GLYCOPROTEIN HAPLOTYPE B21





4 Data and refinement statistics (i)

Property	Value	Source
Space group	P 21 21 21	Depositor
Cell constants	60.52Å 69.03Å 93.74Å	Depositor
a, b, c, α , β , γ	90.00° 90.00° 90.00°	Depositor
Resolution (Å)	50.84 - 2.39	Depositor
resolution (A)	50.84 - 2.39	EDS
% Data completeness	99.8 (50.84-2.39)	Depositor
(in resolution range)	99.8 (50.84-2.39)	EDS
R_{merge}	0.15	Depositor
R_{sym}	(Not available)	Depositor
$< I/\sigma(I) > 1$	2.12 (at 2.39Å)	Xtriage
Refinement program	BUSTER 2.11.4	Depositor
D D.	0.258 , 0.269	Depositor
R, R_{free}	0.267 , 0.275	DCC
R_{free} test set	811 reflections (5.04%)	wwPDB-VP
Wilson B-factor (Å ²)	30.5	Xtriage
Anisotropy	0.306	Xtriage
Bulk solvent $k_{sol}(e/Å^3)$, $B_{sol}(Å^2)$	0.38, 35.5	EDS
L-test for twinning ²	$ < L > = 0.48, < L^2> = 0.31$	Xtriage
Estimated twinning fraction	No twinning to report.	Xtriage
F_o, F_c correlation	0.89	EDS
Total number of atoms	3145	wwPDB-VP
Average B, all atoms $(Å^2)$	30.0	wwPDB-VP

Xtriage's analysis on translational NCS is as follows: The largest off-origin peak in the Patterson function is 4.79% of the height of the origin peak. No significant pseudotranslation is detected.

²Theoretical values of <|L|>, $<L^2>$ for acentric reflections are 0.5, 0.333 respectively for untwinned datasets, and 0.375, 0.2 for perfectly twinned datasets.



¹Intensities estimated from amplitudes.

5 Model quality (i)

5.1 Standard geometry (i)

Bond lengths and bond angles in the following residue types are not validated in this section: EDO

The Z score for a bond length (or angle) is the number of standard deviations the observed value is removed from the expected value. A bond length (or angle) with |Z| > 5 is considered an outlier worth inspection. RMSZ is the root-mean-square of all Z scores of the bond lengths (or angles).

Mol	Chain	Bond	lengths	Bond angles		
IVIOI		RMSZ	# Z > 5	RMSZ	# Z > 5	
1	A	0.36	0/2273	0.54	0/3088	
2	В	0.37	0/796	0.55	0/1081	
3	С	0.38	0/95	0.67	0/124	
All	All	0.36	0/3164	0.55	0/4293	

There are no bond length outliers.

There are no bond angle outliers.

There are no chirality outliers.

There are no planarity outliers.

5.2 Too-close contacts (i)

In the following table, the Non-H and H(model) columns list the number of non-hydrogen atoms and hydrogen atoms in the chain respectively. The H(added) column lists the number of hydrogen atoms added and optimized by MolProbity. The Clashes column lists the number of clashes within the asymmetric unit, whereas Symm-Clashes lists symmetry-related clashes.

Mol	Chain	Non-H	H(model)	H(added)	Clashes	Symm-Clashes
1	A	2214	0	2095	6	0
2	В	771	0	730	2	0
3	С	94	0	88	0	0
4	A	8	0	12	1	0
4	В	16	0	24	0	0
5	A	25	0	0	0	0
5	В	16	0	0	0	0
5	С	1	0	0	0	0
All	All	3145	0	2949	8	0

The all-atom clashscore is defined as the number of clashes found per 1000 atoms (including



hydrogen atoms). The all-atom clashscore for this structure is 1.

The worst 5 of 8 close contacts within the same asymmetric unit are listed below, sorted by their clash magnitude.

Atom-1	Atom-2	$\begin{array}{c} {\rm Interatomic} \\ {\rm distance} \ ({\rm \AA}) \end{array}$	$egin{aligned} \operatorname{Clash} \ \operatorname{overlap}\ (\mbox{\normalfont\AA}) \end{aligned}$
2:B:35:SER:HB3	2:B:82:GLU:HB2	1.82	0.61
1:A:19:LEU:HB3	4:A:1279:EDO:H22	1.84	0.58
1:A:9:ARG:HB2	1:A:95:TRP:HB2	1.92	0.52
1:A:210:VAL:HB	1:A:258:GLU:HB2	1.93	0.49
1:A:182:PRO:HB3	1:A:204:PHE:HB3	1.93	0.49

There are no symmetry-related clashes.

5.3 Torsion angles (i)

5.3.1 Protein backbone (i)

In the following table, the Percentiles column shows the percent Ramachandran outliers of the chain as a percentile score with respect to all X-ray entries followed by that with respect to entries of similar resolution.

The Analysed column shows the number of residues for which the backbone conformation was analysed, and the total number of residues.

Mol	Chain	Analysed	Favoured	Allowed	Outliers	Perce	ntiles
1	A	275/329~(84%)	269 (98%)	6 (2%)	0	100	100
2	В	95/98 (97%)	94 (99%)	1 (1%)	0	100	100
3	С	8/10 (80%)	8 (100%)	0	0	100	100
All	All	378/437 (86%)	371 (98%)	7 (2%)	0	100	100

There are no Ramachandran outliers to report.

5.3.2 Protein sidechains (i)

In the following table, the Percentiles column shows the percent sidechain outliers of the chain as a percentile score with respect to all X-ray entries followed by that with respect to entries of similar resolution.

The Analysed column shows the number of residues for which the sidechain conformation was analysed, and the total number of residues.



Mol	Chain	Analysed	Rotameric	Outliers	Percentiles		
1	A	226/263~(86%)	224 (99%)	2 (1%)	78	90	
2	В	85/86 (99%)	84 (99%)	1 (1%)	71	85	
3	С	10/10 (100%)	10 (100%)	0	100	100	
All	All	321/359 (89%)	318 (99%)	3 (1%)	78	90	

All (3) residues with a non-rotameric sidechain are listed below:

Mol	Chain	Res	Type
1	A	61	ARG
1	A	65	ILE
2	В	57	ASP

Sometimes sidechains can be flipped to improve hydrogen bonding and reduce clashes. There are no such sidechains identified.

5.3.3 RNA (i)

There are no RNA molecules in this entry.

5.4 Non-standard residues in protein, DNA, RNA chains (i)

There are no non-standard protein/DNA/RNA residues in this entry.

5.5 Carbohydrates (i)

There are no monosaccharides in this entry.

5.6 Ligand geometry (i)

6 ligands are modelled in this entry.

In the following table, the Counts columns list the number of bonds (or angles) for which Mogul statistics could be retrieved, the number of bonds (or angles) that are observed in the model and the number of bonds (or angles) that are defined in the Chemical Component Dictionary. The Link column lists molecule types, if any, to which the group is linked. The Z score for a bond length (or angle) is the number of standard deviations the observed value is removed from the expected value. A bond length (or angle) with |Z| > 2 is considered an outlier worth inspection. RMSZ is the root-mean-square of all Z scores of the bond lengths (or angles).



Mol	Trme	Chain	Res	Link	В	ond leng	gths	В	ond ang	gles
MIOI	Type	Chain	nes	LIIIK	Counts	RMSZ	# Z > 2	Counts	RMSZ	# Z > 2
4	EDO	В	1100	-	3,3,3	0.52	0	2,2,2	0.34	0
4	EDO	A	1279	-	3,3,3	0.53	0	2,2,2	0.23	0
4	EDO	В	1101	-	3,3,3	0.59	0	2,2,2	0.26	0
4	EDO	В	1102	-	3,3,3	0.56	0	2,2,2	0.25	0
4	EDO	A	1280	_	3,3,3	0.56	0	2,2,2	0.32	0
4	EDO	В	1099	-	3,3,3	0.53	0	2,2,2	0.36	0

In the following table, the Chirals column lists the number of chiral outliers, the number of chiral centers analysed, the number of these observed in the model and the number defined in the Chemical Component Dictionary. Similar counts are reported in the Torsion and Rings columns. '-' means no outliers of that kind were identified.

Mol	Type	Chain	Res	Link	Chirals	Torsions	Rings
4	EDO	В	1100	-	=	0/1/1/1	-
4	EDO	A	1279	-	-	0/1/1/1	-
4	EDO	В	1101	-	-	1/1/1/1	-
4	EDO	В	1102	-	-	0/1/1/1	-
4	EDO	A	1280	-	-	0/1/1/1	-
4	EDO	В	1099	-	=	0/1/1/1	-

There are no bond length outliers.

There are no bond angle outliers.

There are no chirality outliers.

All (1) torsion outliers are listed below:

Mol	Chain	Res	Type	Atoms
4	В	1101	EDO	O1-C1-C2-O2

There are no ring outliers.

1 monomer is involved in 1 short contact:

Mol	Chain	Res	Type	Clashes	Symm-Clashes
4	A	1279	EDO	1	0

5.7 Other polymers (i)

There are no such residues in this entry.



5.8 Polymer linkage issues (i)

There are no chain breaks in this entry.



6 Fit of model and data (i)

6.1 Protein, DNA and RNA chains (i)

In the following table, the column labelled '#RSRZ>2' contains the number (and percentage) of RSRZ outliers, followed by percent RSRZ outliers for the chain as percentile scores relative to all X-ray entries and entries of similar resolution. The OWAB column contains the minimum, median, 95^{th} percentile and maximum values of the occupancy-weighted average B-factor per residue. The column labelled 'Q< 0.9' lists the number of (and percentage) of residues with an average occupancy less than 0.9.

Mol	Chain	Analysed	<rsrz></rsrz>	$\# \mathrm{RSRZ}{>}2$	$OWAB(A^2)$	Q<0.9
1	A	277/329 (84%)	0.68	14 (5%) 28 26	18, 28, 40, 74	0
2	В	97/98 (98%)	0.72	7 (7%) 15 14	19, 29, 44, 49	0
3	С	10/10 (100%)	0.98	1 (10%) 7 6	27, 31, 37, 41	0
All	All	384/437 (87%)	0.70	22 (5%) 23 22	18, 28, 41, 74	0

The worst 5 of 22 RSRZ outliers are listed below:

Mol	Chain	Res	Type	RSRZ
1	A	87	THR	3.7
1	A	278	ASP	3.5
1	A	240	TRP	3.3
1	A	89	GLY	3.1
1	A	88	GLY	3.0

6.2 Non-standard residues in protein, DNA, RNA chains (i)

There are no non-standard protein/DNA/RNA residues in this entry.

6.3 Carbohydrates (i)

There are no monosaccharides in this entry.

6.4 Ligands (i)

In the following table, the Atoms column lists the number of modelled atoms in the group and the number defined in the chemical component dictionary. The B-factors column lists the minimum, median, 95^{th} percentile and maximum values of B factors of atoms in the group. The column labelled 'Q< 0.9' lists the number of atoms with occupancy less than 0.9.



Mol	Type	Chain	Res	Atoms	RSCC	RSR	$\mathbf{B} ext{-}\mathbf{factors}(\mathbf{\mathring{A}}^2)$	Q<0.9
4	EDO	В	1101	4/4	0.59	0.26	50,51,51,51	0
4	EDO	В	1100	4/4	0.64	0.36	61,61,61,61	0
4	EDO	В	1102	4/4	0.69	0.20	30,30,30,30	0
4	EDO	В	1099	4/4	0.78	0.17	56,56,56,56	0
4	EDO	A	1279	4/4	0.79	0.30	31,31,31,31	0
4	EDO	A	1280	4/4	0.80	0.48	46,46,46,46	0

6.5 Other polymers (i)

There are no such residues in this entry.

