

# Full wwPDB X-ray Structure Validation Report (i)

#### Feb 17, 2024 – 08:27 PM EST

PDB ID	:	3UC1
Title	:	Mycobacterium tuberculosis gyrase type IIA topoisomerase C-terminal domain
Authors	:	Tretter, E.M.; Berger, J.M.
Deposited on	:	2011-10-25
Resolution	:	1.65 Å(reported)

This is a Full wwPDB X-ray Structure Validation Report for a publicly released PDB entry.

We welcome your comments at *validation@mail.wwpdb.org* A user guide is available at https://www.wwpdb.org/validation/2017/XrayValidationReportHelp with specific help available everywhere you see the (i) symbol.

The types of validation reports are described at http://www.wwpdb.org/validation/2017/FAQs#types.

The following versions of software and data (see references (1)) were used in the production of this report:

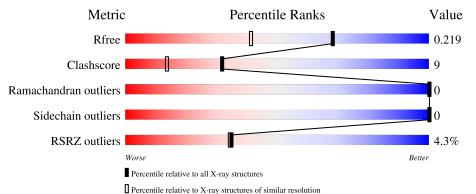
MolProbity	:	4.02b-467
Mogul	:	1.8.5 (274361), CSD as541be (2020)
Xtriage (Phenix)	:	1.13
$\mathrm{EDS}$	:	2.36
Percentile statistics	:	20191225.v01 (using entries in the PDB archive December 25th 2019)
Refmac	:	5.8.0158
CCP4	:	7.0.044 (Gargrove)
Ideal geometry (proteins)	:	Engh & Huber $(2001)$
Ideal geometry (DNA, RNA)	:	Parkinson et al. (1996)
Validation Pipeline (wwPDB-VP)	:	2.36

# 1 Overall quality at a glance (i)

The following experimental techniques were used to determine the structure:  $X\text{-}RAY \, DIFFRACTION$ 

The reported resolution of this entry is 1.65 Å.

Percentile scores (ranging between 0-100) for global validation metrics of the entry are shown in the following graphic. The table shows the number of entries on which the scores are based.



Metric	$egin{array}{c} { m Whole \ archive} \ (\#{ m Entries}) \end{array}$	${f Similar\ resolution}\ (\#{ m Entries,\ resolution\ range}({ m \AA}))$
R <sub>free</sub>	130704	1827 (1.66-1.66)
Clashscore	141614	1931 (1.66-1.66)
Ramachandran outliers	138981	1891 (1.66-1.66)
Sidechain outliers	138945	1891 (1.66-1.66)
RSRZ outliers	127900	1791 (1.66-1.66)

The table below summarises the geometric issues observed across the polymeric chains and their fit to the electron density. The red, orange, yellow and green segments of the lower bar indicate the fraction of residues that contain outliers for >=3, 2, 1 and 0 types of geometric quality criteria respectively. A grey segment represents the fraction of residues that are not modelled. The numeric value for each fraction is indicated below the corresponding segment, with a dot representing fractions <=5% The upper red bar (where present) indicates the fraction of residues that have poor fit to the electron density. The numeric value is given above the bar.

Mol	Chain	Length	Quality of chain		
			4%		
1	А	327	76%	16%	8%

The following table lists non-polymeric compounds, carbohydrate monomers and non-standard residues in protein, DNA, RNA chains that are outliers for geometric or electron-density-fit criteria:

Mol	Type	Chain	Res	Chirality	Geometry	Clashes	Electron density
4	GOL	А	904	-	-	-	Х



### 3UC1

# 2 Entry composition (i)

There are 5 unique types of molecules in this entry. The entry contains 2733 atoms, of which 0 are hydrogens and 0 are deuteriums.

In the tables below, the ZeroOcc column contains the number of atoms modelled with zero occupancy, the AltConf column contains the number of residues with at least one atom in alternate conformation and the Trace column contains the number of residues modelled with at most 2 atoms.

• Molecule 1 is a protein called DNA gyrase subunit A.

Mol	Chain	Residues	Atoms			ZeroOcc	AltConf	Trace		
1	А	300	Total 2404	C 1503	N 441	0 453	${f S}7$	0	20	0

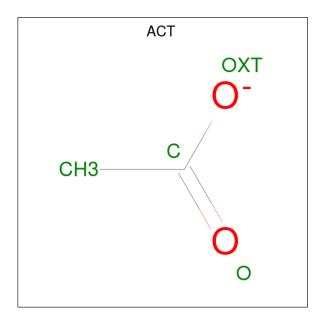
There are 2 discrepancies between the modelled and reference sequences:

Chain	Residue	Modelled	Actual	Comment	Reference
А	512	ASN	-	expression tag	UNP A5TY74
А	513	ALA	-	expression tag	UNP A5TY74

• Molecule 2 is CALCIUM ION (three-letter code: CA) (formula: Ca).

Mol	Chain	Residues	Atoms	ZeroOcc	AltConf
2	А	1	Total Ca 1 1	0	0

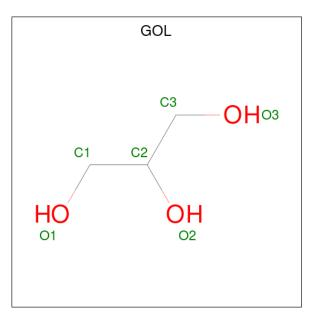
• Molecule 3 is ACETATE ION (three-letter code: ACT) (formula:  $C_2H_3O_2$ ).





Mol	Chain	Residues	Atoms	ZeroOcc	AltConf
3	А	1	$\begin{array}{ccc} \text{Total} & \text{C} & \text{O} \\ 4 & 2 & 2 \end{array}$	0	0
3	А	1	$\begin{array}{ccc} \text{Total} & \text{C} & \text{O} \\ 4 & 2 & 2 \end{array}$	0	0

• Molecule 4 is GLYCEROL (three-letter code: GOL) (formula:  $C_3H_8O_3$ ).



Mol	Chain	Residues	Atoms	ZeroOcc	AltConf
4	А	1	$\begin{array}{ccc} \text{Total} & \text{C} & \text{C} \\ 6 & 3 & 3 \end{array}$	0	0

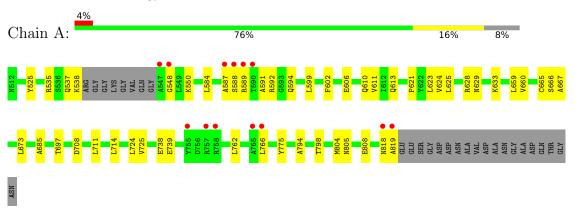
• Molecule 5 is water.

Mol	Chain	Residues	Atoms	ZeroOcc	AltConf
5	А	297	Total O 314 314	0	13



# 3 Residue-property plots (i)

These plots are drawn for all protein, RNA, DNA and oligosaccharide chains in the entry. The first graphic for a chain summarises the proportions of the various outlier classes displayed in the second graphic. The second graphic shows the sequence view annotated by issues in geometry and electron density. Residues are color-coded according to the number of geometric quality criteria for which they contain at least one outlier: green = 0, yellow = 1, orange = 2 and red = 3 or more. A red dot above a residue indicates a poor fit to the electron density (RSRZ > 2). Stretches of 2 or more consecutive residues without any outlier are shown as a green connector. Residues present in the sample, but not in the model, are shown in grey.



• Molecule 1: DNA gyrase subunit A



# 4 Data and refinement statistics (i)

Property	Value	Source
Space group	P 21 21 21	Depositor
Cell constants	38.87Å $82.84$ Å $83.43$ Å	Depositor
a, b, c, $\alpha$ , $\beta$ , $\gamma$	$90.00^{\circ}$ $90.00^{\circ}$ $90.00^{\circ}$	Depositor
Resolution (Å)	41.72 - 1.65	Depositor
Resolution (A)	41.72 - 1.65	EDS
% Data completeness	$99.8 \ (41.72 - 1.65)$	Depositor
(in resolution range)	99.8 (41.72 - 1.65)	EDS
R <sub>merge</sub>	0.07	Depositor
$R_{sym}$	0.07	Depositor
$< I/\sigma(I) > 1$	$3.10 (at 1.65 \text{\AA})$	Xtriage
Refinement program	PHENIX (phenix.refine: 1.6.2_432)	Depositor
$R, R_{free}$	0.188 , $0.222$	Depositor
n, n <sub>free</sub>	0.184 , $0.219$	DCC
$R_{free}$ test set	1683 reflections $(5.06\%)$	wwPDB-VP
Wilson B-factor $(Å^2)$	15.8	Xtriage
Anisotropy	0.260	Xtriage
Bulk solvent $k_{sol}(e/Å^3)$ , $B_{sol}(Å^2)$	0.33 , $42.6$	EDS
L-test for twinning <sup>2</sup>	$< L >=0.50, < L^2>=0.34$	Xtriage
Estimated twinning fraction	0.010 for -h,l,k	Xtriage
$F_o, F_c$ correlation	0.96	EDS
Total number of atoms	2733	wwPDB-VP
Average B, all atoms $(Å^2)$	21.0	wwPDB-VP

Xtriage's analysis on translational NCS is as follows: The largest off-origin peak in the Patterson function is 6.78% of the height of the origin peak. No significant pseudotranslation is detected.

<sup>&</sup>lt;sup>2</sup>Theoretical values of  $\langle |L| \rangle$ ,  $\langle L^2 \rangle$  for acentric reflections are 0.5, 0.333 respectively for untwinned datasets, and 0.375, 0.2 for perfectly twinned datasets.



<sup>&</sup>lt;sup>1</sup>Intensities estimated from amplitudes.

# 5 Model quality (i)

### 5.1 Standard geometry (i)

Bond lengths and bond angles in the following residue types are not validated in this section: CA, ACT, GOL

The Z score for a bond length (or angle) is the number of standard deviations the observed value is removed from the expected value. A bond length (or angle) with |Z| > 5 is considered an outlier worth inspection. RMSZ is the root-mean-square of all Z scores of the bond lengths (or angles).

Mol	Chain	Bond	lengths	Bond angles		
	Chain	RMSZ	# Z  > 5	RMSZ	# Z  > 5	
1	А	0.43	0/2484	0.62	0/3350	

There are no bond length outliers.

There are no bond angle outliers.

There are no chirality outliers.

There are no planarity outliers.

### 5.2 Too-close contacts (i)

In the following table, the Non-H and H(model) columns list the number of non-hydrogen atoms and hydrogen atoms in the chain respectively. The H(added) column lists the number of hydrogen atoms added and optimized by MolProbity. The Clashes column lists the number of clashes within the asymmetric unit, whereas Symm-Clashes lists symmetry-related clashes.

Mol	Chain	Non-H	H(model)	H(added)	Clashes	Symm-Clashes
1	А	2404	0	2498	44	0
2	А	1	0	0	0	0
3	А	8	0	6	0	0
4	А	6	0	8	0	0
5	А	314	0	0	0	0
All	All	2733	0	2512	44	0

The all-atom clashscore is defined as the number of clashes found per 1000 atoms (including hydrogen atoms). The all-atom clashscore for this structure is 9.

All (44) close contacts within the same asymmetric unit are listed below, sorted by their clash magnitude.



<b>911</b>	C1
30	ΟI

Atom-1Atom-2distance (Å)overlap (Å)1:A:537:GLN:IE221:A:588:SER:IB21.400.851:A:623:LEU:HD111:A:625:LEU:CD22.080.831:A:610:GLN:IE211:A:611:VAL:H1.330.741:A:621[B]:PRO:HG21:A:666[B]:SER:HA1.770.651:A:623:LEU:HD111:A:625:LEU:HD211.790.631:A:660[B]:VAL:HG211:A:711:LEU:HD232.260.641:A:660[B]:VAL:HG211:A:711:LEU:HD231.790.631:A:623:LEU:HD131:A:624:VAL:N2.170.601:A:623:LEU:HD131:A:623:LEU:C2.290.531:A:623:LEU:HD131:A:623:LEU:C2.290.531:A:623:LEU:HD131:A:623:LEU:C2.290.531:A:623:LEU:HD131:A:623:LEU:C2.200.491:A:623:LEU:HD131:A:625:LEU:HG2.390.531:A:623:LEU:HD111:A:625:LEU:HD231.880.481:A:623:LEU:HD121:A:625:LEU:HD231.880.481:A:623:LEU:HD111:A:625:LEU:HD231.880.481:A:623:LEU:HD121:A:655:LEU:HD231.880.481:A:623:LEU:HD111:A:625:LEU:HD231.880.481:A:623:LEU:HD121:A:655:LEU:HD231.840.451:A:623:LEU:HD111:A:625:LEU:HD31.840.441:A:623:LEU:HD111:A:625:LEU:HD30.471:A:623:LEU:HD111:A:625:LEU:HD30.441:A:623:LEU:HD111:A:625:LEU:HD30.431:A:623:LEU:HD131.640.45 <th></th> <th></th> <th>Interatomic</th> <th>Clash</th>			Interatomic	Clash
$\begin{array}{c c c c c c c c c c c c c c c c c c c $	Atom-1	Atom-2	0	
$\begin{array}{llllllllllllllllllllllllllllllllllll$	1:A:537:GLN:HE22	1:A:588:SER:HB2	1.40	
$\begin{array}{llllllllllllllllllllllllllllllllllll$	1:A:623:LEU:HD11	1:A:625:LEU:CD2	2.08	0.83
$\begin{array}{llllllllllllllllllllllllllllllllllll$	1:A:610:GLN:HE21	1:A:611:VAL:H	1.33	0.74
$\begin{array}{llllllllllllllllllllllllllllllllllll$	1:A:621[B]:PRO:HG2	1:A:666[B]:SER:HA	1.77	0.65
$\begin{array}{llllllllllllllllllllllllllllllllllll$			1.79	0.65
$\begin{array}{llllllllllllllllllllllllllllllllllll$	1:A:660[B]:VAL:CG2	1:A:711:LEU:HD23	2.26	0.64
$\begin{array}{c c c c c c c c c c c c c c c c c c c $	E 3	1:A:711:LEU:HD23	1.79	0.63
$\begin{array}{llllllllllllllllllllllllllllllllllll$		1:A:624:VAL:N	2.17	0.60
$\begin{array}{c ccccccccccccccccccccccccccccccccccc$	1:A:818:ASN:OD1	1:A:818:ASN:C	2.43	0.57
$\begin{array}{c ccccccccccccccccccccccccccccccccccc$	1:A:621[B]:PRO:CG	1:A:666[B]:SER:HA	2.35	0.56
1:A:818:ASN:O $1:A:819:ALA:C$ $2.50$ $0.50$ $1:A:537:GLN:NE2$ $1:A:538:LYS:C$ $2.50$ $0.49$ $1:A:537:GLN:NE2$ $1:A:538:SER:HB2$ $2.20$ $0.49$ $1:A:623:LEU:HD11$ $1:A:625:LEU:HD23$ $1.88$ $0.48$ $1:A:623:LEU:HD12$ $1:A:625:LEU:HG$ $1.95$ $0.48$ $1:A:623:LEU:HD12$ $1:A:625:LEU:HG$ $1.95$ $0.48$ $1:A:623:LEU:HD12$ $1:A:625:LEU:HG$ $1.95$ $0.48$ $1:A:623:LEU:HD12$ $1:A:673[B]:LEU:HD21$ $1:A:673[B]:CO:CD20.471:A:621[B]:PRO:HC21:A:665:CVS:O2.150.471:A:621[B]:PRO:HC21:A:665:CVS:O2.150.461:A:75:TYR:CE21:A:688:GU:OE12.150.461:A:628:ARG:HH111:A:692:ASN:HD211.640.451:A:628:ARG:HH111:A:692:ASN:HD211.640.451:A:59:LYS:HD31:A:592:ARG:HG22.520.451:A:633[B]:LYS:HD31:A:670:HR:OG12.170.441:A:633[B]:LYS:HD31:A:697:THR:OG12.180.441:A:633[B]:LYS:HD31:A:698:ALA:O2.190.431:A:73*[B]:GLU:HD31:A:606:GLU:HB32.010.431:A:73*[B]:GLU:HD31:A:739:GLU:N2.330.431:A:623:LEU:C1:A:699:LEU:HD132.000.431:A:673[B]:LEU:HB31:A:739:GLU:N2.330.431:A:673[B]:CLU:H21:A:693:LEU:CD12.880.42E 32.290.53$	E 3		2.29	0.53
1:A:537:GLN:O $1:A:538:LYS:C$ $2.50$ $0.49$ $1:A:537:GLN:NE2$ $1:A:588:SER:HB2$ $2.20$ $0.49$ $1:A:623:LEU:HD11$ $1:A:625:LEU:HD23$ $1.88$ $0.48$ $1:A:623:LEU:HD12$ $1:A:625:LEU:HG$ $1.95$ $0.48$ $1:A:673[B]:LEU:HD21$ $1:A:714:LEU:HD13$ $1.95$ $0.48$ $1:A:535[A]:ARG:O$ $1:A:538:LYS:HG2$ $2.13$ $0.47$ $1:A:621[B]:PRO:HG2$ $1:A:665:CYS:O$ $2.15$ $0.47$ $1:A:808:GLU:HA$ $1:A:665:CYS:O$ $2.15$ $0.46$ $1:A:75:TYR:CE2$ $1:A:808:GLU:OE1$ $2.15$ $0.46$ $1:A:75:TYR:CE2$ $1:A:818:ASN:HB2$ $2.51$ $0.45$ $1:A:628:ARG:HH11$ $1:A:629:ASR:HD21$ $1.64$ $0.45$ $1:A:794:ALA:HB1$ $1:A:59:ACG:HG2$ $2.52$ $0.44$ $1:A:633[B]:LYS:HD3$ $1:A:59:TTR:OG1$ $2.17$ $0.44$ $1:A:67:ALA:HA1$ $1:A:697:THR:OG1$ $2.18$ $0.44$ $1:A:667:ALA:HA$ $1:A:697:THR:OG1$ $2.18$ $0.44$ $1:A:67:ALA:HA$ $1:A:606:GLU:HB3$ $2.01$ $0.43$ $1:A:738[B]:GLU:HG3$ $1:A:739:GLU:N$ $2.33$ $0.43$ $1:A:594:GLN:HG2$ $1:A:799:AEG:HG3$ $1.84$ $0.42$ $1:A:537:GLN:HE21$ $1:A:623:LEU:HD13$ $2.00$ $0.43$ $1:A:573:GLN:HE21$ $1:A:623:LEU:HD11$ $2.02$ $0.41$ $1:A:63:B]:LEU:HB3$ $1:A:711:LEU:HD11$ $2.02$ $0.41$ $1:A:63:GLN:O$ $1:A:65:ASN:HB2$ $2.19$ $0.41$ $1:A:63:GLN:O$	1:A:623:LEU:CD1	1:A:625:LEU:HG	2.39	0.53
1:A:537:GLN:NE2 $1:A:588:SER:HB2$ $2.20$ $0.49$ $1:A:623:LEU:HD11$ $1:A:625:LEU:HD23$ $1.88$ $0.48$ $1:A:673[B]:LEU:HD12$ $1:A:625:LEU:HG$ $1.95$ $0.48$ $1:A:673[B]:LEU:HD21$ $1:A:714:LEU:HD13$ $1.95$ $0.48$ $1:A:535[A]:ARG:O$ $1:A:538:LYS:HG2$ $2.13$ $0.47$ $1:A:621[B]:PRO:HG2$ $1:A:665:CYS:O$ $2.15$ $0.47$ $1:A:608:GLU:HA$ $1:A:665:CYS:O$ $2.15$ $0.46$ $1:A:775:TYR:CE2$ $1:A:808:GLU:OE1$ $2.15$ $0.46$ $1:A:75:TYR:CE2$ $1:A:818:ASN:HB2$ $2.51$ $0.45$ $1:A:628:ARG:HH11$ $1:A:629:ASN:HD21$ $1.64$ $0.45$ $1:A:525:TYR:CG$ $1:A:592:ARG:HG2$ $2.52$ $0.45$ $1:A:794:ALA:HB1$ $1:A:590:LYS:HA$ $1.75$ $0.44$ $1:A:530:LYS:HD3$ $1:A:550:LYS:HA$ $1.75$ $0.44$ $1:A:633[B]:LYS:HD2$ $1:A:697:THR:OG1$ $2.18$ $0.44$ $1:A:667:ALA:HA$ $1:A:665:ALA:O$ $2.19$ $0.43$ $1:A:62:HE1HD3$ $1:A:79:GLU:HB3$ $2.01$ $0.43$ $1:A:738[B]:GLU:HG3$ $1:A:79:GLU:N$ $2.33$ $0.43$ $1:A:57:ALA:HB1$ $1:A:59:ARG:HG3$ $1.84$ $0.42$ $1:A:623:LEU:HD3$ $1:A:623:LEU:HD13$ $2.00$ $0.44$ $1:A:673[B]:LU:HB3$ $1:A:623:LEU:HD13$ $2.00$ $0.41$ $1:A:673[B]:LEU:HB3$ $1:A:623:LEU:CD1$ $2.88$ $0.42$ $1:A:673[B]:LEU:HB3$ $1:A:613:GLN:HG2$ $2.21$ $0.41$ $1:A:623:LEU:CD$	1:A:818:ASN:O	1:A:819:ALA:C	2.50	0.50
1:A:623:LEU:HD111:A:625:LEU:HD231.880.481:A:623:LEU:HD121:A:625:LEU:HG1.950.481:A:673[B]:LEU:HD121:A:714:LEU:HD131.950.481:A:535[A]:ARG:O1:A:538:LYS:HG22.130.471:A:621[B]:PRO:HG21:A:665:CYS:O2.150.471:A:621[B]:PRO:HG21:A:665:CYS:O2.150.461:A:621[B]:PRO:HG21:A:665:CYS:O2.150.461:A:621[B]:PRO:HG21:A:665:CYS:O2.150.451:A:621[B]:PRO:HG21:A:665:CYS:O2.510.451:A:628:ARG:HH111:A:629:ASN:HD211.640.451:A:525:TYR:CG1:A:592:ARG:HG22.520.451:A:794:ALA:HB11:A:798:THR:OG12.170.441:A:550:LYS:HD31:A:550:LYS:HA1.750.441:A:633[B]:LYS:HD21:A:697:THR:OG12.180.441:A:667:ALA:HA1:A:685:ALA:O2.190.431:A:602:PHE:HB31:A:606:GLU:HB32.010.431:A:738[B]:GLU:HG31:A:739:GLU:N2.330.431:A:738[B]:GLU:HG31:A:739:GLU:N2.330.431:A:537:GLN:HE211:A:591:ALA:HB32.010.421:A:623:LEU:C1:A:623:LEU:CD12.880.421:A:63]ELU:HB31:A:711:LEU:HD112.020.411:A:623:LEU:C1:A:63:GLN:HG22.210.411:A:625:LEU:HB31:A:659:LEU:HD112.020.411:A:648:GLY:O1:A:659:LEU:HD112.020.411:A:648:GLY:O1:A:	1:A:537:GLN:O	1:A:538:LYS:C	2.50	0.49
1:A:623:LEU:HD121:A:625:LEU:HG1.950.481:A:673[B]:LEU:HD211:A:714:LEU:HD131.950.481:A:535[A]:ARG:O1:A:538:LYS:HG22.130.471:A:621[B]:PRO:HG21:A:665:CYS:O2.150.471:A:621[B]:PRO:HG21:A:665:CYS:O2.150.461:A:621[B]:PRO:HG21:A:665:CYS:O2.150.451:A:628:ARG:HH111:A:808:GLU:OE12.510.451:A:628:ARG:HH111:A:629:ASN:HD211.640.451:A:525:TYR:CG1:A:592:ARG:HG22.520.451:A:794:ALA:HB11:A:798:THR:OG12.170.441:A:633[B]:LYS:HD31:A:550:LYS:HA1.750.441:A:633[B]:LYS:HD21:A:697:THR:OG12.180.441:A:667:ALA:HA1:A:697:THR:OG12.180.431:A:667:ALA:HA1:A:685:ALA:O2.190.431:A:613:GLN:HG21:A:739:GLU:HB32.010.431:A:738[B]:GLU:HG31:A:739:GLU:N2.330.431:A:594:GLN:HG21:A:591:ALA:HB32.010.421:A:623:LEU:C1:A:623:LEU:CD12.880.421:A:63[B]:LEU:HB31:A:711:LEU:HD112.020.411:A:613:GLN:O1:A:613:GLN:HG22.210.411:A:625:LEU:HB31:A:659:LEU:HD112.020.411:A:648:GLY:O1:A:659:LEU:HD112.020.411:A:625:LEU:HB31:A:659:LEU:HD112.020.411:A:625:LEU:HB31:A:659:LEU:HD112.020.411:A:648:GLY:O1:	1:A:537:GLN:NE2	1:A:588:SER:HB2	2.20	0.49
1:A:673[B]:LEU:HD211:A:714:LEU:HD131.950.481:A:535[A]:ARG:O1:A:538:LYS:HG22.130.471:A:621[B]:PRO:HG21:A:665:CYS:O2.150.471:A:621[B]:PRO:HG21:A:665:CYS:O2.150.461:A:621[B]:PRO:HG21:A:6808:GLU:OE12.150.461:A:628:ARG:HH111:A:629:ASN:HD21.640.451:A:525:TYR:CG1:A:592:ARG:HG22.520.451:A:794:ALA:HB11:A:798:THR:OG12.170.441:A:633[B]:LYS:HD31:A:550:LYS:HA1.750.441:A:633[B]:LYS:HD21:A:606:GLU:HB32.010.431:A:602:PHE:HB31:A:606:GLU:HB32.010.431:A:738[B]:GLU:HG31:A:739:GLU:N2.330.431:A:594:GLN:HG21:A:599:LEU:HD132.000.431:A:567:ALA:HB11:A:599:ARG:HG31.840.421:A:673[B]:LEU:HB31:A:711:LEU:HD112.020.411:A:613:GLN:O1:A:613:GLN:HG22.210.411:A:625:LEU:HB31:A:659:LEU:HD112.020.411:A:625:LEU:HB31:A:659:LEU:HD112.020.411:A:625:LEU:HB31:A:659:LEU:HD112.020.411:A:625:LEU:HB31:A:659:LEU:HD112.020.411:A:625:LEU:HB31:A:659:LEU:HD112.020.411:A:625:LEU:HB31:A:659:LEU:HD112.020.411:A:625:LEU:HB31:A:659:LEU:HD112.020.411:A:625:LEU:HB31:A:659:LEU:HD112.020.41	1:A:623:LEU:HD11	1:A:625:LEU:HD23	1.88	0.48
1:A:673[B]:LEU:HD211:A:714:LEU:HD131.950.481:A:535[A]:ARG:O1:A:538:LYS:HG22.130.471:A:621[B]:PRO:HG21:A:665:CYS:O2.150.471:A:621[B]:PRO:HG21:A:665:CYS:O2.150.461:A:621[B]:PRO:HG21:A:6808:GLU:OE12.150.461:A:628:ARG:HH111:A:629:ASN:HD21.640.451:A:525:TYR:CG1:A:592:ARG:HG22.520.451:A:794:ALA:HB11:A:798:THR:OG12.170.441:A:633[B]:LYS:HD31:A:550:LYS:HA1.750.441:A:633[B]:LYS:HD21:A:606:GLU:HB32.010.431:A:602:PHE:HB31:A:606:GLU:HB32.010.431:A:738[B]:GLU:HG31:A:739:GLU:N2.330.431:A:594:GLN:HG21:A:599:LEU:HD132.000.431:A:567:ALA:HB11:A:599:ARG:HG31.840.421:A:673[B]:LEU:HB31:A:711:LEU:HD112.020.411:A:613:GLN:O1:A:613:GLN:HG22.210.411:A:625:LEU:HB31:A:659:LEU:HD112.020.411:A:625:LEU:HB31:A:659:LEU:HD112.020.411:A:625:LEU:HB31:A:659:LEU:HD112.020.411:A:625:LEU:HB31:A:659:LEU:HD112.020.411:A:625:LEU:HB31:A:659:LEU:HD112.020.411:A:625:LEU:HB31:A:659:LEU:HD112.020.411:A:625:LEU:HB31:A:659:LEU:HD112.020.411:A:625:LEU:HB31:A:659:LEU:HD112.020.41			1.95	
1:A:535[A]:ARG:O $1:A:538:LYS:HG2$ $2.13$ $0.47$ $1:A:621[B]:PRO:HG2$ $1:A:665:CYS:O$ $2.15$ $0.47$ $1:A:621[B]:PRO:HG2$ $1:A:665:CYS:O$ $2.15$ $0.46$ $1:A:621[B]:PRO:HG2$ $1:A:665:CYS:O$ $2.15$ $0.45$ $1:A:621[B]:PRO:HG2$ $1:A:6808:GLU:OE1$ $2.15$ $0.45$ $1:A:628:ARG:HH11$ $1:A:629:ASN:HD21$ $1.64$ $0.45$ $1:A:525:TYR:CG$ $1:A:592:ARG:HG2$ $2.52$ $0.45$ $1:A:550:LYS:HD3$ $1:A:550:LYS:HA$ $1.75$ $0.44$ $1:A:633[B]:LYS:HD2$ $1:A:697:THR:OG1$ $2.18$ $0.44$ $1:A:667:ALA:HA$ $1:A:685:ALA:O$ $2.19$ $0.43$ $1:A:602:PHE:HB3$ $1:A:606:GLU:HB3$ $2.01$ $0.43$ $1:A:738[B]:GLU:HD22$ $1:A:739:GLU:N$ $2.33$ $0.43$ $1:A:738[B]:GLU:HG2$ $1:A:739:GLU:N$ $2.33$ $0.43$ $1:A:594:GLN:HG2$ $1:A:599:LEU:HD13$ $2.00$ $0.43$ $1:A:523:LEU:C$ $1:A:623:LEU:CD1$ $2.88$ $0.42$ $1:A:673[B]:LEU:HB3$ $1:A:711:LEU:HD11$ $2.02$ $0.41$ $1:A:613:GLN:O$ $1:A:659:LEU:HD11$ $2.02$ $0.41$ $1:A:625:LEU:HB3$ $1:A:659:LEU:HD11$ $2.02$ $0.41$ $1:A:548:GLY:O$ $1:A:659:LEU:HD11$ $2.02$ $0.41$ $1:A:625:LEU:HB3$ $1:A:625:LEU:HD11$ $2.02$ $0.41$				
1:A:621[B]:PRO:HG2 $1:A:665:CYS:O$ $2.15$ $0.47$ $1:A:808:GLU:HA$ $1:A:605:CYS:O$ $2.15$ $0.46$ $1:A:775:TYR:CE2$ $1:A:818:ASN:HB2$ $2.51$ $0.45$ $1:A:628:ARG:HH11$ $1:A:629:ASN:HD21$ $1.64$ $0.45$ $1:A:525:TYR:CG$ $1:A:592:ARG:HG2$ $2.52$ $0.45$ $1:A:525:TYR:CG$ $1:A:592:ARG:HG2$ $2.52$ $0.44$ $1:A:525:TYR:CG$ $1:A:592:ARG:HG2$ $2.52$ $0.44$ $1:A:50:LYS:HD3$ $1:A:550:LYS:HA$ $1.75$ $0.44$ $1:A:633[B]:LYS:HD2$ $1:A:697:THR:OG1$ $2.18$ $0.44$ $1:A:667:ALA:HA$ $1:A:697:THR:OG1$ $2.18$ $0.44$ $1:A:667:ALA:HA$ $1:A:667:ALA:HA$ $1:A:685:ALA:O$ $2.19$ $1:A:602:PHE:HB3$ $1:A:60:GLU:HB3$ $2.01$ $0.43$ $1:A:724:LEU:HD22$ $1:A:766:LEU:HD21$ $2.01$ $0.43$ $1:A:738[B]:GLU:HG3$ $1:A:739:GLU:N$ $2.33$ $0.43$ $1:A:594:GLN:HG2$ $1:A:599:LEU:HD13$ $2.00$ $0.43$ $1:A:623:LEU:C$ $1:A:623:LEU:CD1$ $2.88$ $0.42$ $1:A:63:GLN:HE21$ $1:A:623:LEU:CD1$ $2.88$ $0.42$ $1:A:63:GLN:O$ $1:A:613:GLN:HG2$ $2.19$ $0.41$ $1:A:625:LEU:HB3$ $1:A:659:LEU:HD11$ $2.02$ $0.41$ $1:A:625:LEU:HB3$ $1:A:659:LEU:HD11$ $2.02$ $0.41$ $1:A:625:LEU:HB3$ $1:A:659:LEU:HD11$ $2.02$ $0.41$ $1:A:625:LEU:HB3$ $1:A:650:LYS:HE2$ $2.21$ $0.41$ $1:A:725:VAL:HB$ <		1:A:538:LYS:HG2	2.13	0.47
1:A:808:GLU:HA1:A:808:GLU:OE12.150.461:A:775:TYR:CE21:A:818:ASN:HB22.510.451:A:628:ARG:HH111:A:629:ASN:HD211.640.451:A:525:TYR:CG1:A:592:ARG:HG22.520.451:A:794:ALA:HB11:A:798:THR:OG12.170.441:A:633[B]:LYS:HD31:A:550:LYS:HA1.750.441:A:667:ALA:HA1:A:697:THR:OG12.180.441:A:602:PHE:HB31:A:606:GLU:HB32.010.431:A:724:LEU:HD221:A:666:GLU:HB32.010.431:A:738[B]:GLU:HG31:A:739:GLU:N2.330.431:A:594:GLN:HG21:A:599:LEU:HD132.000.431:A:623:LEU:C1:A:623:LEU:CD12.880.421:A:673[B]:LEU:HB31:A:711:LEU:HD112.020.411:A:613:GLN:O1:A:613:GLN:HG22.210.411:A:625:LEU:HB31:A:659:LEU:HD112.020.41		1:A:665:CYS:O	2.15	0.47
1:A:628:ARG:HH111:A:629:ASN:HD211.640.451:A:525:TYR:CG1:A:592:ARG:HG22.520.451:A:794:ALA:HB11:A:798:THR:OG12.170.441:A:550:LYS:HD31:A:550:LYS:HA1.750.441:A:633[B]:LYS:HD21:A:697:THR:OG12.180.441:A:667:ALA:HA1:A:697:THR:OG12.190.431:A:602:PHE:HB31:A:606:GLU:HB32.010.431:A:602:PHE:HB31:A:606:GLU:HB32.010.431:A:724:LEU:HD221:A:766:LEU:HD212.000.431:A:594:GLN:HG21:A:799:GLU:N2.330.431:A:594:GLN:HG21:A:599:LEU:HD132.000.421:A:537:GLN:HE211:A:599:ARG:HG31.840.421:A:623:LEU:C1:A:623:LEU:CD12.880.421:A:63[B]:LU:HB31:A:711:LEU:HD112.020.411:A:613:GLN:O1:A:613:GLN:HG22.210.411:A:625:LEU:HB31:A:659:LEU:HD112.020.411:A:625:LEU:HB31:A:659:LEU:HD112.020.411:A:625:LEU:HB31:A:659:LEU:HD112.020.411:A:625:LEU:HB31:A:659:LEU:HD112.020.411:A:625:LEU:HB31:A:659:LEU:HD112.020.411:A:625:LEU:HB31:A:659:LEU:HD112.020.411:A:625:LEU:HB31:A:659:LEU:HD112.020.411:A:625:LEU:HB31:A:659:LEU:HD222.010.41	L J	1:A:808:GLU:OE1	2.15	0.46
1:A:525:TYR:CG1:A:592:ARG:HG22.520.451:A:794:ALA:HB11:A:798:THR:OG12.170.441:A:550:LYS:HD31:A:550:LYS:HA1.750.441:A:633[B]:LYS:HD21:A:697:THR:OG12.180.441:A:667:ALA:HA1:A:685:ALA:O2.190.431:A:602:PHE:HB31:A:606:GLU:HB32.010.431:A:724:LEU:HD221:A:766:LEU:HD212.010.431:A:738[B]:GLU:HG31:A:739:GLU:N2.330.431:A:594:GLN:HG21:A:599:LEU:HD132.000.431:A:537:GLN:HE211:A:589:ARG:HG31.840.421:A:623:LEU:C1:A:623:LEU:CD12.880.421:A:673[B]:LEU:HB31:A:711:LEU:HD112.020.411:A:623:LEU:C1:A:613:GLN:HG22.190.411:A:625:LEU:HB31:A:659:LEU:HD112.020.411:A:625:LEU:HB31:A:659:LEU:HD112.020.411:A:625:LEU:HB31:A:659:LEU:HD112.020.411:A:625:LEU:HB31:A:659:LEU:HD112.020.411:A:625:LEU:HB31:A:659:LEU:HD112.020.411:A:625:LEU:HB31:A:659:LEU:HD112.020.411:A:625:LEU:HB31:A:659:LEU:HD112.020.411:A:625:LEU:HB31:A:659:LEU:HD112.020.411:A:625:LEU:HB31:A:659:LEU:HD112.020.411:A:625:LEU:HB31:A:659:LEU:HD112.020.411:A:725:VAL:HB1:A:762:LEU:HD222.010.41	1:A:775:TYR:CE2	1:A:818:ASN:HB2	2.51	0.45
1:A:794:ALA:HB11:A:798:THR:OG12.170.441:A:550:LYS:HD31:A:550:LYS:HA1.750.441:A:633[B]:LYS:HD21:A:697:THR:OG12.180.441:A:667:ALA:HA1:A:685:ALA:O2.190.431:A:602:PHE:HB31:A:606:GLU:HB32.010.431:A:724:LEU:HD221:A:766:LEU:HD212.010.431:A:738[B]:GLU:HG31:A:739:GLU:N2.330.431:A:594:GLN:HG21:A:599:LEU:HD132.000.431:A:587:ALA:HB11:A:591:ALA:HB32.010.421:A:623:LEU:C1:A:623:LEU:CD12.880.421:A:673[B]:LEU:HB31:A:711:LEU:HD112.020.411:A:613:GLN:O1:A:613:GLN:HG22.210.411:A:643:GLY:O1:A:659:LEU:HD112.020.411:A:625:LEU:HB31:A:659:LEU:HD112.020.41	1:A:628:ARG:HH11	1:A:629:ASN:HD21	1.64	0.45
1:A:550:LYS:HD31:A:550:LYS:HA1.750.441:A:633[B]:LYS:HD21:A:697:THR:OG12.180.441:A:667:ALA:HA1:A:685:ALA:O2.190.431:A:602:PHE:HB31:A:606:GLU:HB32.010.431:A:724:LEU:HD221:A:766:LEU:HD212.010.431:A:738[B]:GLU:HG31:A:739:GLU:N2.330.431:A:594:GLN:HG21:A:599:LEU:HD132.000.431:A:587:ALA:HB11:A:591:ALA:HB32.010.421:A:623:LEU:C1:A:623:LEU:CD12.880.421:A:673[B]:LEU:HB31:A:711:LEU:HD112.020.411:A:613:GLN:O1:A:613:GLN:HG22.210.411:A:625:LEU:HB31:A:659:LEU:HD112.020.411:A:548:GLY:O1:A:550:LYS:HE22.210.411:A:548:GLY:O1:A:561:LU:HD112.020.41	1:A:525:TYR:CG	1:A:592:ARG:HG2	2.52	0.45
1:A:633[B]:LYS:HD21:A:697:THR:OG12.180.441:A:667:ALA:HA1:A:685:ALA:O2.190.431:A:602:PHE:HB31:A:606:GLU:HB32.010.431:A:724:LEU:HD221:A:766:LEU:HD212.010.431:A:738[B]:GLU:HG31:A:739:GLU:N2.330.431:A:594:GLN:HG21:A:599:LEU:HD132.000.431:A:587:ALA:HB11:A:591:ALA:HB32.010.421:A:537:GLN:HE211:A:589:ARG:HG31.840.421:A:623:LEU:C1:A:623:LEU:CD12.880.421:A:673[B]:LEU:HB31:A:711:LEU:HD112.020.411:A:613:GLN:O1:A:613:GLN:HG22.210.411:A:625:LEU:HB31:A:659:LEU:HD112.020.411:A:548:GLY:O1:A:550:LYS:HE22.210.411:A:725:VAL:HB1:A:762:LEU:HD222.010.41	1:A:794:ALA:HB1	1:A:798:THR:OG1	2.17	0.44
1:A:667:ALA:HA1:A:685:ALA:O2.190.431:A:602:PHE:HB31:A:606:GLU:HB32.010.431:A:724:LEU:HD221:A:766:LEU:HD212.010.431:A:738[B]:GLU:HG31:A:739:GLU:N2.330.431:A:594:GLN:HG21:A:599:LEU:HD132.000.431:A:587:ALA:HB11:A:591:ALA:HB32.010.421:A:537:GLN:HE211:A:589:ARG:HG31.840.421:A:623:LEU:C1:A:623:LEU:CD12.880.421:A:673[B]:LEU:HB31:A:711:LEU:HD112.020.411:A:613:GLN:O1:A:613:GLN:HG22.210.411:A:625:LEU:HB31:A:659:LEU:HD112.020.411:A:548:GLY:O1:A:550:LYS:HE22.210.411:A:725:VAL:HB1:A:762:LEU:HD222.010.41	1:A:550:LYS:HD3	1:A:550:LYS:HA	1.75	0.44
1:A:667:ALA:HA1:A:685:ALA:O2.190.431:A:602:PHE:HB31:A:606:GLU:HB32.010.431:A:724:LEU:HD221:A:766:LEU:HD212.010.431:A:738[B]:GLU:HG31:A:739:GLU:N2.330.431:A:594:GLN:HG21:A:599:LEU:HD132.000.431:A:587:ALA:HB11:A:591:ALA:HB32.010.421:A:537:GLN:HE211:A:589:ARG:HG31.840.421:A:623:LEU:C1:A:623:LEU:CD12.880.421:A:673[B]:LEU:HB31:A:711:LEU:HD112.020.411:A:613:GLN:O1:A:613:GLN:HG22.210.411:A:625:LEU:HB31:A:659:LEU:HD112.020.411:A:548:GLY:O1:A:550:LYS:HE22.210.411:A:725:VAL:HB1:A:762:LEU:HD222.010.41	1:A:633[B]:LYS:HD2	1:A:697:THR:OG1	2.18	0.44
1:A:602:PHE:HB31:A:606:GLU:HB32.010.431:A:724:LEU:HD221:A:766:LEU:HD212.010.431:A:738[B]:GLU:HG31:A:739:GLU:N2.330.431:A:594:GLN:HG21:A:599:LEU:HD132.000.431:A:587:ALA:HB11:A:591:ALA:HB32.010.421:A:537:GLN:HE211:A:589:ARG:HG31.840.421:A:623:LEU:C1:A:623:LEU:CD12.880.421:A:673[B]:LEU:HB31:A:711:LEU:HD112.020.411:A:613:GLN:O1:A:613:GLN:HG22.190.411:A:625:LEU:HB31:A:659:LEU:HD112.020.411:A:548:GLY:O1:A:550:LYS:HE22.210.411:A:725:VAL:HB1:A:762:LEU:HD222.010.41		1:A:685:ALA:O	2.19	0.43
1:A:738[B]:GLU:HG31:A:739:GLU:N2.330.431:A:594:GLN:HG21:A:599:LEU:HD132.000.431:A:587:ALA:HB11:A:591:ALA:HB32.010.421:A:537:GLN:HE211:A:589:ARG:HG31.840.421:A:623:LEU:C1:A:623:LEU:CD12.880.421:A:673[B]:LEU:HB31:A:711:LEU:HD112.020.411:A:613:GLN:O1:A:613:GLN:HG22.190.411:A:625:LEU:HB31:A:659:LEU:HD112.020.411:A:625:LEU:HB31:A:659:LEU:HD112.020.411:A:548:GLY:O1:A:550:LYS:HE22.210.411:A:725:VAL:HB1:A:762:LEU:HD222.010.41		1:A:606:GLU:HB3	2.01	0.43
1:A:594:GLN:HG21:A:599:LEU:HD132.000.431:A:587:ALA:HB11:A:591:ALA:HB32.010.421:A:537:GLN:HE211:A:589:ARG:HG31.840.421:A:623:LEU:C1:A:623:LEU:CD12.880.421:A:673[B]:LEU:HB31:A:711:LEU:HD112.020.411:A:804:MET:O1:A:805:ASN:HB22.190.411:A:613:GLN:O1:A:613:GLN:HG22.210.411:A:625:LEU:HB31:A:659:LEU:HD112.020.411:A:625:LEU:HB31:A:659:LEU:HD112.020.411:A:548:GLY:O1:A:550:LYS:HE22.210.411:A:725:VAL:HB1:A:762:LEU:HD222.010.41	1:A:724:LEU:HD22	1:A:766:LEU:HD21	2.01	0.43
1:A:594:GLN:HG21:A:599:LEU:HD132.000.431:A:587:ALA:HB11:A:591:ALA:HB32.010.421:A:537:GLN:HE211:A:589:ARG:HG31.840.421:A:623:LEU:C1:A:623:LEU:CD12.880.421:A:673[B]:LEU:HB31:A:711:LEU:HD112.020.411:A:804:MET:O1:A:805:ASN:HB22.190.411:A:613:GLN:O1:A:613:GLN:HG22.210.411:A:625:LEU:HB31:A:659:LEU:HD112.020.411:A:625:LEU:HB31:A:659:LEU:HD112.020.411:A:548:GLY:O1:A:550:LYS:HE22.210.411:A:725:VAL:HB1:A:762:LEU:HD222.010.41	1:A:738[B]:GLU:HG3	1:A:739:GLU:N	2.33	0.43
1:A:537:GLN:HE211:A:589:ARG:HG31.840.421:A:623:LEU:C1:A:623:LEU:CD12.880.421:A:673[B]:LEU:HB31:A:711:LEU:HD112.020.411:A:804:MET:O1:A:805:ASN:HB22.190.411:A:613:GLN:O1:A:613:GLN:HG22.210.411:A:625:LEU:HB31:A:659:LEU:HD112.020.411:A:548:GLY:O1:A:550:LYS:HE22.210.411:A:725:VAL:HB1:A:762:LEU:HD222.010.41		1:A:599:LEU:HD13	2.00	0.43
1:A:623:LEU:C1:A:623:LEU:CD12.880.421:A:673[B]:LEU:HB31:A:711:LEU:HD112.020.411:A:804:MET:O1:A:805:ASN:HB22.190.411:A:613:GLN:O1:A:613:GLN:HG22.210.411:A:625:LEU:HB31:A:659:LEU:HD112.020.411:A:548:GLY:O1:A:550:LYS:HE22.210.411:A:725:VAL:HB1:A:762:LEU:HD222.010.41	1:A:587:ALA:HB1	1:A:591:ALA:HB3	2.01	0.42
1:A:673[B]:LEU:HB31:A:711:LEU:HD112.020.411:A:804:MET:O1:A:805:ASN:HB22.190.411:A:613:GLN:O1:A:613:GLN:HG22.210.411:A:625:LEU:HB31:A:659:LEU:HD112.020.411:A:548:GLY:O1:A:550:LYS:HE22.210.411:A:725:VAL:HB1:A:762:LEU:HD222.010.41	1:A:537:GLN:HE21	1:A:589:ARG:HG3	1.84	0.42
1:A:804:MET:O1:A:805:ASN:HB22.190.411:A:613:GLN:O1:A:613:GLN:HG22.210.411:A:625:LEU:HB31:A:659:LEU:HD112.020.411:A:548:GLY:O1:A:550:LYS:HE22.210.411:A:725:VAL:HB1:A:762:LEU:HD222.010.41		1:A:623:LEU:CD1	2.88	0.42
1:A:804:MET:O1:A:805:ASN:HB22.190.411:A:613:GLN:O1:A:613:GLN:HG22.210.411:A:625:LEU:HB31:A:659:LEU:HD112.020.411:A:548:GLY:O1:A:550:LYS:HE22.210.411:A:725:VAL:HB1:A:762:LEU:HD222.010.41	1:A:673[B]:LEU:HB3	1:A:711:LEU:HD11		0.41
1:A:613:GLN:O1:A:613:GLN:HG22.210.411:A:625:LEU:HB31:A:659:LEU:HD112.020.411:A:548:GLY:O1:A:550:LYS:HE22.210.411:A:725:VAL:HB1:A:762:LEU:HD222.010.41				
1:A:548:GLY:O1:A:550:LYS:HE22.210.411:A:725:VAL:HB1:A:762:LEU:HD222.010.41	1:A:613:GLN:O	1:A:613:GLN:HG2	2.21	0.41
1:A:548:GLY:O1:A:550:LYS:HE22.210.411:A:725:VAL:HB1:A:762:LEU:HD222.010.41	1:A:625:LEU:HB3	1:A:659:LEU:HD11	2.02	0.41
1:A:725:VAL:HB 1:A:762:LEU:HD22 2.01 0.41	1:A:548:GLY:O	1:A:550:LYS:HE2		0.41
	1:A:725:VAL:HB	1:A:762:LEU:HD22	2.01	
	1:A:584[A]:LEU:HD23	1:A:599:LEU:CD2		0.40

Continued on next page...



$\alpha$ $\cdot$ 1	C		
Continued	trom	previous	<i>paae</i>
0010000000	J. 01.0	proceed as	P ~ 9 ~

Atom-1	Atom-2	Interatomic distance (Å)	Clash overlap (Å)
1:A:724:LEU:C	1:A:724:LEU:HD23	2.40	0.40

There are no symmetry-related clashes.

### 5.3 Torsion angles (i)

#### 5.3.1 Protein backbone (i)

In the following table, the Percentiles column shows the percent Ramachandran outliers of the chain as a percentile score with respect to all X-ray entries followed by that with respect to entries of similar resolution.

The Analysed column shows the number of residues for which the backbone conformation was analysed, and the total number of residues.

Mol	Chain	Analysed	Favoured	Allowed	Outliers	Percentiles	
1	А	316/327~(97%)	313 (99%)	3~(1%)	0	100 100	

There are no Ramachandran outliers to report.

#### 5.3.2 Protein sidechains (i)

In the following table, the Percentiles column shows the percent sidechain outliers of the chain as a percentile score with respect to all X-ray entries followed by that with respect to entries of similar resolution.

The Analysed column shows the number of residues for which the sidechain conformation was analysed, and the total number of residues.

Mol	Chain	Analysed	Rotameric	Outliers		
1	А	259/256~(101%)	259~(100%)	0	100 100	

There are no protein residues with a non-rotameric sidechain to report.

Sometimes sidechains can be flipped to improve hydrogen bonding and reduce clashes. All (7) such sidechains are listed below:

Mol	Chain	Res	Type
1	А	537	GLN
1	А	551	GLN
1	А	594	GLN

Continued on next page...



Continued from previous page...

Mol	Chain	Res	Type
1	А	610	GLN
1	А	629	ASN
1	А	701	GLN
1	А	743	GLN

#### 5.3.3 RNA (i)

There are no RNA molecules in this entry.

#### 5.4 Non-standard residues in protein, DNA, RNA chains (i)

There are no non-standard protein/DNA/RNA residues in this entry.

#### 5.5 Carbohydrates (i)

There are no monosaccharides in this entry.

#### 5.6 Ligand geometry (i)

Of 4 ligands modelled in this entry, 1 is monoatomic - leaving 3 for Mogul analysis.

In the following table, the Counts columns list the number of bonds (or angles) for which Mogul statistics could be retrieved, the number of bonds (or angles) that are observed in the model and the number of bonds (or angles) that are defined in the Chemical Component Dictionary. The Link column lists molecule types, if any, to which the group is linked. The Z score for a bond length (or angle) is the number of standard deviations the observed value is removed from the expected value. A bond length (or angle) with |Z| > 2 is considered an outlier worth inspection. RMSZ is the root-mean-square of all Z scores of the bond lengths (or angles).

Mol	Mol Type Chain Res		Link	Bond lengths			B	Bond ang	gles	
	туре	Unam	nes		Counts	RMSZ	# Z >2	Counts	RMSZ	# Z >2
3	ACT	А	903	-	$3,\!3,\!3$	0.78	0	$3,\!3,\!3$	1.30	0
4	GOL	А	904	-	$5,\!5,\!5$	0.35	0	$5,\!5,\!5$	0.34	0
3	ACT	А	902	2	3,3,3	0.76	0	3,3,3	1.46	0

In the following table, the Chirals column lists the number of chiral outliers, the number of chiral centers analysed, the number of these observed in the model and the number defined in the Chemical Component Dictionary. Similar counts are reported in the Torsion and Rings columns. '-' means no outliers of that kind were identified.



Mol	Type	Chain	Res	Link	Chirals	Torsions	Rings
4	GOL	А	904	-	-	0/4/4/4	-

There are no bond length outliers.

There are no bond angle outliers.

There are no chirality outliers.

There are no torsion outliers.

There are no ring outliers.

No monomer is involved in short contacts.

### 5.7 Other polymers (i)

There are no such residues in this entry.

### 5.8 Polymer linkage issues (i)

There are no chain breaks in this entry.



## 6 Fit of model and data (i)

## 6.1 Protein, DNA and RNA chains (i)

In the following table, the column labelled '#RSRZ> 2' contains the number (and percentage) of RSRZ outliers, followed by percent RSRZ outliers for the chain as percentile scores relative to all X-ray entries and entries of similar resolution. The OWAB column contains the minimum, median,  $95^{th}$  percentile and maximum values of the occupancy-weighted average B-factor per residue. The column labelled 'Q< 0.9' lists the number of (and percentage) of residues with an average occupancy less than 0.9.

Mol	Chain	Analysed	$\langle RSRZ \rangle$	#RSRZ>2		$\mathbf{OWAB}(\mathrm{\AA}^2)$	Q<0.9	
1	А	300/327~(91%)	-0.07	13~(4%)	35	34	8, 16, 46, 102	0

All (13) RSRZ outliers are listed below:

Mol	Chain	Res	Type	RSRZ	
1	А	765	ALA	8.8	
1	А	758	ARG	6.5	
1	А	819	ALA	4.4	
1	А	757	ARG	4.2	
1	А	590	THR	4.1	
1	А	589	ARG	3.4	
1	А	588	SER	2.9	
1	А	548	GLY	2.7	
1	А	766	LEU	2.6	
1	А	547	ALA	2.5	
1	А	755	TYR	2.4	
1	А	818	ASN	2.4	
1	А	587	ALA	2.3	

## 6.2 Non-standard residues in protein, DNA, RNA chains (i)

There are no non-standard protein/DNA/RNA residues in this entry.

## 6.3 Carbohydrates (i)

There are no monosaccharides in this entry.



## 6.4 Ligands (i)

In the following table, the Atoms column lists the number of modelled atoms in the group and the number defined in the chemical component dictionary. The B-factors column lists the minimum, median,  $95^{th}$  percentile and maximum values of B factors of atoms in the group. The column labelled 'Q< 0.9' lists the number of atoms with occupancy less than 0.9.

Mol	Type	Chain	Res	Atoms	RSCC	RSR	$\mathbf{B} ext{-factors}(\mathrm{\AA}^2)$	Q<0.9
4	GOL	А	904	6/6	0.64	0.51	48,53,55,60	0
3	ACT	А	903	4/4	0.80	0.28	29,29,31,31	0
3	ACT	А	902	4/4	0.94	0.08	18,21,23,27	0
2	CA	А	901	1/1	0.99	0.04	$17,\!17,\!17,\!17$	0

### 6.5 Other polymers (i)

There are no such residues in this entry.

