

# wwPDB X-ray Structure Validation Summary Report (i)

Sep 3, 2023 – 05:08 PM EDT

PDB ID : 3SOA

Title : Full-length human CaMKII Authors : Chao, L.H.; Kuriyan, J.

Deposited on : 2011-06-30

Resolution : 3.55 Å(reported)

This is a wwPDB X-ray Structure Validation Summary Report for a publicly released PDB entry.

We welcome your comments at validation@mail.wwpdb.org
A user guide is available at
https://www.wwpdb.org/validation/2017/XrayValidationReportHelp
with specific help available everywhere you see the (i) symbol.

The types of validation reports are described at http://www.wwpdb.org/validation/2017/FAQs#types.

The following versions of software and data (see references (1)) were used in the production of this report:

MolProbity: 4.02b-467

Mogul : 1.8.5 (274361), CSD as541be (2020)

Xtriage (Phenix) : 1.13

EDS : 2.35

buster-report : 1.1.7 (2018)

Percentile statistics : 20191225.v01 (using entries in the PDB archive December 25th 2019)

 $Refmac \quad : \quad 5.8.0158$ 

CCP4 : 7.0.044 (Gargrove)

Ideal geometry (proteins) : Engh & Huber (2001) Ideal geometry (DNA, RNA) : Parkinson et al. (1996)

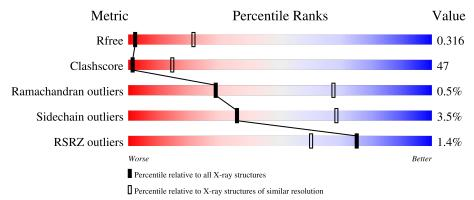
Validation Pipeline (wwPDB-VP) : 2.35

# 1 Overall quality at a glance (i)

The following experimental techniques were used to determine the structure: X-RAY DIFFRACTION

The reported resolution of this entry is 3.55 Å.

Percentile scores (ranging between 0-100) for global validation metrics of the entry are shown in the following graphic. The table shows the number of entries on which the scores are based.



Metric	Whole archive $(\# \mathrm{Entries})$	$\begin{array}{c} {\rm Similar\ resolution} \\ (\#{\rm Entries},{\rm resolution\ range}({\rm \AA})) \end{array}$
$R_{free}$	130704	1020 (3.62-3.50)
Clashscore	141614	1100 (3.62-3.50)
Ramachandran outliers	138981	1065 (3.62-3.50)
Sidechain outliers	138945	1066 (3.62-3.50)
RSRZ outliers	127900	1009 (3.64-3.48)

The table below summarises the geometric issues observed across the polymeric chains and their fit to the electron density. The red, orange, yellow and green segments of the lower bar indicate the fraction of residues that contain outliers for >=3, 2, 1 and 0 types of geometric quality criteria respectively. A grey segment represents the fraction of residues that are not modelled. The numeric value for each fraction is indicated below the corresponding segment, with a dot representing fractions <=5% The upper red bar (where present) indicates the fraction of residues that have poor fit to the electron density. The numeric value is given above the bar.

Mol	Chain	Length	Qua	lity of chain	
1	Λ.	4.4.4	.%		
	A	444	44%	50%	• •

The following table lists non-polymeric compounds, carbohydrate monomers and non-standard residues in protein, DNA, RNA chains that are outliers for geometric or electron-density-fit criteria:

Mol	Type	Chain	Res	Chirality	Geometry	Clashes	Electron density
2	DB8	A	445	-	-	-	X



# 2 Entry composition (i)

There are 2 unique types of molecules in this entry. The entry contains 3541 atoms, of which 0 are hydrogens and 0 are deuteriums.

In the tables below, the ZeroOcc column contains the number of atoms modelled with zero occupancy, the AltConf column contains the number of residues with at least one atom in alternate conformation and the Trace column contains the number of residues modelled with at most 2 atoms.

• Molecule 1 is a protein called Calcium/calmodulin-dependent protein kinase type II subunit alpha with a beta 7 linker.

Mol	Chain	Residues		$\mathbf{At}$	oms			ZeroOcc	AltConf	Trace
1	A	436	Total 3505	C 2233	N 621	O 634	S 17	0	0	0

There are 33 discrepancies between the modelled and reference sequences:

A         135         ASN         ASP         engineered mutation         UNP Q9UQM7           A         306         VAL         THR         engineered mutation         UNP Q9UQM7           A         ?         -         GLY         deletion         UNP Q9UQM7           A         ?         -         LYS         deletion         UNP Q9UQM7           A         ?         -         SER         deletion         UNP Q9UQM7           A         ?         -         GLY         deletion         UNP Q9UQM7           A         ?         -         GLY         deletion         UNP Q9UQM7           A         ?         -         ASN         deletion         UNP Q9UQM7           A         ?         -         LYS         deletion         UNP Q9UQM7           A         ?         -         LYS         deletion         UNP Q9UQM7           A         ?         -         ASP         deletion         UNP Q9UQM7           A         ?         -         ASP         deletion         UNP Q9UQM7           A         ?         -         VAL         deletion         UNP Q9UQM7           A         ?	Chain	Residue	Modelled	Actual	Comment	Reference
A         135         ASN         ASP         engineered mutation         UNP Q9UQM7           A         306         VAL         THR         engineered mutation         UNP Q9UQM7           A         ?         -         GLY         deletion         UNP Q9UQM7           A         ?         -         LYS         deletion         UNP Q9UQM7           A         ?         -         SER         deletion         UNP Q9UQM7           A         ?         -         GLY         deletion         UNP Q9UQM7           A         ?         -         GLY         deletion         UNP Q9UQM7           A         ?         -         ASN         deletion         UNP Q9UQM7           A         ?         -         LYS         deletion         UNP Q9UQM7           A         ?         -         LYS         deletion         UNP Q9UQM7           A         ?         -         ASP         deletion         UNP Q9UQM7           A         ?         -         ASP         deletion         UNP Q9UQM7           A         ?         -         VAL         deletion         UNP Q9UQM7           A         ?	A	42	MET	LYS	engineered mutation	UNP Q9UQM7
A         ?         -         GLY         deletion         UNP Q9UQM7           A         ?         -         GLY         deletion         UNP Q9UQM7           A         ?         -         LYS         deletion         UNP Q9UQM7           A         ?         -         GLY         deletion         UNP Q9UQM7           A         ?         -         GLY         deletion         UNP Q9UQM7           A         ?         -         ASN         deletion         UNP Q9UQM7           A         ?         -         LYS         deletion         UNP Q9UQM7           A         ?         -         LYS         deletion         UNP Q9UQM7           A         ?         -         SER         deletion         UNP Q9UQM7           A         ?         -         GLY         deletion         UNP Q9UQM7           A         ?         -         VAL         deletion         UNP Q9UQM7           A         ?         -         LYS         deletion         UNP Q9UQM7           A         ?         -         SER         deletion         UNP Q9UQM7           A         ?         -         SER	A	135	ASN	ASP		UNP Q9UQM7
A         ?         -         GLY         deletion         UNP Q9UQM7           A         ?         -         LYS         deletion         UNP Q9UQM7           A         ?         -         SER         deletion         UNP Q9UQM7           A         ?         -         GLY         deletion         UNP Q9UQM7           A         ?         -         ASN         deletion         UNP Q9UQM7           A         ?         -         LYS         deletion         UNP Q9UQM7           A         ?         -         LYS         deletion         UNP Q9UQM7           A         ?         -         SER         deletion         UNP Q9UQM7           A         ?         -         ASP         deletion         UNP Q9UQM7           A         ?         -         GLY         deletion         UNP Q9UQM7           A         ?         -         GLU         deletion         UNP Q9UQM7           A         ?         -         SER         deletion         UNP Q9UQM7           A         ?         -         SER         deletion         UNP Q9UQM7           A         ?         -         SER	A	306	VAL	THR	engineered mutation	UNP Q9UQM7
A         ?         -         LYS         deletion         UNP Q9UQM7           A         ?         -         SER         deletion         UNP Q9UQM7           A         ?         -         GLY         deletion         UNP Q9UQM7           A         ?         -         GLY         deletion         UNP Q9UQM7           A         ?         -         LYS         deletion         UNP Q9UQM7           A         ?         -         LYS         deletion         UNP Q9UQM7           A         ?         -         SER         deletion         UNP Q9UQM7           A         ?         -         GLY         deletion         UNP Q9UQM7           A         ?         -         GLY         deletion         UNP Q9UQM7           A         ?         -         LYS         deletion         UNP Q9UQM7           A         ?         -         SER	A	?	-	GLY	deletion	UNP Q9UQM7
A         ?         -         SER         deletion         UNP Q9UQM7           A         ?         -         GLY         deletion         UNP Q9UQM7           A         ?         -         GLY         deletion         UNP Q9UQM7           A         ?         -         LYS         deletion         UNP Q9UQM7           A         ?         -         LYS         deletion         UNP Q9UQM7           A         ?         -         SER         deletion         UNP Q9UQM7           A         ?         -         ASP         deletion         UNP Q9UQM7           A         ?         -         CLY         deletion         UNP Q9UQM7           A         ?         -         LYS         deletion         UNP Q9UQM7           A         ?         -         SER	A	?	-	GLY	deletion	UNP Q9UQM7
A         ?         -         GLY         deletion         UNP Q9UQM7           A         ?         -         GLY         deletion         UNP Q9UQM7           A         ?         -         ASN         deletion         UNP Q9UQM7           A         ?         -         LYS         deletion         UNP Q9UQM7           A         ?         -         SER         deletion         UNP Q9UQM7           A         ?         -         SER         deletion         UNP Q9UQM7           A         ?         -         GLY         deletion         UNP Q9UQM7           A         ?         -         VAL         deletion         UNP Q9UQM7           A         ?         -         GLU         deletion         UNP Q9UQM7           A         ?         -         SER	A	?	-	LYS	deletion	UNP Q9UQM7
A         ?         -         GLY         deletion         UNP Q9UQM7           A         ?         -         ASN         deletion         UNP Q9UQM7           A         ?         -         LYS         deletion         UNP Q9UQM7           A         ?         -         LYS         deletion         UNP Q9UQM7           A         ?         -         ASP         deletion         UNP Q9UQM7           A         ?         -         GLY         deletion         UNP Q9UQM7           A         ?         -         VAL         deletion         UNP Q9UQM7           A         ?         -         GLU         deletion         UNP Q9UQM7           A         ?         -         SER	A	?	-	SER	deletion	UNP Q9UQM7
A         ?         -         ASN         deletion         UNP Q9UQM7           A         ?         -         LYS         deletion         UNP Q9UQM7           A         ?         -         LYS         deletion         UNP Q9UQM7           A         ?         -         SER         deletion         UNP Q9UQM7           A         ?         -         GLY         deletion         UNP Q9UQM7           A         ?         -         VAL         deletion         UNP Q9UQM7           A         ?         -         LYS         deletion         UNP Q9UQM7           A         ?         -         GLU         deletion         UNP Q9UQM7           A         ?         -         SER	A	?	-	GLY	deletion	UNP Q9UQM7
A         ?         -         LYS         deletion         UNP Q9UQM7           A         ?         -         LYS         deletion         UNP Q9UQM7           A         ?         -         SER         deletion         UNP Q9UQM7           A         ?         -         ASP         deletion         UNP Q9UQM7           A         ?         -         GLY         deletion         UNP Q9UQM7           A         ?         -         LYS         deletion         UNP Q9UQM7           A         ?         -         GLU         deletion         UNP Q9UQM7           A         ?         -         SER         deletion         UNP Q9UQM7           A         ?         -         GLU         deletion         UNP Q9UQM7           A         ?         -         SER         deletion         UNP Q9UQM7           A         ?         -         SER         deletion         UNP Q9UQM7           A         ?         -         THR         deletion         UNP Q9UQM7           A         ?         -         THR         deletion         UNP Q9UQM7	A	?	-	GLY	deletion	UNP Q9UQM7
A         ?         -         LYS         deletion         UNP Q9UQM7           A         ?         -         SER         deletion         UNP Q9UQM7           A         ?         -         ASP         deletion         UNP Q9UQM7           A         ?         -         GLY         deletion         UNP Q9UQM7           A         ?         -         LYS         deletion         UNP Q9UQM7           A         ?         -         GLU         deletion         UNP Q9UQM7           A         ?         -         SER         deletion         UNP Q9UQM7           A         ?         -         GLU         deletion         UNP Q9UQM7           A         ?         -         SER         deletion         UNP Q9UQM7           A         ?         -         THR         deletion         UNP Q9UQM7           A         ?         -         THR         deletion         UNP Q9UQM7           A         ?         -         THR         deletion         UNP Q9UQM7	A	?	-	ASN	deletion	UNP Q9UQM7
A         ?         -         SER         deletion         UNP Q9UQM7           A         ?         -         ASP         deletion         UNP Q9UQM7           A         ?         -         GLY         deletion         UNP Q9UQM7           A         ?         -         LYS         deletion         UNP Q9UQM7           A         ?         -         GLU         deletion         UNP Q9UQM7           A         ?         -         SER         deletion         UNP Q9UQM7           A         ?         -         GLU         deletion         UNP Q9UQM7           A         ?         -         SER         deletion         UNP Q9UQM7           A         ?         -         THR         deletion         UNP Q9UQM7           A         ?         -         ASN         deletion         UNP Q9UQM7           A         ?         -         ASN         deletion         UNP Q9UQM7           A         ?         -         ASN         deletion         UNP Q9UQM7	A	?	-	LYS	deletion	UNP Q9UQM7
A         ?         -         ASP         deletion         UNP Q9UQM7           A         ?         -         GLY         deletion         UNP Q9UQM7           A         ?         -         VAL         deletion         UNP Q9UQM7           A         ?         -         GLU         deletion         UNP Q9UQM7           A         ?         -         SER         deletion         UNP Q9UQM7           A         ?         -         SER         deletion         UNP Q9UQM7           A         ?         -         GLU         deletion         UNP Q9UQM7           A         ?         -         SER         deletion         UNP Q9UQM7           A         ?         -         THR         deletion         UNP Q9UQM7           A         ?         -         ASN         deletion         UNP Q9UQM7           A         ?         -         ASN         deletion         UNP Q9UQM7           A         ?         -         THR         deletion         UNP Q9UQM7	A	?	-	LYS	deletion	UNP Q9UQM7
A         ?         -         GLY         deletion         UNP Q9UQM7           A         ?         -         VAL         deletion         UNP Q9UQM7           A         ?         -         LYS         deletion         UNP Q9UQM7           A         ?         -         GLU         deletion         UNP Q9UQM7           A         ?         -         SER         deletion         UNP Q9UQM7           A         ?         -         GLU         deletion         UNP Q9UQM7           A         ?         -         SER         deletion         UNP Q9UQM7           A         ?         -         THR         deletion         UNP Q9UQM7           A         ?         -         ASN         deletion         UNP Q9UQM7           A         ?         -         ASN         deletion         UNP Q9UQM7           A         ?         -         THR         deletion         UNP Q9UQM7	A	?	-	SER	deletion	UNP Q9UQM7
A         ?         -         VAL         deletion         UNP Q9UQM7           A         ?         -         LYS         deletion         UNP Q9UQM7           A         ?         -         GLU         deletion         UNP Q9UQM7           A         ?         -         SER         deletion         UNP Q9UQM7           A         ?         -         GLU         deletion         UNP Q9UQM7           A         ?         -         SER         deletion         UNP Q9UQM7           A         ?         -         THR         deletion         UNP Q9UQM7           A         ?         -         ASN         deletion         UNP Q9UQM7           A         ?         -         THR         deletion         UNP Q9UQM7	A	?	-	ASP	deletion	UNP Q9UQM7
A         ?         -         LYS         deletion         UNP Q9UQM7           A         ?         -         GLU         deletion         UNP Q9UQM7           A         ?         -         SER         deletion         UNP Q9UQM7           A         ?         -         GLU         deletion         UNP Q9UQM7           A         ?         -         SER         deletion         UNP Q9UQM7           A         ?         -         THR         deletion         UNP Q9UQM7           A         ?         -         ASN         deletion         UNP Q9UQM7           A         ?         -         THR         deletion         UNP Q9UQM7	A	?	-	GLY	deletion	UNP Q9UQM7
A         ?         -         GLU         deletion         UNP Q9UQM7           A         ?         -         SER         deletion         UNP Q9UQM7           A         ?         -         SER         deletion         UNP Q9UQM7           A         ?         -         SER         deletion         UNP Q9UQM7           A         ?         -         THR         deletion         UNP Q9UQM7           A         ?         -         ASN         deletion         UNP Q9UQM7           A         ?         -         THR         deletion         UNP Q9UQM7           A         ?         -         THR         deletion         UNP Q9UQM7	A	?	-	VAL	deletion	UNP Q9UQM7
A         ?         -         SER         deletion         UNP Q9UQM7           A         ?         -         SER         deletion         UNP Q9UQM7           A         ?         -         GLU         deletion         UNP Q9UQM7           A         ?         -         SER         deletion         UNP Q9UQM7           A         ?         -         THR         deletion         UNP Q9UQM7           A         ?         -         ASN         deletion         UNP Q9UQM7           A         ?         -         THR         deletion         UNP Q9UQM7	A	?	-	LYS	deletion	UNP Q9UQM7
A         ?         -         SER         deletion         UNP Q9UQM7           A         ?         -         GLU         deletion         UNP Q9UQM7           A         ?         -         SER         deletion         UNP Q9UQM7           A         ?         -         THR         deletion         UNP Q9UQM7           A         ?         -         ASN         deletion         UNP Q9UQM7           A         ?         -         THR         deletion         UNP Q9UQM7	A	?	-	GLU	deletion	UNP Q9UQM7
A         ?         -         GLU         deletion         UNP Q9UQM7           A         ?         -         SER         deletion         UNP Q9UQM7           A         ?         -         THR         deletion         UNP Q9UQM7           A         ?         -         ASN         deletion         UNP Q9UQM7           A         ?         -         THR         deletion         UNP Q9UQM7	A	?	-	SER	deletion	UNP Q9UQM7
A         ?         -         SER         deletion         UNP Q9UQM7           A         ?         -         THR         deletion         UNP Q9UQM7           A         ?         -         ASN         deletion         UNP Q9UQM7           A         ?         -         THR         deletion         UNP Q9UQM7	A	?	-	SER	deletion	UNP Q9UQM7
A         ?         -         THR         deletion         UNP Q9UQM7           A         ?         -         ASN         deletion         UNP Q9UQM7           A         ?         -         THR         deletion         UNP Q9UQM7	A	?	-	GLU	deletion	UNP Q9UQM7
A         ?         -         ASN         deletion         UNP Q9UQM7           A         ?         -         THR         deletion         UNP Q9UQM7	A	?	-	SER	deletion	UNP Q9UQM7
A ? - THR deletion UNP Q9UQM7	A	?	-	THR	deletion	UNP Q9UQM7
	A	?	-	ASN	deletion	UNP Q9UQM7
A ? - THR deletion UNP Q9UQM7	A		-	THR	deletion	UNP Q9UQM7
	A	?	-	THR	deletion	UNP Q9UQM7

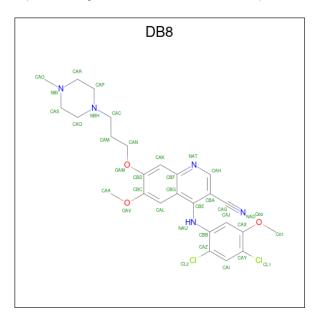
Continued on next page...



Continued from previous page...

Chain	Residue	Modelled	Actual	Comment	Reference
A	?	-	ILE	deletion	UNP Q9UQM7
A	?	-	GLU	deletion	UNP Q9UQM7
A	?	-	ASP	deletion	UNP Q9UQM7
A	?	-	GLU	deletion	UNP Q9UQM7
A	?	-	ASP	deletion	UNP Q9UQM7
A	?	-	THR	deletion	UNP Q9UQM7
A	?	-	LYS	deletion	UNP Q9UQM7

 $\bullet \ \, Molecule \ 2 \ is \ 4\text{-}[(2,4\text{-}dichloro\text{-}5\text{-}methoxyphenyl)amino}]\text{-}6\text{-}methoxy\text{-}7\text{-}[3\text{-}(4\text{-}methylpiperazin\text{-}1}\text{-}yl)propoxy]quinoline\text{-}3\text{-}carbonitrile} \ \, (three-letter \ code: \ DB8) \ \, (formula: \ \, C_{26}H_{29}Cl_2N_5O_3).$ 



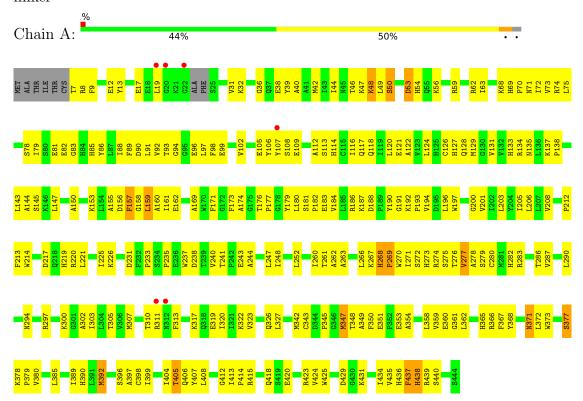
Mol	Chain	Residues	Atoms			ZeroOcc	AltConf		
2	Λ	1	Total	С	Cl	N	О	0	0
	Α	1	36	26	2	5	3	U	



# 3 Residue-property plots (i)

These plots are drawn for all protein, RNA, DNA and oligosaccharide chains in the entry. The first graphic for a chain summarises the proportions of the various outlier classes displayed in the second graphic. The second graphic shows the sequence view annotated by issues in geometry and electron density. Residues are color-coded according to the number of geometric quality criteria for which they contain at least one outlier: green = 0, yellow = 1, orange = 2 and red = 3 or more. A red dot above a residue indicates a poor fit to the electron density (RSRZ > 2). Stretches of 2 or more consecutive residues without any outlier are shown as a green connector. Residues present in the sample, but not in the model, are shown in grey.

 $\bullet$  Molecule 1: Calcium/calmodulin-dependent protein kinase type II subunit alpha with a beta 7 linker





# 4 Data and refinement statistics (i)

Property	Value	Source
Space group	P 6 2 2	Depositor
Cell constants	155.72Å 155.72Å 106.16Å	Donositor
a, b, c, $\alpha$ , $\beta$ , $\gamma$	$90.00^{\circ}$ $90.00^{\circ}$ $120.00^{\circ}$	Depositor
Resolution (Å)	45.95 - 3.55	Depositor
rtesolution (A)	45.95 - 3.55	EDS
% Data completeness	88.8 (45.95-3.55)	Depositor
(in resolution range)	88.7 (45.95-3.55)	EDS
$R_{merge}$	(Not available)	Depositor
$R_{sym}$	(Not available)	Depositor
$< I/\sigma(I) > 1$	1.94 (at 3.57Å)	Xtriage
Refinement program	PHENIX (phenix.refine: 1.7.1_743)	Depositor
D D.	0.273 , 0.327	Depositor
$R, R_{free}$	0.264 , $0.316$	DCC
$R_{free}$ test set	856 reflections (10.01%)	wwPDB-VP
Wilson B-factor (Å <sup>2</sup> )	102.0	Xtriage
Anisotropy	0.028	Xtriage
Bulk solvent $k_{sol}(e/Å^3)$ , $B_{sol}(Å^2)$	0.31 , 161.9	EDS
L-test for twinning <sup>2</sup>	$< L >=0.45, < L^2>=0.27$	Xtriage
Estimated twinning fraction	No twinning to report.	Xtriage
$F_o, F_c$ correlation	0.89	EDS
Total number of atoms	3541	wwPDB-VP
Average B, all atoms (Å <sup>2</sup> )	168.0	wwPDB-VP

Xtriage's analysis on translational NCS is as follows: The largest off-origin peak in the Patterson function is 3.06% of the height of the origin peak. No significant pseudotranslation is detected.

<sup>&</sup>lt;sup>2</sup>Theoretical values of <|L|>,  $<L^2>$  for acentric reflections are 0.5, 0.333 respectively for untwinned datasets, and 0.375, 0.2 for perfectly twinned datasets.



<sup>&</sup>lt;sup>1</sup>Intensities estimated from amplitudes.

# 5 Model quality (i)

## 5.1 Standard geometry (i)

Bond lengths and bond angles in the following residue types are not validated in this section: DB8

The Z score for a bond length (or angle) is the number of standard deviations the observed value is removed from the expected value. A bond length (or angle) with |Z| > 5 is considered an outlier worth inspection. RMSZ is the root-mean-square of all Z scores of the bond lengths (or angles).

Mal	Chain	Bond	lengths	Bo	nd angles
IVIOI	Chain	RMSZ	# Z  > 5	RMSZ	# Z  > 5
1	A	0.40	0/3590	0.66	2/4858 (0.0%)

Chiral center outliers are detected by calculating the chiral volume of a chiral center and verifying if the center is modelled as a planar moiety or with the opposite hand. A planarity outlier is detected by checking planarity of atoms in a peptide group, atoms in a maintain group or atoms of a sidechain that are expected to be planar.

Mol	Chain	#Chirality outliers	#Planarity outliers
1	A	0	3

There are no bond length outliers.

All (2) bond angle outliers are listed below:

Mol	Chain	Res	Type	Atoms	$\mathbf{Z}$	$Observed(^o)$	$\mathrm{Ideal}(^{o})$
1	A	277	VAL	N-CA-C	5.69	126.37	111.00
1	A	159	LEU	N-CA-C	-5.12	97.18	111.00

There are no chirality outliers.

All (3) planarity outliers are listed below:

Mol	Chain	Res	Type	Group
1	A	157	PHE	Peptide
1	A	158	GLY	Peptide
1	A	48	LYS	Peptide

### 5.2 Too-close contacts (i)

In the following table, the Non-H and H(model) columns list the number of non-hydrogen atoms and hydrogen atoms in the chain respectively. The H(added) column lists the number of hydrogen



atoms added and optimized by MolProbity. The Clashes column lists the number of clashes within the asymmetric unit, whereas Symm-Clashes lists symmetry-related clashes.

Mol	Chain	Non-H	H(model)	H(added)	Clashes	Symm-Clashes
1	A	3505	0	3477	330	0
2	A	36	0	29	14	0
All	All	3541	0	3506	334	0

The all-atom clashscore is defined as the number of clashes found per 1000 atoms (including hydrogen atoms). The all-atom clashscore for this structure is 47.

The worst 5 of 334 close contacts within the same asymmetric unit are listed below, sorted by their clash magnitude.

Atom-1	Atom-2	$\begin{array}{c} {\rm Interatomic} \\ {\rm distance} \ ({\rm \AA}) \end{array}$	Clash overlap (Å)
1:A:368:TYR:CD2	1:A:373:TRP:HZ3	1.64	1.14
1:A:367:PHE:O	1:A:372:LEU:HD23	1.53	1.08
1:A:107:TYR:OH	1:A:206:LEU:O	1.69	1.08
1:A:49:LEU:HD23	1:A:379:PRO:HG2	1.24	1.07
1:A:274:ARG:HB3	1:A:278:ALA:HB2	1.30	1.07

There are no symmetry-related clashes.

### 5.3 Torsion angles (i)

#### 5.3.1 Protein backbone (i)

In the following table, the Percentiles column shows the percent Ramachandran outliers of the chain as a percentile score with respect to all X-ray entries followed by that with respect to entries of similar resolution.

The Analysed column shows the number of residues for which the backbone conformation was analysed, and the total number of residues.

Mol	Chain	Analysed	Favoured	Allowed	Outliers	Percentiles
1	A	432/444 (97%)	402 (93%)	28 (6%)	2 (0%)	29 67

All (2) Ramachandran outliers are listed below:

Mol	Chain	Res	Type
1	A	50	SER
1	A	269	PRO



#### 5.3.2 Protein sidechains (i)

In the following table, the Percentiles column shows the percent sidechain outliers of the chain as a percentile score with respect to all X-ray entries followed by that with respect to entries of similar resolution.

The Analysed column shows the number of residues for which the sidechain conformation was analysed, and the total number of residues.

Mol	Chain	Analysed	Rotameric	Outliers	Percentiles
1	A	374/380 (98%)	361 (96%)	13 (4%)	36 68

5 of 13 residues with a non-rotameric sidechain are listed below:

Mol	Chain	Res	Type
1	A	371	ASN
1	A	377	SER
1	A	438	HIS
1	A	405	THR
1	A	437	PHE

Sometimes sidechains can be flipped to improve hydrogen bonding and reduce clashes. All (2) such sidechains are listed below:

Mol	Chain	Res	Type
1	A	294	ASN
1	A	371	ASN

#### 5.3.3 RNA (i)

There are no RNA molecules in this entry.

## 5.4 Non-standard residues in protein, DNA, RNA chains (i)

There are no non-standard protein/DNA/RNA residues in this entry.

## 5.5 Carbohydrates (i)

There are no monosaccharides in this entry.



## 5.6 Ligand geometry (i)

1 ligand is modelled in this entry.

In the following table, the Counts columns list the number of bonds (or angles) for which Mogul statistics could be retrieved, the number of bonds (or angles) that are observed in the model and the number of bonds (or angles) that are defined in the Chemical Component Dictionary. The Link column lists molecule types, if any, to which the group is linked. The Z score for a bond length (or angle) is the number of standard deviations the observed value is removed from the expected value. A bond length (or angle) with |Z| > 2 is considered an outlier worth inspection. RMSZ is the root-mean-square of all Z scores of the bond lengths (or angles).

Mol	Type	Chain	Chain	Res Link		Pos	Link	Bond lengths			Bond angles		
IVIOI	туре	Chain	rtes	Lilik	Counts	RMSZ	# Z  > 2	Counts	RMSZ	# Z  > 2			
2	DB8	A	445	-	38,39,39	2.69	14 (36%)	51,54,54	2.46	19 (37%)			

In the following table, the Chirals column lists the number of chiral outliers, the number of chiral centers analysed, the number of these observed in the model and the number defined in the Chemical Component Dictionary. Similar counts are reported in the Torsion and Rings columns. '-' means no outliers of that kind were identified.

Mol	Type	Chain	Res	Link	Chirals	Torsions	Rings
2	DB8	A	445	-	-	12/17/27/27	0/4/4/4

The worst 5 of 14 bond length outliers are listed below:

Mol	Chain	Res	Type	Atoms	$\mathbf{Z}$	$\operatorname{Observed}(\text{\AA})$	$\operatorname{Ideal}( ext{\AA})$
2	A	445	DB8	CBA-CAG	8.29	1.56	1.44
2	A	445	DB8	OAW-CBD	6.11	1.49	1.37
2	A	445	DB8	CAJ-CAX	5.37	1.48	1.38
2	A	445	DB8	CAH-NAT	4.89	1.39	1.31
2	A	445	DB8	CBE-NAU	4.01	1.51	1.38

The worst 5 of 19 bond angle outliers are listed below:

Mol	Chain	Res	Type	Atoms	$\mathbf{Z}$	$\mathbf{Observed}(^o)$	$\mathbf{Ideal}(^{o})$
2	A	445	DB8	OAV-CBC-CAL	-7.98	114.92	125.24
2	A	445	DB8	OAV-CBC-CBD	6.49	124.46	115.41
2	A	445	DB8	C01-O02-CAX	4.93	124.96	117.53
2	A	445	DB8	CBG-CBF-NAT	-4.73	117.80	122.83
2	A	445	DB8	CAL-CBG-CBF	-3.95	114.08	118.94

There are no chirality outliers.

5 of 12 torsion outliers are listed below:



Mol	Chain	Res	Type	Atoms
2	A	445	DB8	NBH-CAC-CAM-CAN
2	A	445	DB8	CAL-CBC-OAV-CAA
2	A	445	DB8	CBD-CBC-OAV-CAA
2	A	445	DB8	CAY-CAX-O02-C01
2	A	445	DB8	CAJ-CAX-O02-C01

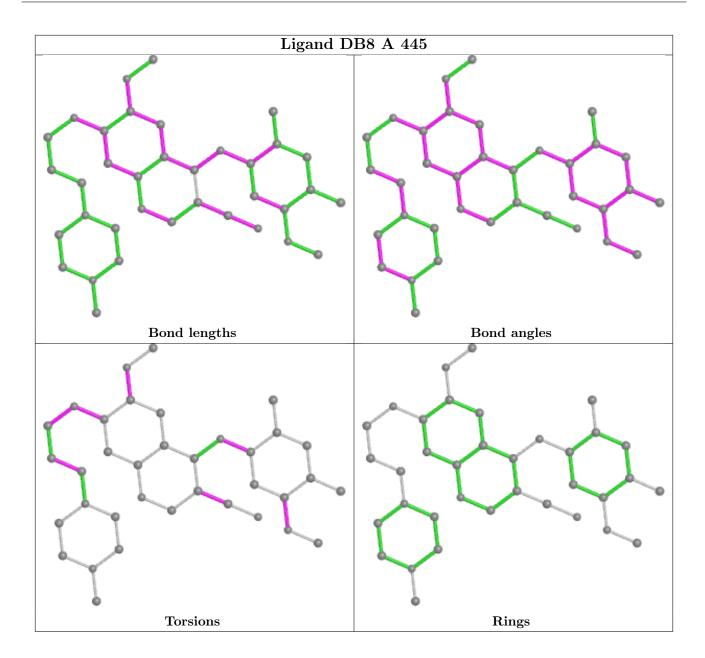
There are no ring outliers.

1 monomer is involved in 14 short contacts:

Mol	Chain	Res	Type	Clashes	Symm-Clashes
2	A	445	DB8	14	0

The following is a two-dimensional graphical depiction of Mogul quality analysis of bond lengths, bond angles, torsion angles, and ring geometry for all instances of the Ligand of Interest. In addition, ligands with molecular weight > 250 and outliers as shown on the validation Tables will also be included. For torsion angles, if less then 5% of the Mogul distribution of torsion angles is within 10 degrees of the torsion angle in question, then that torsion angle is considered an outlier. Any bond that is central to one or more torsion angles identified as an outlier by Mogul will be highlighted in the graph. For rings, the root-mean-square deviation (RMSD) between the ring in question and similar rings identified by Mogul is calculated over all ring torsion angles. If the average RMSD is greater than 60 degrees and the minimal RMSD between the ring in question and any Mogul-identified rings is also greater than 60 degrees, then that ring is considered an outlier. The outliers are highlighted in purple. The color gray indicates Mogul did not find sufficient equivalents in the CSD to analyse the geometry.





## 5.7 Other polymers (i)

There are no such residues in this entry.

# 5.8 Polymer linkage issues (i)

There are no chain breaks in this entry.



## 6 Fit of model and data (i)

### 6.1 Protein, DNA and RNA chains (i)

In the following table, the column labelled '#RSRZ>2' contains the number (and percentage) of RSRZ outliers, followed by percent RSRZ outliers for the chain as percentile scores relative to all X-ray entries and entries of similar resolution. The OWAB column contains the minimum, median,  $95^{th}$  percentile and maximum values of the occupancy-weighted average B-factor per residue. The column labelled 'Q< 0.9' lists the number of (and percentage) of residues with an average occupancy less than 0.9.

Mol	Chain	Analysed	<RSRZ $>$	$\#\mathrm{RSRZ}{>}2$		2	$OWAB(Å^2)$	Q<0.9
1	A	436/444 (98%)	-0.17	6 (1%)	75	60	52, 163, 279, 492	0

The worst 5 of 6 RSRZ outliers are listed below:

Mol	Chain	Res	Type	RSRZ
1	A	22	GLY	3.9
1	A	19	LEU	3.7
1	A	312	ASN	2.9
1	A	20	GLY	2.7
1	A	311	ARG	2.1

### 6.2 Non-standard residues in protein, DNA, RNA chains (i)

There are no non-standard protein/DNA/RNA residues in this entry.

### 6.3 Carbohydrates (i)

There are no monosaccharides in this entry.

### 6.4 Ligands (i)

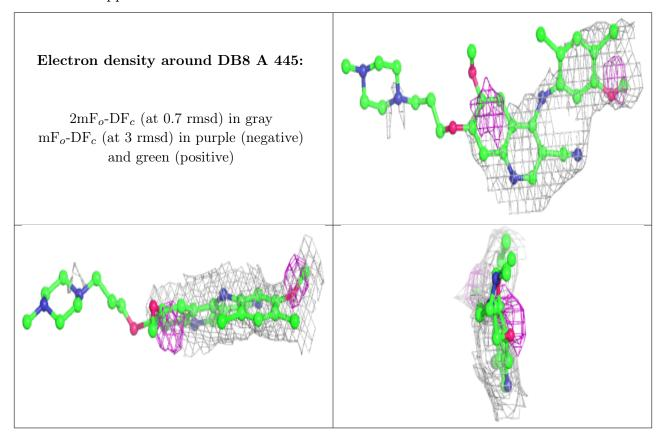
In the following table, the Atoms column lists the number of modelled atoms in the group and the number defined in the chemical component dictionary. The B-factors column lists the minimum, median,  $95^{th}$  percentile and maximum values of B factors of atoms in the group. The column labelled 'Q< 0.9' lists the number of atoms with occupancy less than 0.9.

Mol	Type	Chain	Res	Atoms	RSCC	RSR	$\mathbf{B} ext{-}\mathbf{factors}(\mathbf{\mathring{A}}^2)$	Q < 0.9
2	DB8	A	445	36/36	0.69	0.46	7,173,181,297	0

The following is a graphical depiction of the model fit to experimental electron density of all



instances of the Ligand of Interest. In addition, ligands with molecular weight > 250 and outliers as shown on the geometry validation Tables will also be included. Each fit is shown from different orientation to approximate a three-dimensional view.



## 6.5 Other polymers (i)

There are no such residues in this entry.

